ADESSO Waterproof Numeric Keypad





LIMITED WARRANTY

ADESSO provides one year limited warranty for the quality of all its products in materials and workmanship.

During this period, ADESSO will repair or replace all merchandise, which proved to be defective. However, ADESSO will not warranty any product which has been subjected to improper freight Handling, shipping abuse, neglect or unauthorized repair or installation. The warranty also will not cover products installed with Non-ADESSO components and product with broken sealed and assembly trace. After replacement of RMA, ADESSO reserves the right to request the total cost of the replacement products with broken seals or assembly trace.

If you discover a defect, Adesso will, at its option, repair or replace the product at no charge to you, provided you return it during the warranty period with transportation charges pre-paid to Adesso. You must contact Adesso at support@adesso.com for a Return Merchandise Authorization number (RMA) prior to returning any product. For each product returned for warranty service, please include your name, shipping address (no P.O. Box), telephone number, copy of the bill of sale as proof of purchase and have the package clearly marked with your RMA number.

SUPPORT

We have listed most of our FAQ's (Frequently Asked Questions) at: http://www.adesso.com/fags.asp. Please visit our FAQ Service & Support pages before you contact our E-mail or Telephone Support.

Email Support: If our FAQ's do not help you resolve your issues, please email support@adesso.com

Telephone Support: Toll Free: (800) 795-6788 9:00AM to 5:00PM PST Monday - Friday

INTRODUCTION

The 18 Key Waterproof Keypad offers desktop and notebook users the instant benefit of a full-sized external numeric keypad in a compact design. With its waterproof silicone material, you don't have to worry about damaging the keys. You can spill a beverage on it and simply wipe or clean it off. It's as good as new!


FEATURES

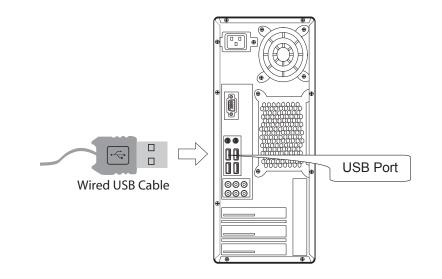
- Silicone material waterproof keypad
- Calculator mode key
- Approvals: FCC, CE and ROHS

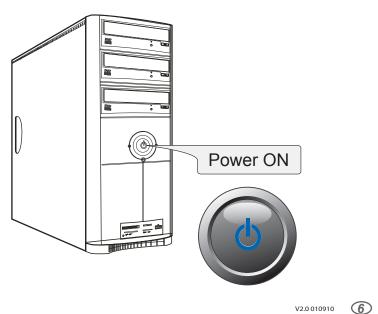
REQUIREMENTS

- Available USB port

- INSTALLATION
- 1. Make sure that your computer is turned OFF before installing this keypad.
- 2. Plug in the USB cable to the USB port.







5

2

• Uses an A13 battery (LR41) or power from your PC

Membrane switch with tactile feedback

· Hardware: IBM, Pentium II class compatible or higher • Operating system: Windows 7, Vista, XP and below

3. Turn On your computer and your operating system will detect the device automatically. This device is plug and play, no driver required.

3

AKP-218 V2.0 010910

Free Manuals Download Website <u>http://myh66.com</u> <u>http://usermanuals.us</u> <u>http://www.somanuals.com</u> <u>http://www.4manuals.cc</u> <u>http://www.4manuals.cc</u> <u>http://www.4manuals.cc</u> <u>http://www.4manuals.com</u> <u>http://www.404manual.com</u> <u>http://www.luxmanual.com</u> <u>http://aubethermostatmanual.com</u> Golf course search by state

http://golfingnear.com Email search by domain

http://emailbydomain.com Auto manuals search

http://auto.somanuals.com TV manuals search

http://tv.somanuals.com