

Parts Manual

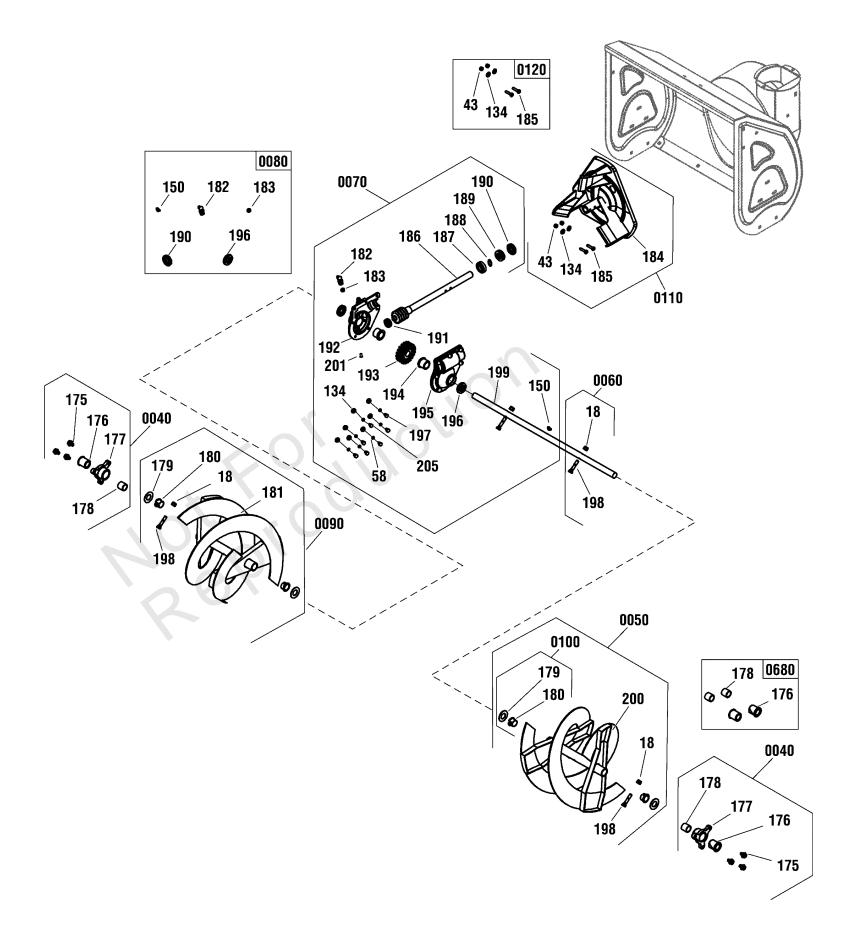
Mfg. No: 1696619-02 1227MD, B&S 11.5 Gross TP 27" Dual

Model Components

Page

Auger Drive Group.	4
Auger Housing Group.	10
Decals Group	12
Discharge Chute Group.	14
Engine & Frame Group	20
Handles & Controls Group	26
Transaxle Drive Group	34
Wheels & Tires Group	40
Torque Specification Chart.	42

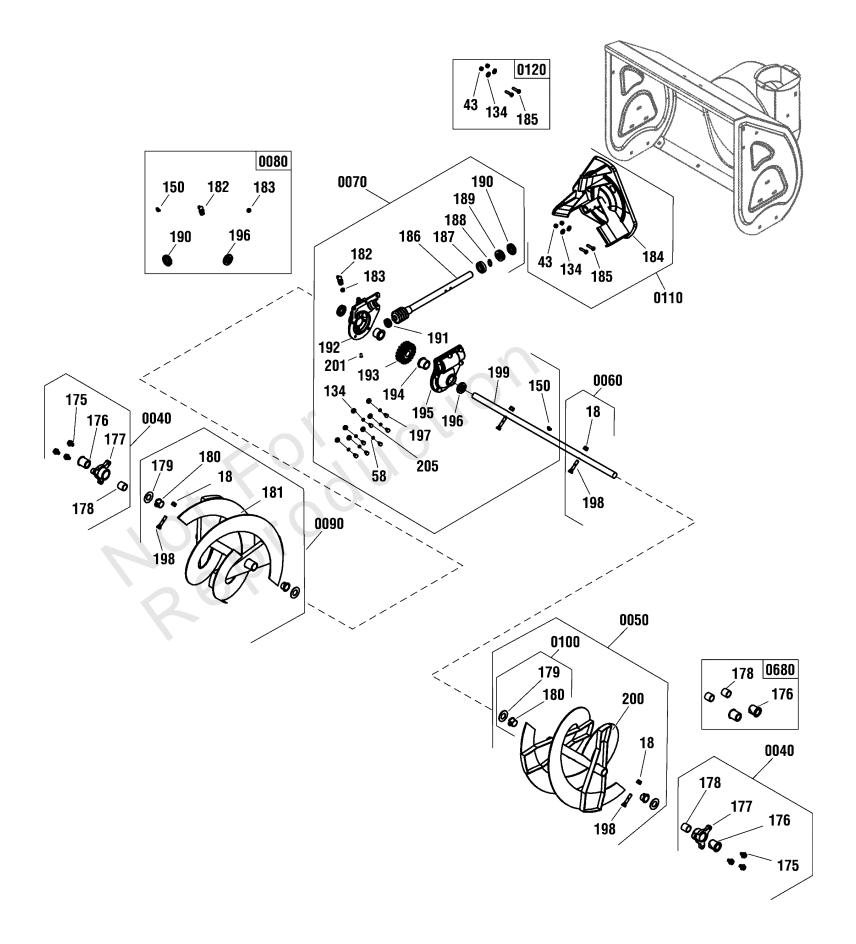
Not Foduction Reproduction



Auger Drive Group

REF NO	PART NO	QTY	DESCRIPTION
0040	707553	2	KIT, Mounting Plate, Auger Housing -(Incl. Ref. Nos. 175, 176, 177 & 178)
175		3	*SCREW, Hex Head -(Included with Ref. No. 0040)
176		1	*BEARING, Nylon -(Included with Ref. No. 0040)
177		1	*BASE, Auger -(Included with Ref. No. 0040)
178		1	*PAD, Auger -(Included with Ref. No. 0040)
0050	707556	1	KIT, Auger Assembly, Left -(Incl. Ref. Nos. 18, 179, 180, 198 & 200)
18		2	*NUT, Hex Head Lock, Non-metal -(Included with Ref. No. 0050)
179		2	*WASHER, Flat -(Included with Ref. No. 0050)
180		2	*SLEEVE, Output Shaft 24-2 -(Included with Ref. No. 0050)
198		2	*BOLT, Auger Shear -(Included with Ref. No. 0050)
200	202555	1	*AUGER, Left -(Included with Ref. No. 0050)
0060	707555	1	Kit, Shear Pin, Auger -(Incl. Ref. Nos. 18 & 198)
18	1	2	*NUT, Hex Head Lock, Non-metal -(Included with Ref. No. 0060)
198 0070	707559	1	*BOLT, Auger Shear -(Included with Ref. No. 0060) KIT, Gear Box, Auger
0070	101039	0	-(Incl. Ref. Nos. 18, 75, 58, 134, 150, 182, 183, 186, 187, 188, 189, 190, 191, 192, 193, 194, 195, 196, 197, 199, 201 & 205)
18	00	2	*NUT, Hex Head Lock, Non-metal -(Included with Ref. No. 0070)
58	r	7	*WASHER, Spring -(Included with Ref. No. 0070)
134		7	*WASHER, Flat -(Included with Ref. No. 0070)
150		2	*KEY, Woodruff -(Included with Ref. No. 0070)
182		1	*NIPPLE, Oil -(Included with Ref. No. 0070)
183		1	*GASKET, Corrugated -(Included with Ref. No. 0070)
186		1	*SHAFT, Worm -(Included with Ref. No. 0070)
187		1	*BEARING,Deep Groove Ball -(Included with Ref. No. 0070)
188		1	*SPACER -(Included with Ref. No. 0070)
189		1	*BEARING, Single Thrust Ball -(Included with Ref. No. 0070)
190		1	*SEAL, Oil -(Included with Ref. No. 0070)
191		1	*BEARING, Deep Groove Ball -(Included with Ref. No. 0070)
192		1	*BOX, Gear, Right -(Included with Ref. No. 0070)


Footnotes:



Auger Drive Group

REF NO	PART NO	QTY	DESCRIPTION
193		1	*GEAR, Worm -(Included with Ref. No. 0070)
194		2	*SLEEVE, Output Shaft -(Included with Ref. No. 0070)
195		1	*BOX, Gear, Left -(Included with Ref. No. 0070)
196		2	*SEAL, Oil -(Included with Ref. No. 0070)
197		6	*SCREW, Hex Head -(Included with Ref. No. 0070)
199		1	*SHAFT, Auger -(Included with Ref. No. 0070)
201		1	*BOLT, Phillips Head -(Included with Ref. No. 0070)
205		1	*SCREW, Hex Head -(Included with Ref. No. 0070)
0080	707558	1	KIT, Seal, Gear Box -(Incl. Ref. Nos. 150, 182, 183, 190 & 196)
182		1	*NIPPLE, Oil -(Included with Ref. No. 0080)
183		1	*GASKET, Corrugated -(Included with Ref. No. 0080)
196		2	*SEAL, Oil -(Included with Ref. No. 0080)
150	•	20	*KEY, Woodruff -(Included with Ref. No. 0080)
190	×	1	*SEAL, Oil -(Included with Ref. No. 0080)
0090	707557	1	KIT, Auger Assembly, Right -(Incl. Ref. Nos. 18, 179, 180, 181 & 198)
18	200	2	*NUT, Hex Head Lock, Non-metal -(Included with Ref. No. 0090)
179	R	2	*WASHER, Flat -(Included with Ref. No. 0090)
180	~	2	*SLEEVE, Output Shaft 24-2 -(Included with Ref. No. 0090)
181		1	*AUGER, Right -(Included with Ref. No. 0090)
198		2	*BOLT, Auger Shear -(Included with Ref. No. 0090)
0100	707554	1	KIT, Auger Shaft Hardware -(Incl. Ref. Nos. 179 & 180)
179		2	*WASHER, Flat -(Included with Ref. No. 0100)
180		2	*SLEEVE, Output Shaft 24-2 -(Included with Ref. No. 0100)
0110	707560	1	KIT, Impeller Assembly -(Incl. Ref. Nos. 43, 134, 184, & 185)
43		2	*NUT, Hex Head Lock, Non-metal -(Included with Ref. No. 0110)
134		2	*WASHER, Flat -(Included with Ref. No. 0110)
184		1	*BLADE, Impeller -(Included with Ref. No. 0110)
185		2	*SCREW, Fixed, Impeller -(Included with Ref. No. 0110)

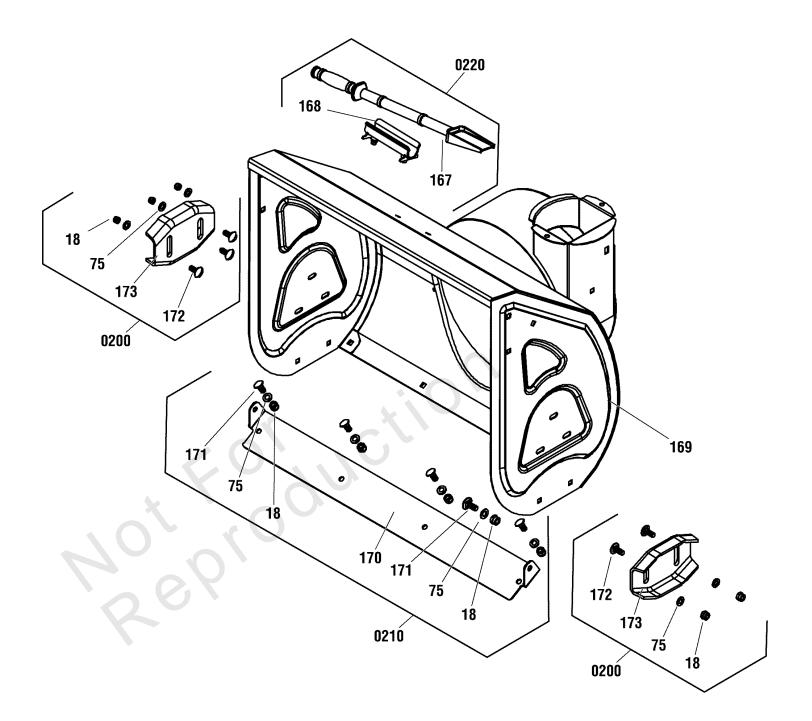
Footnotes:



Auger Drive Group

		ΟΤΥ	DESCRIPTION
REF NO	PART NO	QTY	DESCRIPTION
0120	707561	1	KIT,Shear Pin, Impeller -(Incl. Ref. Nos. 18, 134 & 185)
43		2	*NUT, Hex Head Lock, Non-metal -(Included with Ref. No. 0120)
134		2	*WASHER, Flat -(Included with Ref. No. 0120)
185		2	*SCREW, Fixed,Impeller -(Included with Ref. No. 0120)
0680	707552	1	KIT, Bearing, Mounting Plate -(Incl. Ref. Nos. 176 & 178)
176		2	*BEARING, Nylong -(Included with Ref. No. 0680)
178		2	*PAD, Auger -(Included with Ref. No. 0680)

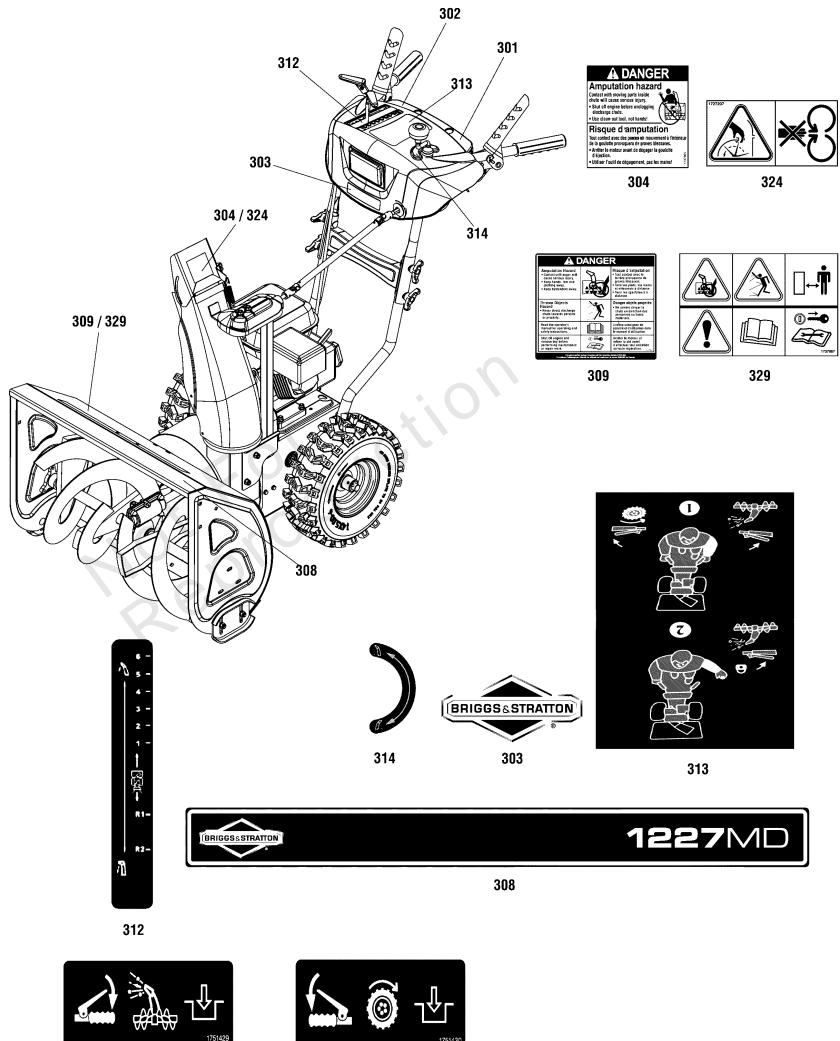
NotFoduction



Auger Housing Group

REF NO	PART NO	QTY	DESCRIPTION
169			*HOUSING, Auger, 27"
0200	707550	1	KIT, Skid Shoe -(Incl. Ref. Nos. 18, 75, 172 & 173)
18		4	*NUT, Hex Head Lock, Non-metal -(Included with Ref. No. 0200)
75		4	*WASHER, Flat -(Included with Ref. No. 0200)
172		4	*BOLT, Square Neck, Cup Head -(Included with Ref. No. 0200)
173		2	*SHOE, Skid -(Included with Ref. No. 0200)
0210	707551	1	KIT-Scraper Bar -(Incl. Ref. Nos. 18, 75, 170 & 171)
18		6	*NUT, Hex Head Lock, Non-metal -(Included with Ref. No. 0210)
75		6	*WASHER, Flat -(Included with Ref. No. 0210)
170		1	*BAR, Scrapper, 27" Housing -(Included with Ref. No. 0210)
171		6	*BOLT, Square Neck, Cup Head -(Included with Ref. No. 0210)
0220	707549	1	KIT, Cleanout Brush Stick -(Incl. Ref. Nos. 167 & 168)
167			*STICK, Cleanout -(Included with Ref. No. 0220)
168			*BASE, Cleanout Stick -(Included with Ref. No. 0220)
	Re	61	2~

Note: Unless noted otherwise, use the standard torque specifications

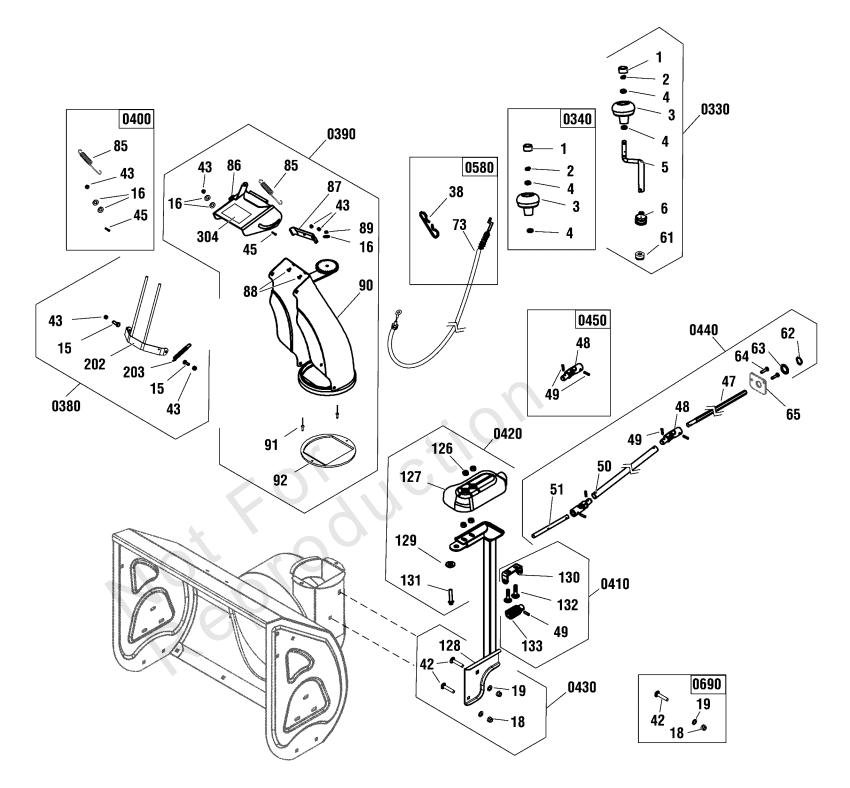


301

302

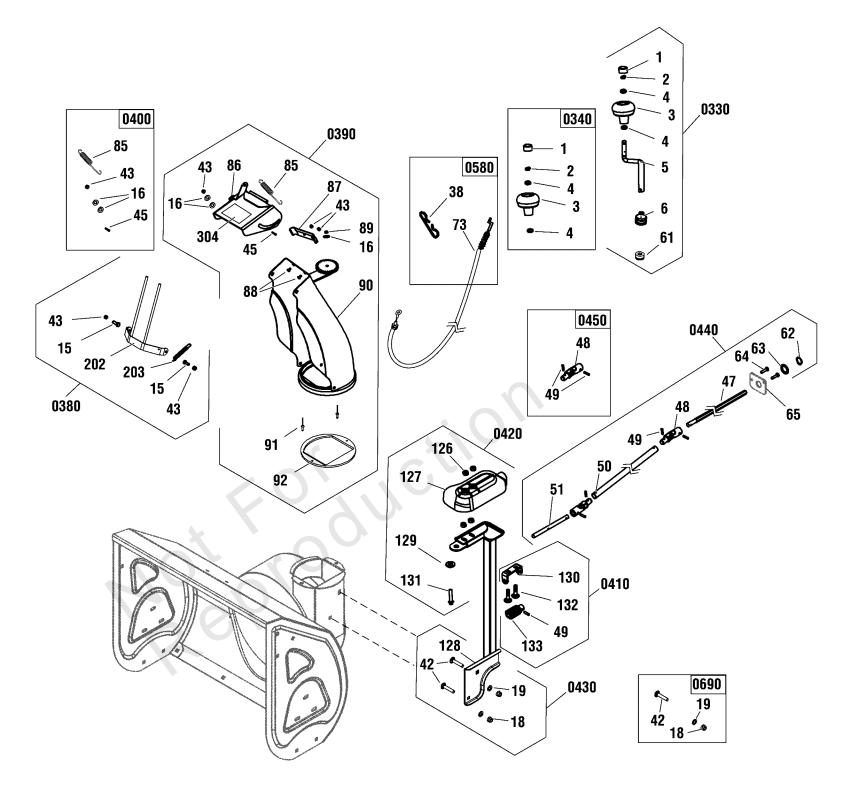
Decals Group

REF NO	PART NO	QTY	DESCRIPTION
1	770143	1	KIT-DECAL, Briggs 1227MD -(Incl. Ref. No. 301, 302, 303, 304, 308, 309, 312, 313 & 314)
2	770146	1	KIT-DECAL, Briggs 1227MD, Export -(Incl. Ref. No. 301, 302, 303, 308, 312, 313 & 314, 324 & 329)
301	1751429YP	1	DECAL, Auger Control -(Included with Ref. No. 1 & 2) (Included with Dash Kit)
302	1751430YP	1	DECAL, Traction Control -(Included with Ref. No. 1 & 2) (Included with Dash Kit)
303		1	*DECAL, Control Panel, Briggs & Stratton -(Included with Ref. No. 1 & 2)
304	1737865YP	1	DECAL, Danger Chute -(Included with Ref. No. 1)
308		1	*DECAL, Auger Housing, 1227MD -(Included with Ref. No. 1 & 2)
309	1737866YP	1	DECAL, Danger Foot -(Included with Ref. No. 1)
312		1	*DECAL, 1-6 Transmission Speed Control -(Included with Ref. No. 1 & 2) (Included with Dash Kit)
313		1	*DECAL, Free Hand Operation -(Included with Ref. No. 1 & 2) (Included with Dash Kit)
314		1	*DECAL, Chute Rotation -(Included with Ref. No. 1 & 2) (Included with Dash Kit)
324	1727207SM	1	DECAL, Chute Warning, Export -(Included with Ref. No. 2)
329	1737867YP		DECAL, Danger Auger Icons, Export -(Included with Ref. No. 2)
	Not	, S	20




REF NO	PART NO	QTY	DESCRIPTION
0330	707503	1	KIT, Chute Rotation -(Incl. Ref. Nos. 1, 2, 3, 4, 5, 6 & 61)
1		1	*COVER, Lever Knob, Chute Rotater -(Included with Ref. No. 0330)
2		1	*C-Clip, Shaft -(Included with Ref. No. 0330)
3		1	*KNOB, Lever, Chute Rotater -(Included with Ref. No. 0330)
4		2	*WASHER, Flat -(Included with Ref. No. 0330)
5		1	*LEVER, Chute Rotater -(Included with Ref. No. 0330)
6		1	*SLEEVE, Rubber -(Included with Ref. No. 0330)
61		1	*SLEEVE, Damping, Chute Rotater Lever -(Included with Ref. No. 0330)
0340	707502	1	KIT, Chute Knob -(Incl. Ref. Nos. 1, 2, 3 & 4)
1		1	*COVER, Lever Knob, Chute Rotater -(Included with Ref. No. 0340)
2		1	*C-CLIP, Shaft -(Included with Ref. No. 0340)
3		1	*KNOB, Lever, Chute Rotater -(Included with Ref. No. 0340)
4	•	20	*WASHER, Flat -(Included with Ref. No. 0340)
0380	707570	1	KIT, Chute Guard -(Incl. Ref. Nos. 15, 43, 202 & 203)(CE/Export Only)
15	10	2	*SCREW, Hex-Head -(Included with Ref. No. 0380)(CE/Export Only)
43	7	2	*Lock Nut, Hex Head, non-metal -(Included with Ref. No. 0380)(CE/Export Only)
202	R	1	*Chute Guard -(Included with Ref. No. 0380)(CE/Export Only)
203		1	*Spring -(Included with Ref. No. 0380)(CE/Export ONly)
0390	707747	1	KIT, Chute Assembly -(Domestic Only) (Incl. Ref. Nos. 4, 16, 43, 45, 85, 86, 87, 88, 89, 90, 91 & 92)
0390	707748	1	KIT, Chute Assembly -(CE/Export Only) (Incl. Ref. Nos. 4, 16, 43, 45, 85, 86, 87, 88, 89, 90, 91 & 92)
16		2	*WASHER, Flat -(Included with Ref. No. 0390)
43		2	*NUT, Hex Head Lock, Non-metal -(Included with Ref. No. 0390)
45		1	*SCREW, Non-standard -(Included with Ref. No. 0390)
85		1	*SPRING, Tensioned, Chute Deflector -(Included with Ref. No. 0390)
86		1	*DEFLECTOR, Chute -(Included with Ref. No. 0390)
87		1	*PAD, Chute Rubber -(Included with Ref. No. 0390)
88		2	*SCREW, Hex Head -(Included with Ref. No. 0390)
89		1	*NUT, Hex Head Lock, Non-metal -(Included with Ref. No. 0390)

Footnotes:



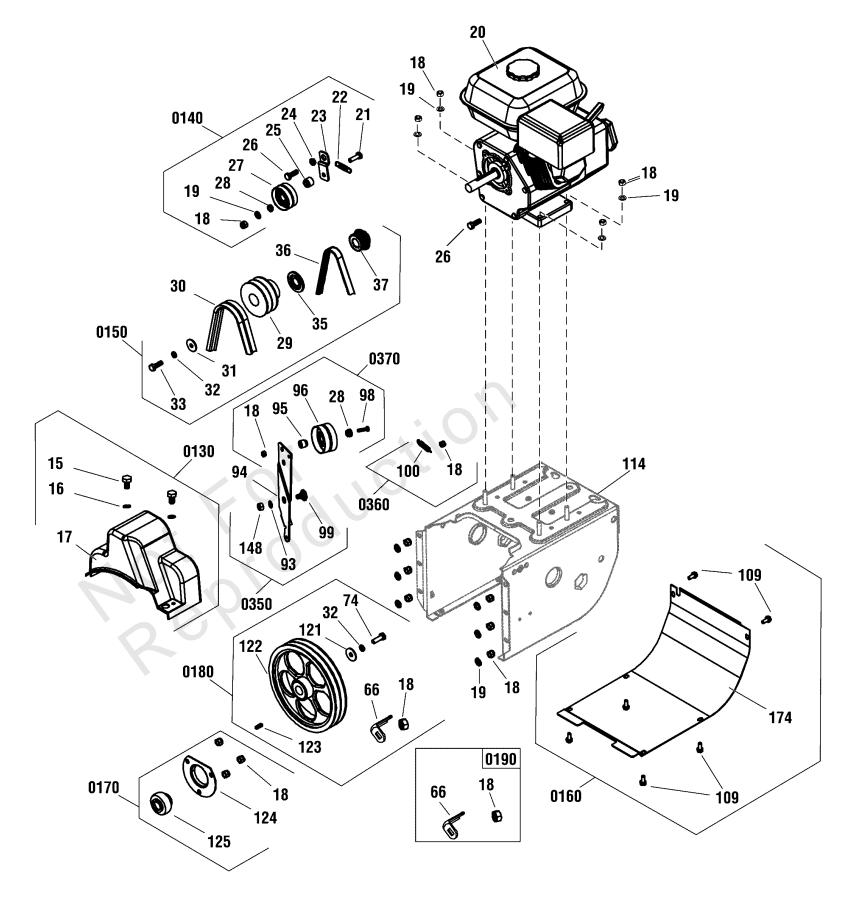
		•	
REF NO 90	PART NO	<u>QTY</u>	DESCRIPTION *CHUTE
		1	-(Included with Ref. No. 0390)
91		2	*RIVET, Core -(Included with Ref. No. 0390)
92		1	*RING, Chute -(Included with Ref. No. 0390)
304	1737865YP	1	*DECAL, Danger Chute -(Included with Ref. No. 0390)
304	1727207SM	1	*DECAL, Danger Chute, Export -(Included with Ref. No. 0390)
0400	707563	1	KIT, Spring, Chute -(Incl. Ref. Nos. 16, 43, 45 & 85)
16		2	*WASHER, Flat -(Included with Ref. No. 0400)
43		1	*NUT, Hex Head Lock, Non-metal -(Included with Ref. No. 0400)
45		1	*SCREW, Non-standard -(Included with Ref. No. 0400)
85		1	*SPRING, Tensioned, Chute Deflector -(Included with Ref. No. 0400)
0410	707543	1	KIT, Worm Gear Hardware, Chute -(Incl. Ref. Nos. 49, 126, 130, 132 & 133)
49		1	*SPRING, Splitpin -(Included with Ref. No. 0410)
130	<		*BRACKET, Worm -(Included with Ref. No. 0410)
126	×	2	*NUT -(Included with Ref. No. 0410)
132	10	2	*BOLT -(Included with Ref. No. 0410)
133	7 0	6.	*WORM, Turning -(Included with Ref. No. 0410)
0420	707544	1	KIT, Cover, Chute Rotation -(Incl. Ref. Nos. 126, 127, 129 & 131)
126		4	*NUT -(Included with Ref. No. 0420)
127		1	*HEAD, Chute Rotation -(Included with Ref. No. 0420)
129		1	*SELF-LOCK, Assembly, Chute Deflector -(Included with Ref. No. 0420)
131		1	*SCREW, Hex Head -(Included with Ref. No. 0420)
0430	707545	1	KIT, Bracket, Chute Rotation -(Incl. Ref. Nos. 18, 19, 42 & 128)
18		2	*NUT, Hex Head Lock, Non-metal -(Included with Ref. No. 0430)
19		2	*WASHER, Flat -(Included with Ref. No. 0430)
42		2	*BOLT, Square Neck, Cup Head -(Included with Ref. No. 0430)
128		1	*BRACKET, Chute Rotatation -(Included with Ref. No. 0430)
0440	707525	1	KIT, Chute Rotaion Rod -(Incl. Ref. Nos. 47, 48, 49, 50, 51 62, 63 & 64)
47		1	*ROD, Hex, Chute Rotation -(Included with Ref. No. 0440)

Footnotes:



REF NC	D PART NO	QTY	DESCRIPTION
48		2	*JOINT, Cardan -(Included with Ref. No. 0440)
49		4	*SPRING, Splitpin -(Included with Ref. No. 0440)
50		1	*ROD, Rotation, Chute -(Included with Ref. No. 0440)
51		1	*ROD, Rotation, Chute -(Included with Ref. No. 0440)
62		1	*C-CLIP, Shaft -(Included with Ref. No. 0440)
63		1	*WASHER, Flat -(Included with Ref. No. 0440)
64		2	*SCREW, Hex Head -(Included with Ref. No. 0440)
65		1	*SEAT, Bevel Gear
0450	707524	1	KIT, Cardan Joint -(Incl. Ref. Nos. 48 & 49)
48		1	*JOINT, Cardan -(Included with Ref. No. 0450)
49		2	*SPRING, Splitpin -(Included with Ref. No. 0450)
0580	707516	1	KIT, Cable-Chute Deflector -(Incl. Ref. Nos. 38 & 73)
38			*HOOK, Cable -(Included with Ref. No. 0580)
73			*CABLE, Chute Deflector -(Included with Ref. No. 0580)
0690	709757		KIT, Hardware, Chute Rotation -(Incl. Ref. Nos. 18, 19 & 42)
18	N	0)	*NUT, Hex Head Lock, Non-metal -(Included with Ref. No. 0690)
19	20	1	*WASHER, Flat -(Included with Ref. No. 0690)
42		1	*BOLT, Square Neck, Cup Head -(Included with Ref. No. 0690)

Engine & Frame Group




Engine & Frame Group

REF NO	PART NO	QTY	DESCRIPTION
20	15C107-0037-I	-8 1	**ENGINE, 11.5 Gross TP Briggs & Stratton -(Engine Model: 15C107-0037-F8)
18		10	*NUT, Hex Head Lock, Non-metal
19		10	*WASHER, Flat
0130	707567	1	KIT, Belt Cover -(Incl. Ref. Nos. 15, 16 & 17)
15		2	*SCREW, Hex Head -(Included with Ref. No. 0130)
16		2	*WASHER, Flat -(Included with Ref. No. 0130)
17		1	*COVER, Belt -(Included with Ref. No. 0130)
0140	707568	1	KIT, Idler Pulley, Traction Drive -(Incl. Ref. Nos. 18, 19, 21, 22, 23, 24, 25, 26, 27 & 28)
18		1	*NUT, Hex Head Lock, Non-metal -(Included with Ref. No. 0140)
19		1	*WASHER, Flat -(Included with Ref. No. 0140)
21		1	*SCREW, Hex Head -(Included with Ref. No. 0140)
22	707847	1	SPRING -(Included with Ref. No. 0140)
23			*PLATE, Tensioning, Small -(Included with Ref. No. 0140)
24	<	10	*PAD, Tensioning Plate, Small -(Included with Ref. No. 0140)
25	X		*PAD, Tensioning Wheel, Small -(Included with Ref. No. 0140)
26	70.		*SCREW, Hex Head -(Included with Ref. No. 0140)
27	20	Y	*WHEEL, Tensioning Assembly, Small -(Included with Ref. No. 0140)
28	K	1	*Washer -(Included with Ref. No. 0140)
30	707584	2	BELT, Auger Drive
36	707585	1	BELT, Traction Drive
0150	707569	1	KIT, Engine Pulley -(Incl. Ref. Nos. 29, 31, 32, 33, 35 & 37)
29		1	*PULLEY, Impeller Drive -(Included with Ref. No. 0150)
31		1	*WASHER, Flat -(Included with Ref. No. 0150)
32		1	*WASHER, Spring -(Included with Ref. No. 0150)
33		1	*SCREW, Hex Head -(Included with Ref. No. 0150)
35		1	*RING, Retainer, Synch-pulley -(Included with Ref. No. 0150)
37		1	*SYNCH-PULLEY -(Included with Ref. No. 0150)
0160	707542	1	KIT, Bottom Cover -(Incl. Ref. Nos. 109 & 174)
109		6	*SCREW, Hex Head -(Included with Ref. No. 0160)
174		1	*COVER, Motor Box, Lower -(Included with Ref. No. 0160)

Footnotes:

Note:* Not a serviceable part. Note** To verify your specific engine model, please reference the ID Tag located on your engine. See your local Briggs & Stratton distributor for parts and service.

Engine & Frame Group

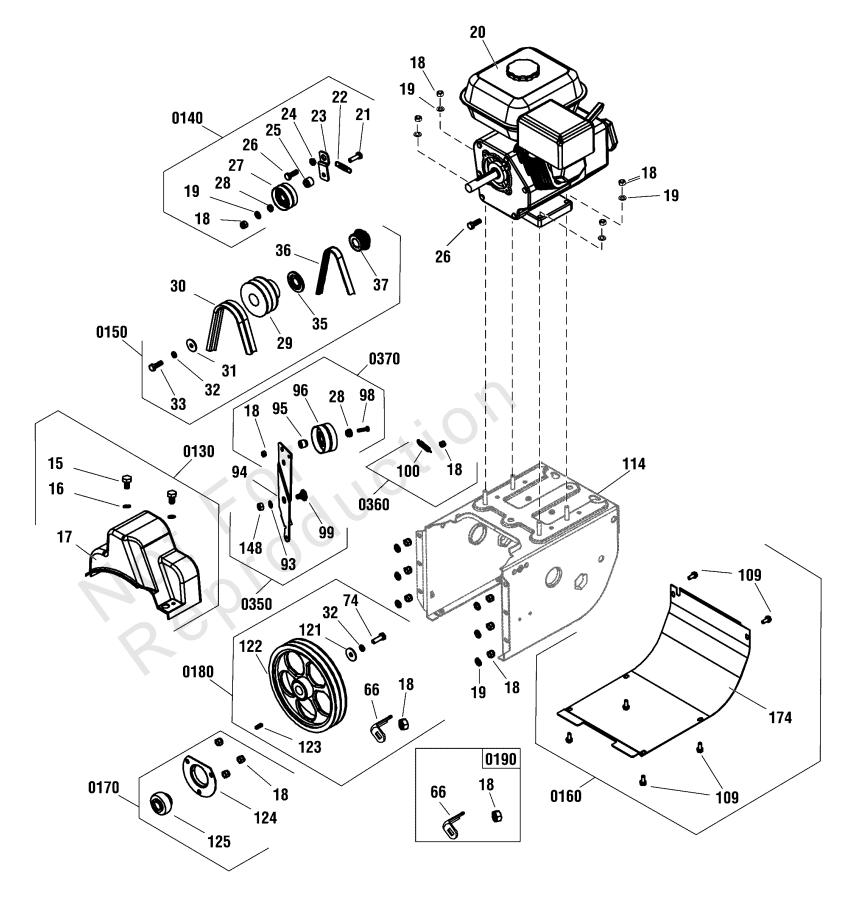


0170 707548 1 KIT, Bearing Hardware, Auger Pulley - (Incl. Rel. Nos. 18, 123, 124, 8 125) 18 3 NUT, Hex, Head Lock, Non-metal - (Included with Rel. No. 0170) 124 1 'CCVER, Round Bottom - (Included with Rel. No. 0170) 125 1 'BEARING, Ball - (Included with Rel. No. 0170) 114 1 'CCVER, Round Bottom - (Included with Rel. No. 0170) 114 1 'BCX, Frame 0180 707546 1 KIT, Auger Pulley - (Incl. Wed with Rel. No. 0180) 22 1 'WASHER, Spring - (Included with Rel. No. 0180) - 32 1 'WASHER, Spring - (Included with Rel. No. 0180) - 74 1 'SCREW, Hex Head - (Included with Rel. No. 0180) - 74 1 'SCREW, Hex Head - (Included with Rel. No. 0180) - 74 1 'SCREW, Hex Head - (Included with Rel. No. 0180) - 74 1 'SCREW, Hex Head - (Included with Rel. No. 0180) - 744 1 'SCREW, Hex Head - (Included with Rel. No. 0180) - 745 1 'FUEL', Drive - (Included with Rel. No. 0180) - 746 1 'NUT, Hex He	REF NO	PART NO	QTY	DESCRIPTION
124 1 *COVER. Round Bottom 125 1 *BEARING, Ball -(Included with Ref. No. 0170) +(Included with Ref. No. 0170) 114 1 *BOX, Frame 0180 707546 KIT, Auger Pulley -(Included with Ref. No. 0180) -(Included with Ref. No. 0180) 32 1 *NUT, Hex Head Lock, Non-metal 66 1 *BAFFLE, Beit -(Included with Ref. No. 0180) -(Included with Ref. No. 0180) 74 1 *SCREW, Hex Head -(Included with Ref. No. 0180) -(Included with Ref. No. 0180) 121 1 *WASHER, Spring -(Included with Ref. No. 0180) -(Included with Ref. No. 0180) 122 1 *URSHER, Flat -(Included with Ref. No. 0180) -(Included with Ref. No. 0180) 123 -(Included with Ref. No. 0180) 124 1 NUT, Hex Head Lock, Non-metal 1090 707547 1 NUT, Hex Head Lock, Non-metal 1104(Included with Ref. No. 0350) -(Included with Ref. No. 0350) 138 1 NUT, Hex Head Lock, Non-metal 1106(Included with Ref. No. 0350) <td>0170</td> <td>707548</td> <td>1</td> <td></td>	0170	707548	1	
-(Included with Ref. No. 0170) 125 1 "EERNING, Ball -(Included with Ref. No. 0170) 114 1 "BOX, Frame 0180 707546 KIT, Auger Pulley -(Incl. Ref. Nos. 18, 32, 66, 74, 121, 122 & 123) 18 1 "NUT, Hex Head Lock, Non-metal -(Included with Ref. No. 0180) 32 1 "WASHER, Spring -(Included with Ref. No. 0180) 66 1 "BAFIEL, Belt -(Included with Ref. No. 0180) 74 1 "SCREW, Hex Head -(Included with Ref. No. 0180) 121 1 "WASHER, Flat -(Included with Ref. No. 0180) 122 1 "PULLEY, Drive -(Included with Ref. No. 0180) 123 1 "VLT Hex Head Lock, Non-metal -(Included with Ref. No. 0180) 124 1 "VCEY, Flat -(Included with Ref. No. 0180) 139 707547 1 KIT, Belk Glide, Auger -(Included with Ref. No. 0180) 148 1 NUT Hex Head Lock, Non-metal -(Included with Ref. No. 0190) 159 1 "KEY, Flat -(Included with Ref. No. 0350) 166 1 "SCREW, Hex Head -(Included with Ref. No. 0350) 17 KIT, Hardware, Idler Bracket -(Included with Ref. No. 0350) 18 1 "N	18		3	
- (Included with Ref. No. 0170) 114 1 'BOX, Frame 180 707546 'B'KT, Auger Pulley - (Incl Ref. Nos. 18, 32, 66, 74, 121, 122 & 123) 18 'P'KT, Hex Head Lock, Non-metal - (Included with Ref. No. 0180) 32 'P'KT, Hex Head - (Included with Ref. No. 0180) 34 'P'KT, Hex Head - (Included with Ref. No. 0180) 74 'P'KT, Hex Head - (Included with Ref. No. 0180) 74 'P'KT, Hex Head - (Included with Ref. No. 0180) 121 'P'KT, Hex Head - (Included with Ref. No. 0180) 122 'P'KT, Hex Head - (Included with Ref. No. 0180) 123 'P'KT, Hex Head - (Included with Ref. No. 0180) 123 'P'KT, Hex Head - (Included with Ref. No. 0180) 130 'P'KT, Hex Head Lock, Non-metal - (Included with Ref. No. 0180) 143 'P'KT, Hex Head Lock, Non-metal - (Included with Ref. No. 0180) 66 'P'YKT, Hex Head Lock, Non-metal - (Included with Ref. No. 0190) 0500 'P'KT, Hex Head Lock, Non-metal - (Included with Ref. No. 0190) 0500 'P'KT, Hardware, Idler Bracket - (Included with Ref. No. 0190) 0500 'P'KT, Hardware, Idler Bracket - (Included with Ref. No. 0190) 148 'P'KT, Hardware, Idler Bracket - (Included with Ref. No. 0350) 94 'PO965 'P' Hex Head - (Included with Ref. No. 0350) 94 'P'YKT, Hardware, Idler Pracket - (Included with Ref. No. 0350) 94 'P'YKT, Hardware, Idler Pracket - (Included with Ref. No. 0350) 94 'P'YKT, Hardware, Idler Pracket - (Included with Ref. No. 0350) 94 'P'YKT, Hardware, Idler Pulley - (Included with Ref. No. 0350) 94 'P'YKT, Hardware, Idler Pulley - (Included with Ref. No. 0350) 94 'P'YKT, Hardware, Idler Pulley - (Included with Ref. No. 0350) 95 'P'KT, 'I'''''''''''''''''''''''''''''''''''	124		1	
0180 707546 1 KIT, Auger Pulley -(Incl. Ref. Nos. 18, 32, 66, 74, 121, 122 & 123) 18 1 'NUT, Hex Head Lock, Non-metal -(Included with Ref. No. 0180) 32 1 'NVASHER, Spring -(Included with Ref. No. 0180) 66 1 'BAFFLE, Belt -(Included with Ref. No. 0180) 74 1 'SCREW, Hex Head -(Included with Ref. No. 0180) 121 1 'VASHER, Spring -(Included with Ref. No. 0180) 122 1 'PULLEY, Drive -(Included with Ref. No. 0180) 123 1 'VASHER, Spring -(Included with Ref. No. 0180) 124 1 'PULLEY, Drive -(Included with Ref. No. 0180) 123 1 'REY, Flat -(Included with Ref. No. 0180) 130 707547 IKT, Hardware, Idler Bracket -(Included with Ref. No. 0190) 16 1 NUT, Hex Head Lock, Non-metal -(Included with Ref. No. 0350) 17 IKT, Hardware, Idler Bracket -(Included with Ref. No. 0350) 19 1 'SCREW, Hex Head -(Included with Ref. No. 0350) 148 1 'NUT, Hex Head Lock, Non-metal -(Included with Ref. No. 0350) 131 'VASHER, Spring, Idler Pulley -(Incl. Ref. Nos. 18 & 100) 148 1 'PLATE, Large Tensioning	125		1	
- (ncl. Ref. Nos. 18, 32, 66, 74, 121, 122 & 123) 18 1 *NUT, Hex Head Lock, Non-metal 22 1 *NUT, Hex Head Lock, Non-metal 32 1 *VASHER, Spring -(Included with Ref. No. 0180) - 66 1 *BAFFLE, Belt -(Included with Ref. No. 0180) - 74 1 *SCREW, Hex Head -(Included with Ref. No. 0180) - 121 1 *VASHER, Flat -(Included with Ref. No. 0180) - 122 1 *PULLEY, Drive -(Included with Ref. No. 0180) - 123 1 *INUT, Hex Head Lock, Non-metal -(Included with Ref. No. 0180) - 123 1 *INUT, Hex Head Lock, Non-metal -(Included with Ref. No. 0180) - 124 1 *INUT, Hex Head Lock, Non-metal -(Included with Ref. No. 0190) - 0350 707645 1 1 *INUT, Hex Head Lock, Non-metal -(Included with Ref. No. 0350) - 148 1 <td< td=""><td>114</td><td></td><td>1</td><td>*BOX, Frame</td></td<>	114		1	*BOX, Frame
32 1 "WASHER, Spring -(Included with Ref. No. 0180) 66 1 "BAFFLE, Belt -(Included with Ref. No. 0180) 74 1 "SCREW, Hex Head -(Included with Ref. No. 0180) 121 1 "WASHER, Flat -(Included with Ref. No. 0180) 122 1 "PULLEY, Drive -(Included with Ref. No. 0180) 123 1 -(Included with Ref. No. 0180) 123 1 KEY, Flat -(Included with Ref. No. 0180) 138 1 NUT, Hex Head Lock, Non-metal -(Included with Ref. No. 0190) 66 1 "BAFFLE, Belt -(Included with Ref. No. 0190) 66 1 "BAFFLE, Belt -(Included with Ref. No. 0190) 66 1 "BAFFLE, Belt -(Included with Ref. No. 0190) 67 1 "KT, Hardware, Idler Bracket -(Included with Ref. No. 0350) 93 1 "SCREW, Hex Head -(Included with Ref. No. 0350) 94 709965 1 "KT, Jarge Tensioning 0360 707566 1 "KT, Jarge Tensioning 0370 707566 1 "KT, Jarge Tensioning 0360 707566 1 "KT, Jarge Tensioning 0370 707566 1	0180	707546	1	
	18		1	
74 1 *SCREW, Hex Head 121 1 *WASHER, Flat 122 1 *PULLEY, Drive 123 *PULLEY, Drive 123 1 *KEY, Flat -(Included with Ref. No. 0180) 123 1 *KEY, Flat -(Included with Ref. No. 0180) 123 1 *KEY, Flat -(Included with Ref. No. 0180) 123 1 *KEY, Flat -(Included with Ref. No. 0180) 0190 707547 KIT, Belt Glide, Auger -(Included with Ref. No. 0190) -(Included with Ref. No. 0190) 66 1 *BAFFLE, Belt -(Included with Ref. No. 0190) -(Included with Ref. No. 0350) 93 1 *CREW, Hex Head -(Included with Ref. No. 0350) -(Included with Ref. No. 0350) 99 1 *SCREW, Hex Head -(Included with Ref. No. 0350) -(Included with Ref. No. 0350) 94 709965 PLATE, Large Tensioning 0360 707564 KIT, Spring, Idler Pulley -(Included with Ref. No. 0360) -(Included with Ref. No. 0360)	32		1	
121 -(Included with Ref. No. 0180) 122 1 *WASHER, Flat -(Included with Ref. No. 0180) 123 1 *PULLEY, Drive -(Included with Ref. No. 0180) 123 1 KEY, Flat -(Included with Ref. No. 0180) 0190 707547 1 KT, Belt Goide, Auger -(Included with Ref. No. 0180) 18 1 NUT, Hex Head Lock, Non-metal -(Included with Ref. No. 0190) 66 1 *BAFFLE, Belt -(Included with Ref. No. 0190) 0350 707565 1 KT, Hartware, Idler Bracket -(Included with Ref. No. 0350) 93 1 *WASHER, Flat -(Included with Ref. No. 0350) -(Included with Ref. No. 0350) 94 709965 1 *SCREW, Hex Head -(Included with Ref. No. 0350) 94 709965 1 FLATE, Large Tensioning 0360 707564 1 KIT, Spring, Idler Pulley -(Included with Ref. No. 0360) 18 1 *NUT, Hex Head Lock, Non-metal -(Included with Ref. No. 0360) -(Included with Ref. No. 0360) 18 1 *NUT, Hex Head Lock, Non-metal -(Included with Ref. No. 0360) -(Included With Ref. No. 0360) 18 1 *NUT, Hex Head Lock, Non-metal -(Included with Ref. No. 0370) -(Included With R	66		1	
122 -(Included with Ref. No. 0180) 123 1 'PULLEY, Drive -(Included with Ref. No. 0180) 0190 707547 1 'KEY, Flat -(Included with Ref. No. 0180) 0190 707547 1 'KTP, Bel Colde, Auger -(Included with Ref. No. 0180) 18 1 'NUT, Hex Head Lock, Non-metal -(Included with Ref. No. 0190) 66 1 'BAFFLE, Belt -(Included with Ref. No. 0190) 0350 707565 1 KIT, Berl Aware, Idler Bracket -(Incl. Ref. Nos. 93, 99 & 148) 93 1 'WASHER, Flat -(Included with Ref. No. 0350) 99 1 'SCREW, Hex Head -(Included with Ref. No. 0350) 94 709965 1 PLATE, Large Tensioning 0360 707564 PLATE, Nos.18 200) 1 18 1 'NUT, Hex Head Lock, Non-metal -(Included with Ref. No. 0360) 1 0360 707564 1 KIT, Spring, Idler Pulley -(Included with Ref. No. 0360) 0370 707566 1 'NUT, Hex Head Lock, Non-metal -(Included with Ref. No. 0360) 0370 707566 1 'NUT, Hex Head Lock, Non-metal -(Included with Ref. No. 0370) 18 1 'NUT, Hex Head Lock, Non-metal	74		1	
123 1 -(Included with Ref. No. 0180) 0190 707547 1 KIT. Belt Guide, Auger -(Included with Ref. No. 0180) 18 1 NUT, Hex Head Lock, Non-metal (Included with Ref. No. 0190) 66 1 *BAFFLE, Belt -(Included with Ref. No. 0190) 0350 707565 1 KIT, Hardware, Idler Bracket -(Included with Ref. No. 0350) 93 1 *WASHER, Flat -(Included with Ref. No. 0350) 99 1 *SCREW, Hex Head -(Included with Ref. No. 0350) 148 1 *NUT, Hex Head Lock, Non-metal -(Included with Ref. No. 0350) 94 709965 1 PLATE, Large Tensioning 0360 707564 1 KIT, Spring, Idler Pulley -(Included with Ref. No. 0360) 100 1 *NUT, Hex Head Lock, Non-metal -(Included with Ref. No. 0360) 101 *UT, Hex Head Lock, Non-metal -(Included with Ref. No. 0360) 102 1 *NUT, Hex Head Lock, Non-metal -(Included with Ref. No. 0360) 103 *UT, Hex Head Lock, Non-metal -(Included with Ref. No. 0370) 18 1 *NUT, Hex Head Lock, Non-metal -(Included with Ref. No. 0370) 18 1 *NUT, Hex Head Lock, Non-metal -(Included with Ref. No. 0370)	121		1	
0190 707547 1 KIT. Belt Guide, Auger -(Incl. Ref. Nos. 18 & 66) 18 1 NUT, Hex Head Lock, Non-metal (Included with Ref. No. 0190) 66 1 *BAFFLE, Belt -(Included with Ref. No. 0190) 0350 707565 1 KIT, Hardware, Idler Bracket -(Included with Ref. No. 0350) 93 1 *WASHER, Flat -(Included with Ref. No. 0350) 99 1 *SCREW, Hex Head -(Included with Ref. No. 0350) 94 709965 1 PLATE, Large Tensioning -(Included with Ref. No. 0350) 94 709965 1 PLATE, Large Tensioning -(Included with Ref. No. 0350) 93 1 *NUT, Hex Head Lock, Non-metal -(Included with Ref. No. 0350) 94 709965 1 PLATE, Large Tensioning -(Included with Ref. No. 0360) 93 1 *NUT, Hex Head Lock, Non-metal -(Included with Ref. No. 0360) 94 709965 1 PLATE, Large Tension Ing -(Included with Ref. No. 0360) 93 1 *NUT, Hex Head Lock, Non-metal -(Included with Ref. No. 0360) -(Included with Ref. No. 0360) 93 1 *NUT, Hex Head Lock, Non-metal -(Included with Ref. No. 0370) -(Included with Ref. No. 0370) 94 707566 1 <td>122</td> <td></td> <td>1</td> <td></td>	122		1	
-(Incl. Ref. Nos. 18 & 66) 18 1 (Included with Ref. No. 0190) 66 1 *BAFFLE, Belt -(Included with Ref. No. 0190) 0350 707565 1 KIT, Hardware, Idler Bracket -(Included with Ref. No. 0390) 93 1 *WASHER, Flat -(Included with Ref. No. 0350) 99 1 *SCREW, Hex Head -(Included with Ref. No. 0350) 94 709965 1 707564 1 PLATE, Large Tensioning 0360 707564 1 18 1 *NUT, Hex Head Lock, Non-metal -(Included with Ref. No. 0350) 94 709965 1 95 1 PLATE, Large Tensioning -(Included with Ref. No. 0360) 100 1 *SPRING -(Included with Ref. No. 0360) 101 *NUT, Hex Head Lock, Non-metal -(Included with Ref. No. 0360) 10270 707566 1 18 1 *NUT, Hex Head Lock, Non-metal -(Included with Ref. No. 0370) 18 1 *NUT, Hex Head Lock, Non-metal -(Included with Ref. No. 0370) 18 1 *NUT, Hex Head Lock, Non-metal -(Included with Ref. No. 0370) 18 1 *NUT, Hex Head Lock, Non-metal -(Included wi	123			
66 1 *BAFFLE, Belt -(Included with Ref. No. 0190) 0350 707565 1 KIT, Hardware, Idler Bracket -(Incl. Ref. Nos. 93, 99 & 148) 93 1 *WASHER, Flat -(Included with Ref. No. 0350) 99 1 *SCREW, Hex Head -(Included with Ref. No. 0350) 148 1 *NUT, Hex Head Lock, Non-metal -(Included with Ref. No. 0350) 94 709965 1 PLATE, Large Tensioning 0360 707564 1 KIT, Spring, Idler Pulley -(Incl. Ref. No. 0360) 100 1 *NUT, Hex Head Lock, Non-metal -(Included with Ref. No. 0360) 100 1 *NUT, Hex Head Lock, Non-metal -(Included with Ref. No. 0360) 100 1 *NUT, Hex Head Lock, Non-metal -(Included with Ref. No. 0360) 100 1 *SPRING -(Included with Ref. No. 0360) 101 *NUT, Hex Head Lock, Non-metal -(Included with Ref. No. 0370) 18 1 KIT, Idler Pulley, Tension Plate -(Incl. Ref. Nos. 18, 28, 95, 96 898) 18 1 *NUT, Hex Head Lock, Non-metal -(Included with Ref. No. 0370) 28 1 *WASHER -(Included with Ref. No. 0370) 28 1 *WASHER -(Included with Ref. No. 0370) 29 1<	0190	707547	\bigvee 1	
-(Included with Ref. No. 0190) 0350 707565 1 KIT, Hardware, Idler Bracket -(Incl. Ref. Nos. 93, 99 & 148) 93 1 *WASHER, Flat -(Included with Ref. No. 0350) 99 1 *SCREW, Hex Head -(Included with Ref. No. 0350) 148 1 *NUT, Hex Head Lock, Non-metal -(Included with Ref. No. 0350) 94 709965 1 PLATE, Large Tensioning 0360 707564 1 KIT, Spring, Idler Pulley -(Incl. Ref. No. 0360) 18 1 *NUT, Hex Head Lock, Non-metal -(Included with Ref. No. 0360) 100 1 *SPRING -(Included with Ref. No. 0360) 0370 707566 1 KIT, Idler Pulley, Tension Plate -(Incl. Ref. Nos. 18, 28, 95, 96 & 98) 18 1 *NUT, Hex Head Lock, Non-metal -(Included with Ref. No. 0370) 28 1 *NUT, Hex Head Lock, Non-metal -(Included with Ref. No. 0370) 28 1 *WASHER -(Included with Ref. No. 0370) 95 1 *SLEEVE, Washer -(Included with Ref. No. 0370) 96 1 *WHEEL, Large Tensioning	18	101		
93 1 *WASHER, Flat -(Included with Ref. No. 0350) 99 1 *SCREW, Hex Head -(Included with Ref. No. 0350) 148 1 *NUT, Hex Head Lock, Non-metal -(Included with Ref. No. 0350) 94 709965 1 PLATE, Large Tensioning 0360 707564 1 KIT, Spring, Idler Pulley -(Included with Ref. No. 0360) 18 1 *NUT, Hex Head Lock, Non-metal -(Included with Ref. No. 0360) 100 1 *SPRING -(Included with Ref. No. 0360) 0370 707566 1 KIT, Idler Pulley, Tension Plate -(Included with Ref. No. 0360) 18 1 *NUT, Hex Head Lock, Non-metal -(Included with Ref. No. 0360) 0370 707566 1 KIT, Idler Pulley, Tension Plate -(Included with Ref. No. 0370) 28 1 *WASHER -(Included with Ref. No. 0370) -(Included with Ref. No. 0370) 28 1 *WASHER -(Included with Ref. No. 0370) -(Included with Ref. No. 0370) 95 1 *SLEEVE, Washer -(Included with Ref. No. 0370) -(Included with Ref. No. 0370) 96 1 *WHEEL, Large Tensioning -	66	40	0)	
-(Included with Ref. No. 0350) 99 1 *SCREW, Hex Head -(Included with Ref. No. 0350) 148 1 *NUT, Hex Head Lock, Non-metal -(Included with Ref. No. 0350) 94 709965 1 PLATE, Large Tensioning 0360 707564 1 KIT, Spring, Idler Pulley -(Incl. Ref. Nos. 18 & 100) 18 1 *NUT, Hex Head Lock, Non-metal -(Included with Ref. No. 0360) 100 1 *NUT, Hex Head Lock, Non-metal -(Included with Ref. No. 0360) 0370 707566 1 KIT, Idler Pulley, Tension Plate -(Incl. Ref. Nos. 18, 28, 95, 96 & 98) 18 1 *NUT, Hex Head Lock, Non-metal -(Included with Ref. No. 0370) 28 1 *NUT, Hex Head Lock, Non-metal -(Included with Ref. No. 0370) 28 1 *NUT, Hex Head Lock, Non-metal -(Included with Ref. No. 0370) 95 1 *SLEEVE, Washer -(Included with Ref. No. 0370) 96 1 *WHEEL, Large Tensioning	0350	707565	1	
-(Included with Ref. No. 0350) 148 1 *NUT, Hex Head Lock, Non-metal -(Included with Ref. No. 0350) 94 709965 1 PLATE, Large Tensioning 0360 707564 1 KIT, Spring, Idler Pulley -(Incl. Ref. Nos.18 & 100) 18 1 *NUT, Hex Head Lock, Non-metal -(Included with Ref. No. 0360) 100 1 *SPRING -(Included with Ref. No. 0360) 0370 707566 1 KIT, Idler Pulley, Tension Plate -(Included with Ref. No. 0360) 0370 707566 1 KIT, Idler Pulley, Tension Plate -(Included with Ref. No. 0370) 18 1 *NUT, Hex Head Lock, Non-metal -(Included with Ref. No. 0370) 28 1 *NUT, Hex Head Lock, Non-metal -(Included with Ref. No. 0370) 28 1 *SLEEVE, Washer -(Included with Ref. No. 0370) 95 1 *SLEEVE, Washer -(Included with Ref. No. 0370) 96 1 *WHEEL, Large Tensioning	93		1	
94 709965 1 PLATE, Large Tensioning 0360 707564 1 KIT, Spring, Idler Pulley -(Incl. Ref. Nos.18 & 100) 18 1 *NUT, Hex Head Lock, Non-metal -(Included with Ref. No. 0360) 100 1 *SPRING -(Included with Ref. No. 0360) 0370 707566 1 KIT, Idler Pulley, Tension Plate -(Included with Ref. Nos. 18, 28, 95, 96 & 98) 18 1 *NUT, Hex Head Lock, Non-metal -(Included with Ref. Nos. 0370) 28 1 *NUT, Hex Head Lock, Non-metal -(Included with Ref. No. 0370) 28 1 *WASHER -(Included with Ref. No. 0370) 95 1 *SLEEVE, Washer -(Included with Ref. No. 0370) 96 1 *WHEEL, Large Tensioning	99		1	
0360 707564 1 KIT, Spring, Idler Pulley -(Incl. Ref. Nos.18 & 100) 18 1 *NUT, Hex Head Lock, Non-metal -(Included with Ref. No. 0360) 100 1 *SPRING -(Included with Ref. No. 0360) 0370 707566 1 KIT, Idler Pulley, Tension Plate -(Incl. Ref. Nos. 18, 28, 95, 96 & 98) 18 1 *NUT, Hex Head Lock, Non-metal -(Included with Ref. No. 0370) 28 1 *NUT, Hex Head Lock, Non-metal -(Included with Ref. No. 0370) 95 1 *SLEEVE, Washer -(Included with Ref. No. 0370) 96 1 *WHEEL, Large Tensioning	148		1	
-(Incl. Ref. Nos.18 & 100) 18 1 *NUT, Hex Head Lock, Non-metal -(Included with Ref. No. 0360) 100 1 *SPRING -(Included with Ref. No. 0360) 0370 707566 1 KIT, Idler Pulley, Tension Plate -(Incl. Ref. Nos. 18, 28, 95, 96 & 98) 18 1 *NUT, Hex Head Lock, Non-metal -(Included with Ref. No. 0370) 28 1 *NUT, Hex Head Lock, Non-metal -(Included with Ref. No. 0370) 95 1 *SLEEVE, Washer -(Included with Ref. No. 0370) 96 1 *WHEEL, Large Tensioning	94	709965	1	PLATE, Large Tensioning
-(Included with Ref. No. 0360)1001*SPRING -(Included with Ref. No. 0360)03707075661KIT, Idler Pulley, Tension Plate -(Incl. Ref. Nos. 18, 28, 95, 96 & 98)181*NUT, Hex Head Lock, Non-metal -(Included with Ref. No. 0370)281*WASHER -(Included with Ref. No. 0370)951*SLEEVE, Washer -(Included with Ref. No. 0370)961*WHEEL, Large Tensioning	0360	707564	1	
-(Included with Ref. No. 0360) 0370 707566 1 KIT, Idler Pulley, Tension Plate -(Incl. Ref. Nos. 18, 28, 95, 96 & 98) 18 1 *NUT, Hex Head Lock, Non-metal -(Included with Ref. No. 0370) 28 1 *WASHER -(Included with Ref. No. 0370) 95 1 *SLEEVE, Washer -(Included with Ref. No. 0370) 96 1 *WHEEL, Large Tensioning	18		1	
-(Incl. Ref. Nos. 18, 28, 95, 96 & 98) 18 1 *NUT, Hex Head Lock, Non-metal -(Included with Ref. No. 0370) 28 1 *WASHER -(Included with Ref. No. 0370) 95 1 *SLEEVE, Washer -(Included with Ref. No. 0370) 96 1 *WHEEL, Large Tensioning	100		1	
-(Included with Ref. No. 0370) 28 1 *WASHER -(Included with Ref. No. 0370) 95 1 *SLEEVE, Washer -(Included with Ref. No. 0370) 96 1 *WHEEL, Large Tensioning	0370	707566	1	
 -(Included with Ref. No. 0370) 95 95 1 *SLEEVE, Washer -(Included with Ref. No. 0370) 96 1 *WHEEL, Large Tensioning 	18		1	
-(Included with Ref. No. 0370) 96 1 *WHEEL, Large Tensioning	28		1	
	95		1	
	96		1	

Footnotes:

Note:* Not a serviceable part. Note** To verify your specific engine model, please reference the ID Tag located on your engine. See your local Briggs & Stratton distributor for parts and service.

Engine & Frame Group



Engine	&	Frame	Group
--------	---	-------	-------

REF NO	PART NO	QTY	DESCRIPTION
98		1	*SCREW, Hex Head -(Included with Ref. No. 0370)

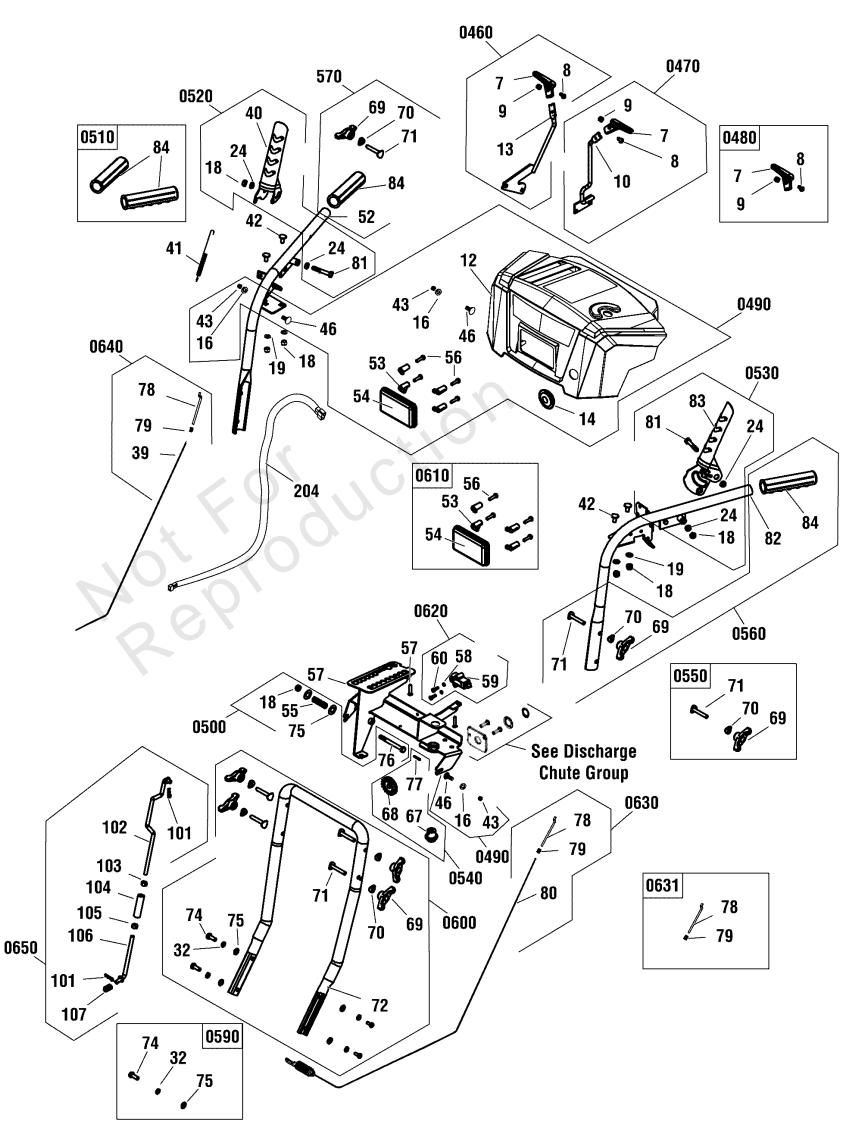
NotFroduction

Footnotes:

Note:* Not a serviceable part.

Note** To verify your specific engine model, please reference the ID Tag located on your engine. See your local Briggs & Stratton distributor for parts and service.


Handles & Controls Group



REF NO	PART NO	QTY	DESCRIPTION
0460	770081	1	KIT, Lever, Speed -(Incl. Ref. Nos. 7, 8, 9 & 13)
7		1	*KNOB -(Included with Ref. No. 0460)
8		1	*BOLT, Phillips Head -(Included with Ref. No. 0460)
9		1	*NUT, Hex Head Lock, Non-metal -(Included with Ref. No. 0460)
13		1	*LEVER, Control, Drive Speed -(Included with Ref. No. 0460)
0470	707505	1	KIT, Lever, Discharge Chute -(Incl. Ref. Nos. 7, 8, 9 & 10)
7		1	*KNOB -(Included with Ref. No. 0470)
8		1	*BOLT, Phillips Head -(Included with Ref. No. 0470)
9		1	*NUT, Hex Head Lock, Non-metal -(Included with Ref. No. 0470)
10		1	*LEVER, Control, Discharge Chute -(Included with Ref. No. 0470)
0480	707504	1	KIT, Knob, Lever -(Incl. Ref. Nos. 7, 8 & 9)
7		1	*KNOB -(Included with Ref. No. 0480)
8		$C^{1}O$	*BOLT, Phillips Head -(Included with Ref. No. 0480)
9	×	1	*NUT, Hex Head Lock, Non-metal -(Included with Ref. No. 0480)
0490	770072	1	KIT, Dash -(Incl. Ref. Nos. 12, 14, 16, 43, 46, 53, 54, 56, 301, 302, 312, 313 & 314)
12	70	Q^{+}	*PANEL, Dash -(Included with Ref. No. 0490)
14	R	1	*SLEEVE, Rubber -(Included with Ref. No. 0490)
16		2	*WASHER, Flat -(Included with Ref. No. 0490)
43		2	*NUT, Hex Head Lock, Non-metal -(Included with Ref. No. 0490)
46		2	*BOLT, Square Neck, Cup Head -(Included with Ref. No. 0490)
53		4	*BUCKLE, Lamp -(Included with Ref. No. 0490)
54		1	*LAMP -(Included with Ref. No. 0490)
56		6	*BOLT, Phillips Head -(Included with Ref. No. 0490)
301	1751429YP	1	DECAL, Auger Control -(Included with Ref. No. 0490)
302	1751430YP	1	DECAL, Traction Control -(Included with Ref. No. 0490)
312		1	*DECAL, 1-6 Transmission Speed Control -(Included with Ref. No. 0490)
313		1	*DECAL, Free Hand Operation -(Included with Ref. No. 0490)
314		1	*DECAL, Chute Rotation -(Included with Ref. No. 0490)

Footnotes:


Handles & Controls Group



REF NO	PART NO	QTY	DESCRIPTION
0500	707507	1	KIT, Hardware, Speed & Discharge -(Incl. Ref. Nos. 18, 55, 75 & 76)
18		1	*NUT, Hex Head Lock, Non-metal -(Included with Ref. No. 0500)
55		1	*SPRING -(Included with Ref. No. 0500)
75		2	*WASHER, Flat -(Included with Ref. No. 0500)
76		1	*SCREW, Hex Head -(Included with Ref. No. 0500)
0510	770080	1	KIT, Grip, Handle -(Incl. Qty. 2 Ref. No. 84)
84		2	Grip -(Included with Ref. No. 0510)
0520	707509	1	KIT, Right Hand Lever, Traction Drive -(Incl. Ref. Nos. 18, 24, 40 & 81)
18		2	*NUT, Hex Head Lock, Non-metal -(Included with Ref. No. 0520)
24		1	*PAD, Small Tensioning Plate -(Included with Ref. No. 0520)
40		1	*LEVER, Traction Drive Engagement Lever -(Included with Ref. No. 0520)
81		1	*SCREW, Hex Head -(Included with Ref. No. 0520)
0530	707508	$\mathcal{C}^{1}\mathcal{O}$	KIT, Left Hand Lever, Auger Drive -(Incl. Ref. Nos. 18, 24, 81 & 83)
18	×	1	*NUT, Hex Head Lock, Non-metal -(Included with Ref. No. 0530)
24	10	2	*PAD, Small Tensioning Plate -(Included with Ref. No. 0530)
81	70	Q^{+}	*SCREW, Hex Head -(Included with Ref. No. 0530)
83	R	1	*LEVER, Auger Engagement -(Included with Ref. No. 0530)
0540	770070	1	KIT, Bevel Gear, Chute Rotation -(Incl. Ref. Nos. 68, 68 & 77)
67		1	*GEAR, Bevel -(Included with Ref. No. 0540)
68		1	*GEAR, Bevel, Turning -(Included with Ref. No. 0540)
77		1	*PIN, Spring -(Included with Ref. No. 0540)
0550	707513	1	KIT, Wing Knob, Handle -(Incl. Ref. Nos. 69, 70 & 71)
69		2	*KNOB, Handle -(Included with Ref. No. 0550)
70		2	*WASHER -(Included with Ref. No. 0550)
71		2	*BOLT -(Included with Ref. No. 0550)
0560	770075	1	KIT, Upper Handle, Left -(Incl. Ref. Nos. 69, 70, 71, 82 & 84)
69		2	*KNOB, Handle -(Included with Ref. No. 0560)
70		2	*WASHER -(Included with Ref. No. 0560)

Footnotes:

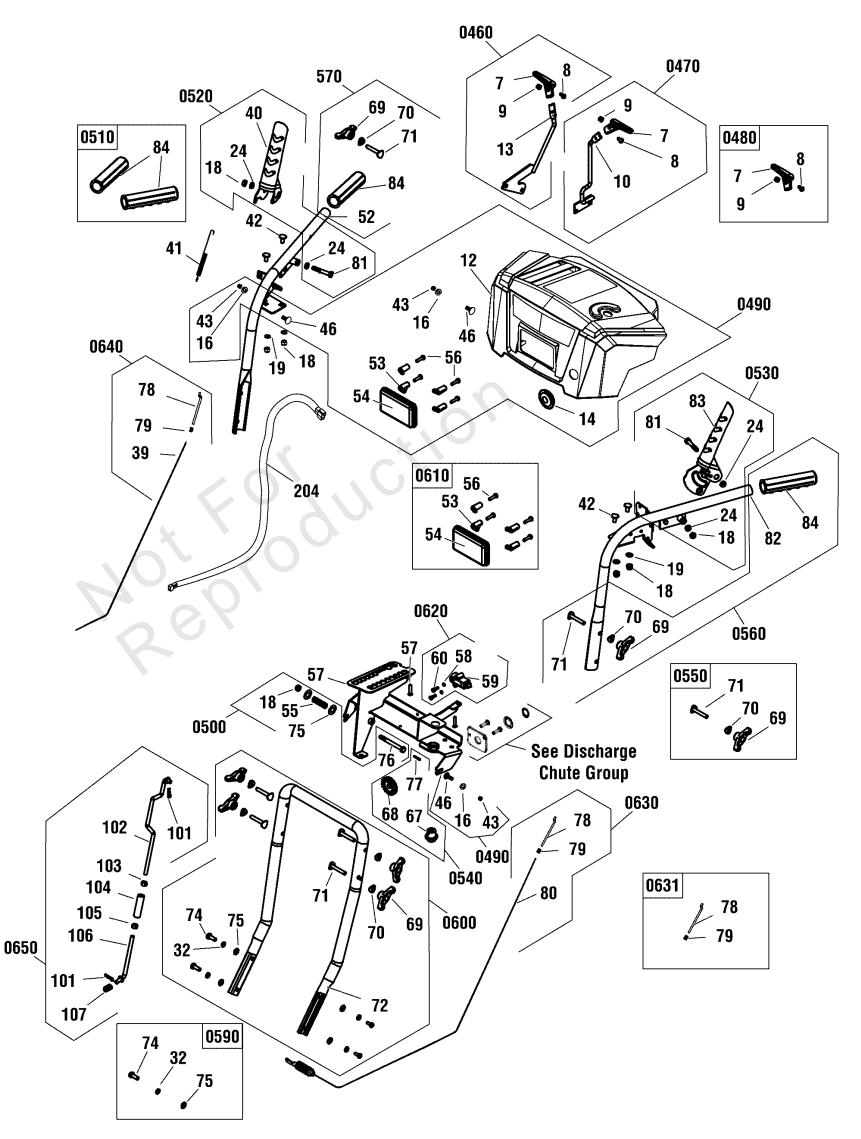
Handles & Controls Group



71 POLT (Included with Ref. No. 0560) 82 1 PHANDLE, Upper, Left (Included with Ref. No. 0560) (Included with Ref. No. 0560) 94 1 PGRIP 9570 770076 1 REF. Nos. 52, 69 70, 71, 4 84) 52 1 "HANDLE, Upper, Right -Included with Ref. No. 0570) 69 2 1 "HANDLE, Upper, Right -Included with Ref. No. 0570) 70 2 "NASHER -Included with Ref. No. 0570) 71 2 "BOLT -Included with Ref. No. 0570) 73 2 "NASHER -Included with Ref. No. 0570) 74 3 "GRIP 75 4 "GRIP 76 4 "CREV. Heak Placed -Included with Ref. No. 0590) 76 4 "SCREW. Heak Placed -Included with Ref. No. 0590) 76 4 "SCREW. Heak Placed -Included with Ref. No. 0590) 77 4 "SCREW. Heak Placed -Included with Ref. No. 0590) 76 4 "SCREW. Heak Placed -Included with Ref. No. 0690) 77 4 "SCREW. Heak Placed -Included with Ref. No. 0690) 76 4 "SCREW. Heak Placed -Included with Ref.	REF NO	PART NO	QTY	DESCRIPTION
84 1 'GRIP 0570 770076 1 K/T. Uppor Handle, Right 52 1 'HANDLE, Uppor, Right -(Included with Ref. No. 0570) - 69 2 'KNOB, Handle -(Included with Ref. No. 0570) - 70 2 'WASHER -(Included with Ref. No. 0570) - 71 2 'BOLT -(Included with Ref. No. 0570) - 71 'GRIP -(Included with Ref. No. 0570) 73 'GRIP -(Included with Ref. No. 0570) 74 'GRIP -(Included with Ref. No. 0570) 75 'GRIP -(Included with Ref. No. 0570) 760 'WASHER, Flag -(Included with Ref. No. 0590) 760 'WASHER, Flag -(Included with Ref. No. 0600) 707518 1 KIT, Lower Handle -(Included with Ref. No. 0600) 71 'KNOB, Handle -(Included with Ref. No. 0600) 71	71		2	
-(Included with Ref. No. 0560) 0570 770076 1 KITL Upper Handle Right -(Included with Ref. No. 0570) 52 1 'HANDLE, Upper, Right -(Included with Ref. No. 0570) 69 2 'KNOB, Handle -(Included with Ref. No. 0570) 70 2 'VASHER -(Included with Ref. No. 0570) 71 2 'BOLT -(Included with Ref. No. 0570) 74 'SCRIP -(Included with Ref. No. 0570) 75 4 'VASHER -(Included with Ref. No. 0570) 76 'CRIP 76 'CRIP -(Included with Ref. No. 0570) 76 'CRIP -(Included with Ref. No. 0570) 76 'CRIP -(Included with Ref. No. 0570) 76 'CRIP -(Included with Ref. No. 0590) 76 'CRIP -(Included with Ref. No. 0590) 707518 'KNOB, Handle -(Included with Ref. No. 0600) 70 4 'VASHER -(Included with Ref. No. 0600) 71 *ECREW, Hex Head -(Included with Ref. No. 0600) 72 1 'KINDB, Handle -(Included with Ref. No. 0600) <td>82</td> <td></td> <td>1</td> <td></td>	82		1	
-(Incl. Ref. Nos. 52, 69, 70, 71, 8 84) 62 1 ''HANDLE, Upper, Right -(Included with Ref. No. 0570) 69 2 ''KNOB, Handle -(Included with Ref. No. 0570) 70 2 ''WASHER -(Included with Ref. No. 0570) 71 2 'BOLT -(Included with Ref. No. 0570) 74 1 ''GRIP -(Included with Ref. No. 0570) 74 1 ''GRIP -(Included with Ref. No. 0570) 74 4 'YASHER -(Included with Ref. No. 0570) 75 4 'YASHER -(Incl. Ref. Nos. 32, 74 & 75) 74 4 'YASHER -(Incl. Ref. Nos. 32, 74 & 75) 75 4 'YASHER -(Included with Ref. No. 0590) 760 707518 1 KIT, Lower Handle -(Included with Ref. No. 0590) 700 4 'YASHER -(Included with Ref. No. 0600) 71 4 'YASHER -(Included with Ref. No. 0600) 72 4 'YASHER -(Included with Ref. No. 0600) 74 5 ''CREW, Hext Head -(Included with Ref. No. 0600) 72 1 ''KANDE, Handle -(Included with Ref. No. 0600) 74 *SCREW, Hext Head -(Included with Ref. No. 0600) 74 *SCREW, Hext Head -(Inc	84		1	
-(Included with Ref. No. 0570) 69 2 "KNOB, Handle -(Included with Ref. No. 0570) 70 2 "WASHER - (Included with Ref. No. 0570) 71 2 "BOLT - (Included with Ref. No. 0570) 84 1 "GRIP - (Included with Ref. No. 0570) 9590 707517 1 KIT, Lower Handle Hardware - (Included with Ref. No. 0570) 32 4 "WASHER - (Included with Ref. No. 0570) 74 4 SCREW, Hext Head - (Included with Ref. No. 0590) 75 4 "WASHER - (Included with Ref. No. 0590) 76 4 "WASHER - (Included with Ref. No. 0500) 76 4 "WASHER - (Included with Ref. No. 0600) 70 4 "WASHER - (Included with Ref. No. 0600) 70 4 "WASHER - (Included with Ref. No. 0600) 71 5 1 "Included with Ref. No. 0600) 72 1 "HANDLE Lower - (Included with Ref. No. 0600) 74 4 "SCREW Hext Head - (Included with Ref. No. 0600) 74 4 "SCREW Hext Head - (Included with Ref. No. 0600) 74 4 "SCREW Hext Head - (Included with Ref. No. 0600) 75 </td <td>0570</td> <td>770076</td> <td>1</td> <td></td>	0570	770076	1	
-(Included with Ref. No. 0570) 70 2 "WASHER -(Included with Ref. No. 0570) 71 2 "BOLT -(Included with Ref. No. 0570) 84 1 "GRIP -(Included with Ref. No. 0570) 0590 707517 1 KIT, Lower Handle Hardware -(Included with Ref. No. 0570) 22 4 "WASHER -(Included with Ref. No. 0570) 32 4 "WASHER -(Included with Ref. No. 0570) 74 4 "SCREW Hex Head -(Included with Ref. No. 0590) 75 4 "WASHER -(Included with Ref. No. 0590) 7600 707518 1 KIT, Lower Handle -(Included with Ref. No. 0500) 76 4 "WASHER -(Included with Ref. No. 0600) 70 4 "WASHER -(Included with Ref. No. 0600) 71 4 "BOLT -(Included with Ref. No. 0600) 72 1 "HANDLE, Lower -(Included with Ref. No. 0600) 74 *BOLT -(Included with Ref. No. 0600) 75 4 "SCREW, Hex Head -(Included with Ref. No. 0600) 74 *BOLT -(Included with Ref. No. 0600) 75 1 "HANDLE, Lower -(Included with Ref. No. 0600) 76 1 "SCREW, Hex Hea	52		1	
71 2 *BoLT -(Included with Ref. No. 0570) 84 1 *GRIP -(Included with Ref. No. 0570) 0590 707517 1 KIT, Lower Handle Hardware -(Included with Ref. No. 0570) 32 4 *WASHER -(Included with Ref. No. 0570) 74 4 *SCREW, Hex Head -(Included with Ref. No. 0590) 75 4 *SCREW, Hex Head -(Included with Ref. No. 0590) 76 4 *WASHER -(Included with Ref. No. 0600) 77 4 *KNOB, Handle -(Included with Ref. No. 0600) 70 4 *KNOB, Handle -(Included with Ref. No. 0600) 71 4 *SCREW, Hex Head -(Included with Ref. No. 0600) 72 1 *HANDLE_Lower -(Included with Ref. No. 0600) 74 4 *SCREW, Hex Head -(Included with Ref. No. 0600) 75 4 *WASHER -(Included with Ref. No. 0600) 76 1 *HANDLE_Lower -(Included with Ref. No. 0600) 76 4 *SCREW, Hex Head -(Included with Ref. No. 06	69		2	
84 1 -(Included with Ref. No. 0570) 0590 707517 1 KIT, Lower Handle Hardware 01010 (Included with Ref. No. 0570) 32 4 *WASHER -(Included with Ref. No. 0570) 32 4 *WASHER -(Included with Ref. No. 0590) -(Included with Ref. No. 0590) 74 5 -(Included with Ref. No. 0590) 75 4 *WASHER, Flat -(Included with Ref. No. 0590) -(Included with Ref. No. 0590) 0600 707518 1 KIT, Lower Handle 1 VMSHER -(Included with Ref. No. 0600) 69 4 *WASHER -(Included with Ref. No. 0600) -(Included with Ref. No. 0600) 71 4 *WASHER -(Included with Ref. No. 0600) -(Included with Ref. No. 0600) 72 1 *HANDLE Lower 73 - - 74 *SCREW, Hex Head -(Included with Ref. No. 0600) 74 *SCREW, Hex Head -(Included with Ref. No. 0600) 75 4 *BOLT <t< td=""><td>70</td><td></td><td>2</td><td>-</td></t<>	70		2	-
-(Included with Ref. No. 0570) 0590 707517 1 KIT, Lower Handle Hardware -(Included with Ref. No. 0570) 32 4 'WASHER -(Included with Ref. No. 0570) 74 4 'SCREW, Hex Head -(Included with Ref. No. 0590) 0600 707518 1 KIT, Lower Handle -(Included with Ref. No. 0590) -(Included with Ref. No. 0590) 0600 707518 1 KIT, Lower Handle -(Included with Ref. No. 0600) -(Included with Ref. No. 0600) -(Included with Ref. No. 0600) 70 4 'WASHER, Ital -(Included with Ref. No. 0600) 71 4 'KNOB, Handle -(Included with Ref. No. 0600) 72 1 'HANDLE, Lower -(Included with Ref. No. 0600) 74 *SCREW, Hex Head -(Included with Ref. No. 0600) 75 4 'WASHER, Flat -(Included with Ref. No. 0600) 76 4 *SCREW, Hex Head -(Included with Ref. No. 0600) 75 4 *WASHER, Flat -(Included with Ref. No. 0610) 76 4 *BOLT -(Included with Ref. No. 0610) <td>71</td> <td></td> <td>2</td> <td></td>	71		2	
32 4 *WASHER (Incl. Ref. Nos. 32, 74 & 75) 74 4 *SCREW, Hex Head (Included with Ref. No. 0590) 75 4 *WASHER, Flat (Included with Ref. No. 0590) 76 4 *WASHER, Flat (Included with Ref. No. 0590) 73 4 *WASHER, Flat (Included with Ref. No. 0590) 74 4 *WASHER, Flat (Included with Ref. No. 0600) 73 4 *WASHER (Included with Ref. No. 0600) 70 4 *WASHER (Included with Ref. No. 0600) 70 4 *WASHER (Included with Ref. No. 0600) 71 4 *BOLT (Included with Ref. No. 0600) 72 1 *HANDLE, Lower (Included with Ref. No. 0600) 74 4 *SCREW, Hex Head (Included with Ref. No. 0600) 75 4 *WASHER (Included with Ref. No. 0600) 74 4 *SCREW, Hex Head (Included with Ref. No. 0600) 75 4 *WASHER (Included with Ref. No. 0600) 76 4 *SCREW, Hex Head (Included with Ref. No. 0600) 75 4 *BUCKLE, Lamp (Included with Ref. No. 0610) 54 *BUCKLE, Lamp (Included with Ref. No. 0610) 54 *BUCKLE, La	84		1	
74 4 *SCREW, Hex Head (Included with Ref. No. 0590) 75 4 *WASHER, Flat (Included with Ref. No. 0590) 0600 707518 1 KIT, Lower Handle (Included with Ref. No. 0590) 32 4 *WASHER, Flat (Included with Ref. No. 0600) 69 4 *KNOB, Handle (Included with Ref. No. 0600) 70 4 *WASHER (Included with Ref. No. 0600) 71 4 *BOLT (Included with Ref. No. 0600) 72 1 *HANDLE, Lower (Included with Ref. No. 0600) 74 *SCREW, Hex Head (Included with Ref. No. 0600) 75 4 *SCREW, Hex Head (Included with Ref. No. 0600) 74 *SCREW, Hex Head (Included with Ref. No. 0600) 75 4 *SCREW, Hex Head (Included with Ref. No. 0600) 76 4 *SCREW, Hex Head (Included with Ref. No. 0600) 75 4 *SCREW, Hex Head (Included with Ref. No. 0600) 76 4 *SCREW, Hex Head (Included with Ref. No. 0600) 76 4 *SCREW, Hex Head (Included with Ref. No. 0610) 76 4 *BOLT, Philips Head (Included with Ref. No. 0610) 54 *BOLT, Philips Head (Included with Ref. No. 0610) <td>0590</td> <td>707517</td> <td>1</td> <td></td>	0590	707517	1	
75 4 *WASHER, Flat (Included with Ref. No. 0590) 0600 707518 1 KIT, Lower Handle (Included with Ref. No. 0590) 32 4 *WASHER -(Included with Ref. No. 0600) 69 4 *WASHER -(Included with Ref. No. 0600) 70 4 *WASHER -(Included with Ref. No. 0600) 71 4 *BOLT -(Included with Ref. No. 0600) 72 1 *HANDLE, Lower -(Included with Ref. No. 0600) 74 *SCREW, Hex Head -(Included with Ref. No. 0600) 75 4 *SCREW, Hex Head -(Included with Ref. No. 0600) 75 4 *SCREW, Hex Head -(Included with Ref. No. 0600) 76 4 *SCREW, Hex Head -(Included with Ref. No. 0600) 76 4 *SCREW, Hex Head -(Included with Ref. No. 0600) 76 4 *SCREW, Hex Head -(Included with Ref. No. 0610) 76 1 KIT, Headlight -(Included with Ref. No. 0610) 56 4 *BUCKLE, Lamp -(Included with Ref. No. 0610) 56 4 *BUT, Philips Head -(Included with Ref. No. 0610) 57 1 *LAMP -(Included with Ref. No. 0610) 58 2 *WASHER, Spring -(Included with Ref. No. 0	32		4	
0600 707518 1 KIT, Lower Handle (Incl. Kef. Nos. 32, 69, 70, 71, 72, 74 & 75) 32 4 WASHER -(Included with Ref. No. 0600) 69 4 *KNOB, Handle -(Included with Ref. No. 0600) 70 4 *KNOB, Handle -(Included with Ref. No. 0600) 71 4 *BOLT -(Included with Ref. No. 0600) 72 1 *HANDLE, Lower -(Included with Ref. No. 0600) 74 4 *SCREW, Hex Head -(Included with Ref. No. 0600) 75 4 *WASHER, Flat -(Included with Ref. No. 0600) 7610 707519 1 KIT, Headlight -(Included with Ref. No. 0600) 75 4 *BUCKLE, Lamp -(Included with Ref. No. 0610) 56 1 *LAMP -(Included with Ref. No. 0610) 56 4 *BOLT, Phillips Head -(Included with Ref. No. 0610) 56 4 *BUCKLE, Lamp -(Included with Ref. No. 0610) 56 2 *WASHER, No. 0610) 58 2 *WASHER, Nos. 58, 59 & 60) 59 1 *SELF-LOCK, Assembly -(Included with Ref. No. 0620)	74		4	
32 4 "WASHER -(Included with Ref. No. 0600) 69 4 "KNOB, Handle -(Included with Ref. No. 0600) 70 4 "WASHER -(Included with Ref. No. 0600) 71 4 "BOLT -(Included with Ref. No. 0600) 72 1 "HANDLE, Lower -(Included with Ref. No. 0600) 74 4 "SCREW, Hex Head -(Included with Ref. No. 0600) 75 4 "SCREW, Hex Head -(Included with Ref. No. 0600) 75 4 "SCREW, Hex Head -(Included with Ref. No. 0600) 75 4 "SURER, Flat -(Included with Ref. No. 0600) 75 4 "BUCKLE, Lamp -(Included with Ref. No. 0600) 761 1 KIT, Headlight -(Included with Ref. No. 0610) 53 4 "BUCKLE, Lamp -(Included with Ref. No. 0610) 54 1 "LAMP -(Included with Ref. No. 0610) 56 4 "BOLT, Phillips Head -(Included with Ref. No. 0610) 41 707877 1 SPRING, Handle 0620 707521 1 KIT, Free Hand Control Assembly -(Incl. Ref. Nos. 58, 59 & 60) . 58 2 "WASHER, Spring -(Included with Ref. No. 0620) . .	75	1	40	
69 *KNOB, Handle 70 *KNOB, Handle 70 *WASHER -(Included with Ref. No. 0600) 71 4 *BOLT -(Included with Ref. No. 0600) 72 1 *HANDLE, Lower -(Included with Ref. No. 0600) 74 4 *SCREW, Hex Head -(Included with Ref. No. 0600) 75 4 *WASHER, Flat -(Included with Ref. No. 0600) 75 4 *WASHER, Flat -(Included with Ref. No. 0600) 0610 707519 1 KIT, Headlight -(Included with Ref. No. 0610) 53 4 *BUCKLE, Lamp -(Included with Ref. No. 0610) 54 1 *LAMP -(Included with Ref. No. 0610) 56 4 *BOLT, Phillips Head -(Included with Ref. No. 0610) 58 2 *WASHER, Spring -(Included with Ref. No. 0620) 59 1	0600	707518	1	
70 4 -(Included with Ref. No. 0600) 71 4 *WASHER -(Included with Ref. No. 0600) 71 4 *BOLT -(Included with Ref. No. 0600) 72 1 *HANDLE, Lower -(Included with Ref. No. 0600) 74 4 *SCREW, Hex Head -(Included with Ref. No. 0600) 75 4 *WASHER, Flat -(Included with Ref. No. 0600) 76 5 4 77 1 KIT, Headlight -(Incl. Ref. Nos. 32, 69, 70, 71, 72, 74 & 75) 73 4 *BUCKLE, Lamp -(Included with Ref. No. 0610) 74 5 4 707519 1 KIT, Headlight -(Included with Ref. No. 0610) 74 5 4 75 4 *BUCKLE, Lamp -(Included with Ref. No. 0610) 76 1 *LAMP -(Included with Ref. No. 0610) 76 4 *BOLT, Phillips Head -(Included with Ref. No. 0610) 71 SPRING, Handle 0620 707521 KIT, Free Hand Control Assembly -(Included with Ref. No. 0620) 78 2 *WASHER, Spring -(Included with Ref. No. 0620) 79 1 *SELF-LOCK, Assembly	32	10,	4	
-(Included with Ref. No. 0600) 71 4 *BOLT -(Included with Ref. No. 0600) 72 1 *HANDLE, Lower (Included with Ref. No. 0600) 74 4 *SCREW, Hex Head -(Included with Ref. No. 0600) 75 4 *WASHER, Flat -(Included with Ref. No. 0600) 6610 707519 1 KIT, Headlight -(Incl. Ref. Nos. 32, 69, 70, 71, 72, 74 & 75) 53 4 *BUCKLE, Lamp -(Included with Ref. No. 0610) 54 1 *LAMP -(Included with Ref. No. 0610) 56 4 *BOLT, Phillips Head -(Included with Ref. No. 0610) 56 4 SPRING, Handle 0620 707521 SPRING, Handle 0620 707521 KIT, Free Hand Control Assembly -(Included with Ref. No. 0620) 58 2 *WASHER, Spring -(Included with Ref. No. 0620) 59 1 *SELF-LOCK, Assembly	69	20	4	
-(Included with Ref. No. 0600) 72 1 *HANDLE, Lower -(Included with Ref. No. 0600) 74 4 *SCREW, Hex Head -(Included with Ref. No. 0600) 75 4 *WASHER, Flat -(Included with Ref. No. 0600) 0610 707519 1 KIT, Headlight -(Included with Ref. No. 0600) 53 4 *BUCKLE, Lamp -(Included with Ref. No. 0610) 54 1 *LAMP -(Included with Ref. No. 0610) 56 4 *BOLT, Phillips Head -(Included with Ref. No. 0610) 56 4 SPRING, Handle 0620 707521 1 SPRING, Handle 0620 707521 1 KIT, Free Hand Control Assembly -(Included with Ref. No. 0620) 58 2 *WASHER, Spring -(Included with Ref. No. 0620) 59 1 *SELF-LOCK, Assembly	70	R	4	
-(Included with Ref. No. 0600) 74 4 *SCREW, Hex Head -(Included with Ref. No. 0600) 75 4 *WASHER, Flat -(Included with Ref. No. 0600) 0610 707519 1 KIT, Headlight -(Incl. Ref. Nos. 32, 69, 70, 71, 72, 74 & 75) 53 4 *BUCKLE, Lamp -(Included with Ref. No. 0610) 54 1 *LAMP -(Included with Ref. No. 0610) 56 4 *BOLT, Phillips Head -(Included with Ref. No. 0610) 51 SPRING, Handle 0620 707521 1 58 2 *WASHER, Spring -(Included with Ref. No. 0620) 59 1 *SELF-LOCK, Assembly	71	*	4	
-(Included with Ref. No. 0600) 75 4 *WASHER, Flat -(Included with Ref. No. 0600) 0610 707519 1 KIT, Headlight -(Incl. Ref. Nos. 32, 69, 70, 71, 72, 74 & 75) 53 4 *BUCKLE, Lamp -(Included with Ref. No. 0610) 54 1 *LAMP -(Included with Ref. No. 0610) 56 4 *BOLT, Phillips Head -(Included with Ref. No. 0610) 51 59 1 58 2 *WASHER, Spring -(Included with Ref. No. 0620) 59 1 *SELF-LOCK, Assembly	72		1	
-(Included with Ref. No. 0600) 0610 707519 1 KIT, Headlight -(Incl. Ref. Nos. 32, 69, 70, 71, 72, 74 & 75) 53 4 *BUCKLE, Lamp -(Included with Ref. No. 0610) 54 1 *LAMP -(Included with Ref. No. 0610) 56 4 *BOLT, Phillips Head -(Included with Ref. No. 0610) 41 707877 1 58 2 *WASHER, Spring -(Included with Ref. No. 0620) 59 1 *SELF-LOCK, Assembly	74		4	
-(Incl. Ref. Nos. 32, 69, 70, 71, 72, 74 & 75) 53 4 *BUCKLE, Lamp -(Included with Ref. No. 0610) 54 1 *LAMP -(Included with Ref. No. 0610) 56 4 *BOLT, Phillips Head -(Included with Ref. No. 0610) 41 707877 1 SPRING, Handle 0620 707521 1 KIT, Free Hand Control Assembly -(Incl. Ref. Nos. 58, 59 & 60) 58 2 *WASHER, Spring -(Included with Ref. No. 0620) 59 1 *SELF-LOCK, Assembly	75		4	
 -(Included with Ref. No. 0610) *LAMP -(Included with Ref. No. 0610) *BOLT, Phillips Head -(Included with Ref. No. 0610) 707877 SPRING, Handle 707521 KIT, Free Hand Control Assembly -(Incl. Ref. Nos. 58, 59 & 60) *WASHER, Spring -(Included with Ref. No. 0620) *SELF-LOCK, Assembly 	0610	707519	1	
-(Included with Ref. No. 0610) 56 4 *BOLT, Phillips Head -(Included with Ref. No. 0610) 41 707877 1 SPRING, Handle 0620 707521 1 KIT, Free Hand Control Assembly -(Incl. Ref. Nos. 58, 59 & 60) 58 2 *WASHER, Spring -(Included with Ref. No. 0620) 59 1 *SELF-LOCK, Assembly	53		4	
-(Included with Ref. No. 0610) 41 707877 1 SPRING, Handle 0620 707521 1 KIT, Free Hand Control Assembly -(Incl. Ref. Nos. 58, 59 & 60) 58 2 *WASHER, Spring -(Included with Ref. No. 0620) 59 1 *SELF-LOCK, Assembly	54		1	
06207075211KIT, Free Hand Control Assembly -(Incl. Ref. Nos. 58, 59 & 60)582*WASHER, Spring -(Included with Ref. No. 0620)591*SELF-LOCK, Assembly	56		4	
06207075211KIT, Free Hand Control Assembly -(Incl. Ref. Nos. 58, 59 & 60)582*WASHER, Spring -(Included with Ref. No. 0620)591*SELF-LOCK, Assembly	41	707877	1	SPRING. Handle
 58 2 *WASHER, Spring -(Included with Ref. No. 0620) 59 1 *SELF-LOCK, Assembly 				KIT, Free Hand Control Assembly
59 1 *SELF-LOCK, Assembly	58		2	*WASHER, Spring
	59		1	*SELF-LOCK, Assembly

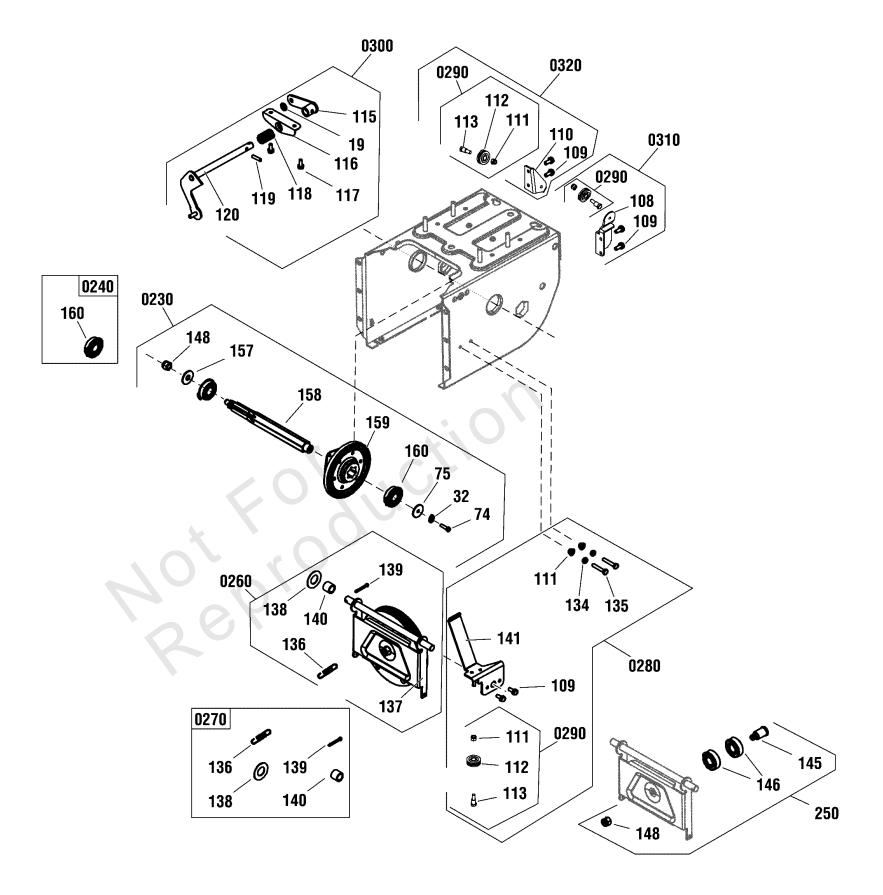
Footnotes:

Handles & Controls Group



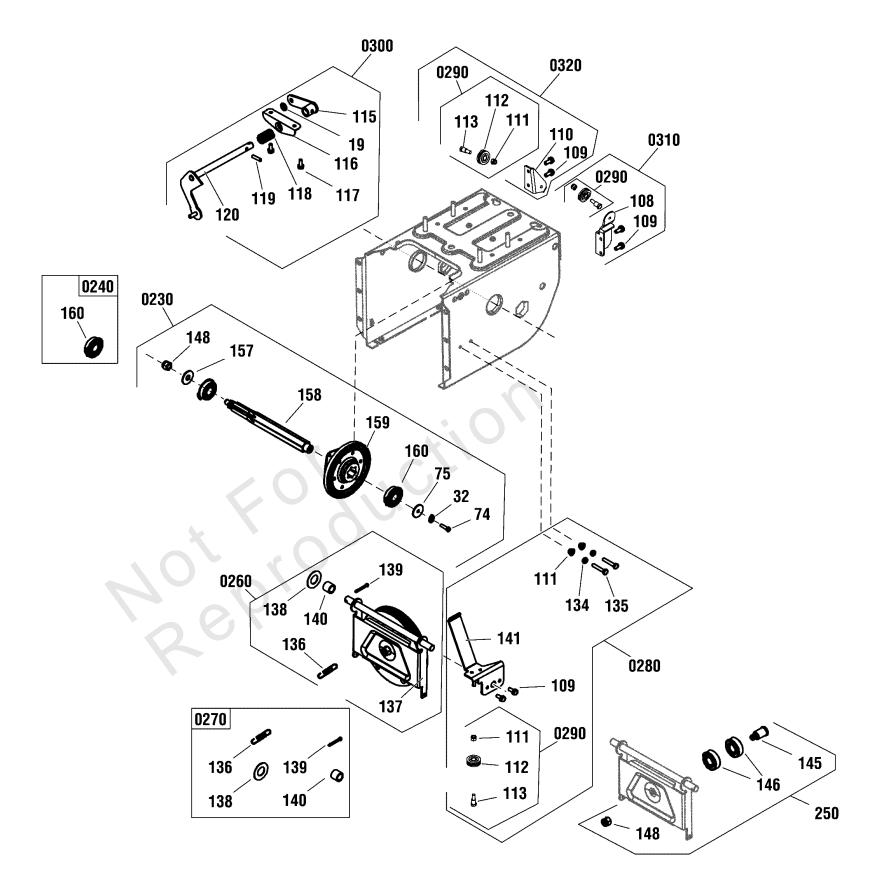
Handles & Controls Group

REF NO	PART NO	QTY	DESCRIPTION
60		2	*SCREW, Hex Head -(Included with Ref. No. 0620)
0630	707760	1	KIT, Cable, Auger Clutch -(Incl. Ref. Nos. 78, 79 & 80)
78		1	*ROD, Steel -(Included with Ref. No. 0630)
79		1	*NUT, Copper -(Included with Ref. No. 0630)
80		1	*CABLE, Auger -(Included with Ref. No. 0630)
0631	709758	1	KIT, Cable, Hardware -(Incl. Ref. Nos. 78 & 79)
78		1	*ROD, Steel -(Included with Ref. No. 0631)
79		1	*NUT, Copper -(Included with Ref. No. 0631)
0640	707761	1	KIT, Cable, Traction Drive -(Incl. Ref. Nos. 39, 78 & 79)
39		1	*ROD, Steel -(Included with Ref. No. 0640)
78		1	*ROD, Steel -(Included with Ref. No. 0640)
79		1	*NUT, Copper -(Included with Ref. No. 0640)
0650	707526	$\mathbf{c}^{1}\mathbf{O}$	KIT, Transaction Drive Rod -(Incl. Ref. Nos. 101, 102, 103, 104, 105, 106 & 107)
101	×	2	*BOLT -(Included with Ref. No. 0650)
102	<u> </u>		*ROD, Traction Drive -(Included with Ref. No. 0650)
103	100	X	*SCREW, Hex Head -(Included with Ref. No. 0650)
104	K	1	*ROD, Regulating Sleeve, Drive -(Included with Ref. No. 0650)
105	*	1	*NUT -(Included with Ref. No. 0650)
106		1	*ROD, Traction Drive -(Included with Ref. No. 0650)
107		1	*SPRING, Regulating -(Included with Ref. No. 0650)
57		1	*PANEL, Steel
18		4	*NUT, Hex Head Lock, Non-metal
19		4	*WASHER, Flat
42		4	*BOLT, Square Neck Cup Head
204	707637	1	HARNESS, Wiring



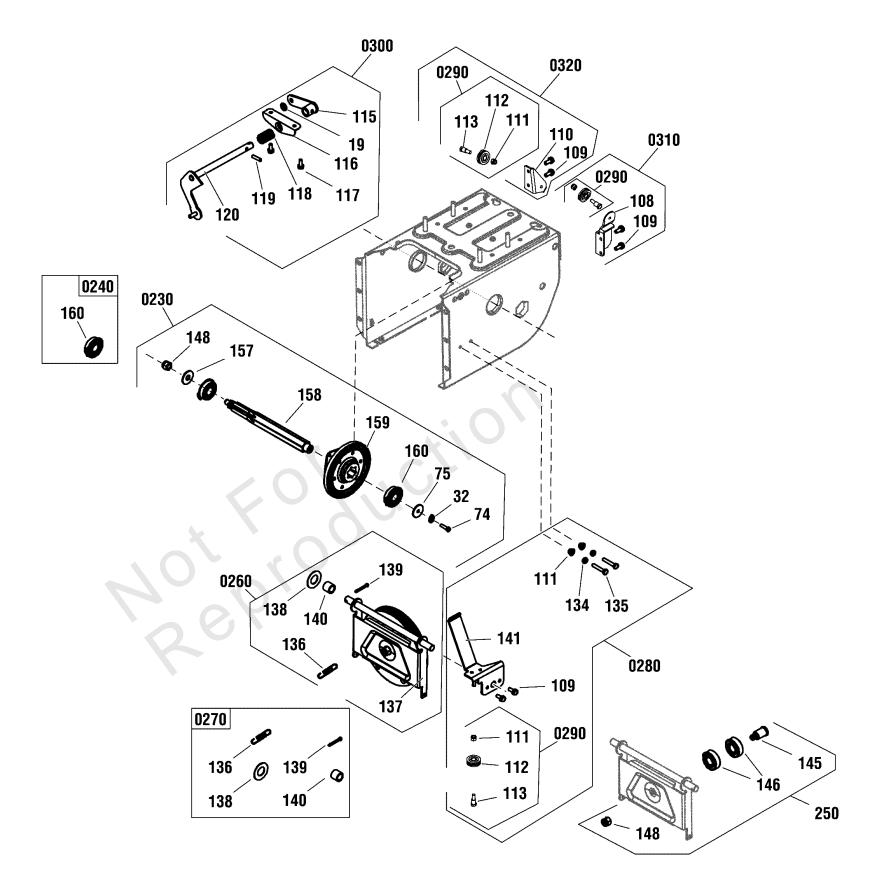
REF NO	PART NO	QTY	DESCRIPTION
0230	707535	1	KIT, Friction Wheel & Shaft -(Incl. Ref. Nos. 32, 74, 75, 148, 157, 158, 159 & 160)
32		1	*WASHER, Spring -(Included with Ref. No. 0230)
74		1	*SCREW, Hex Head -(Included with Ref. No. 0230)
75		1	*WASHER, Flat -(Included with Ref. No. 0230)
148		1	*NUT, Hex Head Lock, Non-metal -(Included with Ref. No. 0230)
157		1	*WASHER, Flat -(Included with Ref. No. 0230)
158		1	*SHAFT, Hexagonal Gear -(Included with Ref. No. 0230)
159	708080	1	WHEEL, Friction Assembly -(Included with Ref. No. 0230)
160		2	*BEARING, Ball, Deep Groove -(Included with Ref. No. 0230)
0240	707536	1	KIT, Bearing, Friction Wheel & Shaft -(Incl. Qty. 2 Ref. No. 160)
160		2	*BEARING, Ball, Deep Groove -(Included with Ref. No. 0240)
0250	707539	1	KIT, Bearing, Swinging Plate -(Incl. Ref. Nos. 145, 146 & 148)
145	1	$\mathbf{C}^{1}\mathbf{O}$	*SHAFT, Drive Disk -(Included with Ref. No. 0250)
146	×	2	*BEARING, Ball, Deep Groove -(Included with Ref. No. 0250)
148	<u> </u>		*NUT, Hex Head Lock, Non-metal -(Included with Ref. No. 0250)
0260	707540	X	KIT, Swinging Plate -(Incl. Ref. Nos. 136, 137, 138, 139 & 140)
136	R	1	*SPRING -(Included with Ref. No. 0260)
137	*	1	*PLATE, Swinging -(Included with Ref. No. 0260)
138		1	*WASHER, Flat -(Included with Ref. No. 0260)
139		1	*SPLITPIN -(Included with Ref. No. 0260)
140		1	*SLEEVE -(Included with Ref. No. 0260)
0270	707538	1	KIT, Spring, Swinging Plate -(Incl. Ref. Nos. 136, 138, 139 & 140)
136		1	*SPRING -(Included with Ref. No. 0270)
138		1	*WASHER, Flat -(Included with Ref. No. 0270)
139		1	*SPLITPIN -(Included with Ref. No. 0270)
140		1	*SLEEVE -(Included with Ref. No. 0270)
0280	770079	1	KIT, Belt Guide -(Incl. Ref. Nos. 109, 111, 112, 113, 134, 135 & 141)
109		2	*SCREW, Hex Head -(Included with Ref. No. 0280)

Footnotes:



REF NC) PART NO	QTY	DESCRIPTION
111		3	*SCREW, Flange, Hex Head -(Included with Ref. No. 0280)
112		1	*PULLEY, Cable -(Included with Ref. No. 0280)
113		1	*BOLT -(Included with Ref. No. 0280)
134		2	*WASHER, Flat -(Included with Ref. No. 0280)
135		2	*SCREW, Hex Head -(Included with Ref. No. 0280)
141		1	*PLATE, Belt Pressing -(Included with Ref. No. 0280)
0290	707541	1	KIT, Pulley, Cable -(Incl. Ref. Nos. 111, 112 &113)
111		1	*SCREW, Flange, Hex Head -(Included with Ref. No. 0290)
112		1	*PULLEY, Cable -(Included with Ref. No. 0290)
113		1	*BOLT -(Included with Ref. No. 0290)
0300	707527	1	KIT, Shift Rod -(Incl. Ref. Nos. 19, 115, 116, 117, 118, 119 & 120)
19		1	*WASHER, Flat -(Included with Ref. No. 0300)
115	1	$\mathbf{c}^{1}\mathbf{O}$	*ARM, Shift Fork -(Included with Ref. No. 0300)
116	X	1	*BASE, Shift Fork -(Included with Ref. No. 0300)
117	20-	2	*SCREW, Hex Head -(Included with Ref. No. 0300)
118	6	N -	*SPRING, Regulating -(Included with Ref. No. 0300)
119	K	1	*PIN, Spring -(Included with Ref. No. 0300)
120		1	*FORK, Shift -(Included with Ref. No. 0300)
0310	707528	1	KIT, Cable Base, Auger Drive -(Incl. Ref. Nos. 108, 109, 111, 112 & 113)
108		1	*BASE, Cable -(Included with Ref. No. 0310)
109		2	*SCREW, Hex Head -(Included with Ref. No. 0310)
111		1	*SCREW, Flange, Hex Head -(Included with Ref. No. 0310)
112		1	*PULLEY, Cable -(Included with Ref. No. 0310)
113		1	*BOLT -(Included with Ref. No. 0310)
0320	707529	1	KIT, Cable Base, Traction Drive -(Incl. Ref. Nos. 109, 110, 111, 112 & 113)
109		2	*SCREW, Hex Head -(Included with Ref. No. 0320)
110		1	*PULLEY, Mounting Plate -(Included with Ref. No. 0320)
111		1	*SCREW, Flange, Hex Head -(Included with Ref. No. 0320)

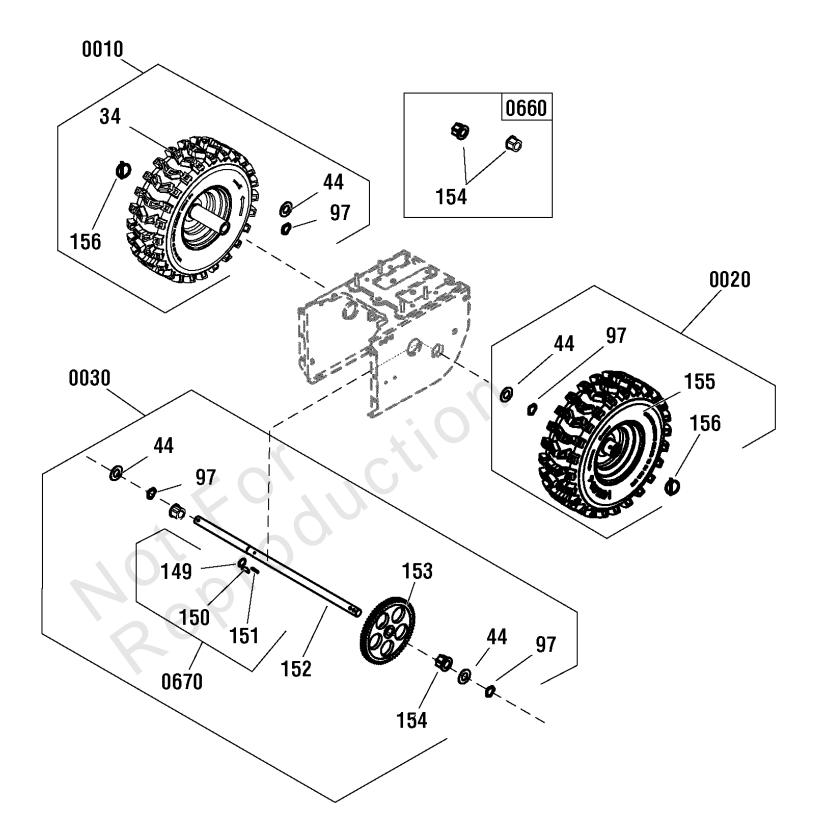
Footnotes:



Transaxle Drive Group

REF NO	PART NO	QTY	DESCRIPTION
112		1	*PULLEY, Cable -(Included with Ref. No. 0320)
113		1	*BOLT -(Included with Ref. No. 0320)
114		1	*BOX, Frame

NotFroduction



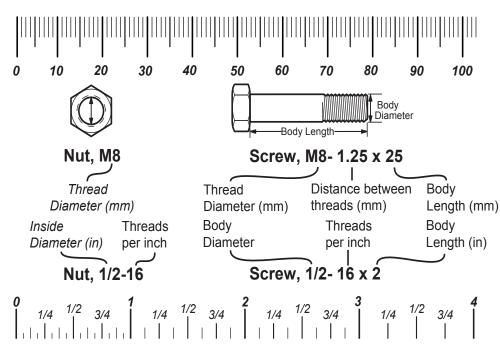
Wheels & Tires Group

REF NO	PART NO	QTY	DESCRIPTION
0010	707534	1	KIT, Wheel & Tire, Right -(Incl. Ref. Nos. 34, 44, 97 & 156)
34		1	*TIRE, Assembly, Right -(Included with Ref. No. 0010)
44		1	*WASHER, Flat -(Included with Ref. No. 0010)
97		1	*GASKET, Corrugated -(Included with Ref. No. 0010)
156		1	*PIN, Klik -(Included with Ref. No. 0010)
0020	707533	1	KIT, Wheel & Tire, Left -(Incl. Ref. Nos. 44, 97, 155 & 156)
44		1	*WASHER, Flat -(Included with Ref. No. 0020)
97		1	*GASKET, Corrugated -(Included with Ref. No. 0020)
155		1	*TIRE, Assembly, Left -(Included with Ref. No. 0020)
156	709530	1	*PIN, Klik -(Included with Ref. No. 0020)
0030	770078	1	KIT, Axle & Sprocket -(Incl. Ref. Nos. 44, 97, 149, 150, 151, 152, 153 & 154)
44		2	*WASHER, Flat -(Included with Ref. No. 0030)
97	1	20	*GASKET, Corrugated -(Included with Ref. No. 0030)
149	×	1	*C-CLIP, Shaft -(Included with Ref. No. 0030 & 0670)
150	70,		*KEY, Woodruff -(Included with Ref. No. 0030 & 0670)
151	6	N I	*PIN, Spring -(Included with Ref. No. 0030 & 0670)
152	R	1	*SHAFT, Drive Wheel -(Included with Ref. No. 0030)
153	*	1	*GEAR,Drive -(Included with Ref. No. 0030)
154		2	*SLEEVE, Axle -(Included with Ref. No. 0030 & 0660)
0660	707532	1	KIT, Axle Sleeve -(Incl. Ref. Nos. 154)
154		2	*SLEEVE, Axle -(Included with Ref. No. 0030 & 0660)
0670	707530	1	KIT, Bearing Hardware, Axle -(Incl. Ref. Nos. 149, 150, & 151)
149		1	*C-CLIP, Shaft -(Included with Ref. No. 0030 & 0670)
150		1	*KEY, Woodruff -(Included with Ref. No. 0030 & 0670)
151		1	*PIN, Spring -(Included with Ref. No. 0030 & 0670)

Hardware Identification & Torque Specifications

FOR S	Torque Specification Chart FOR STANDARD METRIC MACHINE HARDWARE (Tolerance ± 20%)									
Property Class	5.0		8		10		12			
Size Of Hardware	in/lbs ft/lbs	s 5.6 Nm.	Class in/lbs ft/lbs	8.8 Nm.	Class 1 in/lbs ft/lbs	0.9 Nm.	Class in/lbs ft/lbs	12.9 Nm.		
M3	5.88	.56	13.44	1.28	19.2	1.80	22.92	2.15		
M4 M5	13.44 26.4	1.28 2.50	30.72 60.96	2.90 5.75	<i>43.44</i> 5.97	4.10 8.10	<i>52.56</i> 7.15	4.95 9.7		
M6	44.64	4.3	7.3	9.9	10.3	14	12.1	16.5		
M7	5.2	7.1	12.1	16.5	16.9	23	19.9	27		
M8	7.7	10.5	17.7	24	25	34	29	40		
M10	15	21	35	48	50	67	59	81		
M12	26	36	61	83	86.2	117	103	140		
M14	42	58	101	132	136	185	162	220		
M16	64	88	147	200	210	285	250	340		
M18	89	121	202	275	287	390	346	470		
M20	126	171	290	390	405	550	486	660		
M22	169	230	390	530	559	745	656	890		
M24	217	295	497	375	708	960	840	1140		
M27	320	435	733	995	1032	1400	1239	1680		
M30	435	590	995	1350	1401	1900	1681	2280		
M33	590	800	1349	1830	1902	2580	2278	3090		
M36	759	1030	1740	2360	2441	3310	2935	3980		
M39	988	1340	2249	3050	3163	4290	3798	5150		

The guides and ruler furnished below are designed to help you select the appropriate hardware.



Standard Hardware Sizing

When a washer or nut is identified as **1/2**" (M8), this is the *Nominal size*, meaning the *inside diameter* is 1/2 inch (8mm metric thread diameter); if a second number is present it represents the *threads per inch* (distance between threads).

When bolt or capscrew is identified as $1/2 - 16 \times 2^{"}$ (M8 - 1.25 x 50), this means the *Nominal size*, or body diameter is 1/2 inch (8mm metric thread diameter), the second number, 16, represents the *threads per inch, (distance between threads)*. The final number is the body length of the bolt or screw, 2 inches (50mm).

Hardware Grade	No Marks SAE Grade 2		SAE Grade 5		SAE Grade 8	
Size Of Hardware	in/lbs ft/lbs	Nm.	in/lbs ft/lbs	Nm.	in/lbs ft/lbs	Nm.
8-32	19	2.1	30	3.4	41	4.6
8-36	20	2.3	31	3.5	43	4.9
10-24	27	3.1	43	4.9	60	6.8
10-32	31	3.5	49	5.5	68	7.7
1/4-20	66	7.6	8	10.9	12	16.3
1/4-28	76	8.6	10	13.6	14	19.0
5/16-18	11	15.0	17	23.1	25	34.0
5/16-24	12	16.3	19	25.8	29	34.0
3/8-16	20	27.2	30	40.8	45	61.2
3/8-24	23	31.3	35	47.6	50	68.0
7/16-14	30	40.8	50	68.0	70	95.2
7/16-20	35	47.6	55	74.8	80	108.8
1/2-13	50	68.0	75	102.0	110	149.6
1/2-20	55	74.8	90	122.4	120	163.2
9/16-12	65	88.4	110	149.6	150	204.0
9/16-18	75	102.0	120	163.2	170	231.2
5/8-11	90	122.4	150	204.0	220	299.2
5/8-18	100	136	180	244.8	240	326.4
3/4-10	160	217.6	260	353.6	386	525.0
3/4-16	180	244.8	300	408.0	420	571.2
7/8-9	140	190.4	400	544.0	600	816.0
7/8-14	155	210.8	440	598.4	660	897.6
1-8	220	299.2	580	788.8	900	1,244.0
1-12	240	326.4	640	870.4	1,000	1,360.0

Torque Specification Chart

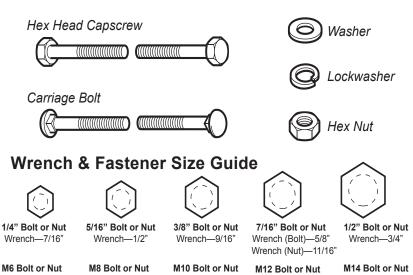
1. These torque values are to be used for all hardware excluding: locknuts, self-tapping screws, thread forming screws, sheet metal screws and socket head setscrews.

- Recommended seating torque values for locknuts:
 a. for prevailing torque locknuts use 65% of grade 5 torques.
 - b. for flange whizlock nuts and screws use 135% of grade 5 torques.
- 3. Unless otherwise noted on assembly drawings, all torque values must meet this specification.

Common Hardware Types

Wrench-13mm

Wrench-10mm



Wrench-17mm

Wrench-19mm

Wrench-22 mm



Free Manuals Download Website <u>http://myh66.com</u> <u>http://usermanuals.us</u> <u>http://www.somanuals.com</u> <u>http://www.4manuals.cc</u> <u>http://www.4manuals.cc</u> <u>http://www.4manuals.cc</u> <u>http://www.4manuals.com</u> <u>http://www.404manual.com</u> <u>http://www.luxmanual.com</u> <u>http://aubethermostatmanual.com</u> Golf course search by state

http://golfingnear.com Email search by domain

http://emailbydomain.com Auto manuals search

http://auto.somanuals.com TV manuals search

http://tv.somanuals.com