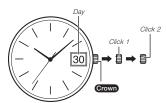
## **Operation Guide 5359/5448**

**CASIO**®

· Your watch may differ somewhat from the one shown in the illustration.



## Crown Operations

Some water-resistant models (100 meters, 200 meters) have a screw-in crown. When you need to perform a crown operation, rotate it towards you to unscrew it. Then pull the crown out. Avoid applying undue force when pulling. The watch loses its water resistance while the crown is unscrewed. After performing a crown operation, fully screw the crown back in.



If your watch has a rotary bezel...
You can rotate the bezel to align its ▼ mark with the minute hand. Then you will be able to tell how much time has elapsed since aligning the ▼ mark.



## **Specifications**

Accuracy: ±20 seconds average per month

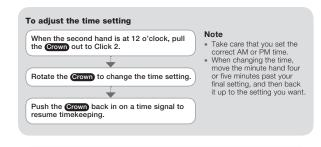
**Battery:** Module 5359: One silver oxide battery (Type: SR916SW) Module 5448: One silver oxide battery (Type: SR920SW)

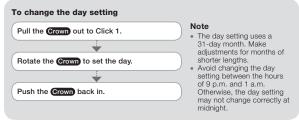
Battery Life: Approximately 3 years

[Module 5359]

Low Battery Indicator: Second hand moves in 2-second increments when power is low.

Specifications are subject to change without notice.





Free Manuals Download Website

http://myh66.com

http://usermanuals.us

http://www.somanuals.com

http://www.4manuals.cc

http://www.manual-lib.com

http://www.404manual.com

http://www.luxmanual.com

http://aubethermostatmanual.com

Golf course search by state

http://golfingnear.com

Email search by domain

http://emailbydomain.com

Auto manuals search

http://auto.somanuals.com

TV manuals search

http://tv.somanuals.com