# User's Guide 5607

## **CASIO**®

ENGLISH

Congratulations upon your selection of this CASIO watch.

### Important!

. This manual provides a brief overview of your watch.

E-1

For a full Operation Guide and Q&A information about this product, go to the

https://world.casio.com/manual/wat/



### Contents

Day

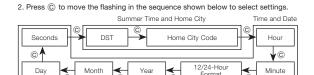
Configuring Home City, Time and Date Settings	E-4
Mode Selection and Operations	E-7
Adjusting the Analog Hand Setting	E-12
0 17 11	- 40

## **Configuring Home City, Time and Date Settings**

• Configure Home City and summer time settings first. After that, configure time and



In the Timekeeping Mode, hold down (a) for at least two seconds until the seconds start to flash. This is the setting mode.



E-4 E-5

### 3. Use $\ensuremath{\mathbb{B}}$ and $\ensuremath{\mathbb{D}}$ to change the selected setting.

Screen	To do this:	Do this:
36	Reset the seconds to 00	Press D.
OFF	Toggle between Daylight Saving Time (ON) and Standard Time (OFF)	Press (D).
TYO	Change the city code	Use (D (East) and (B) (West).
(0:08	Change the hour or minute	Use (D) (+) and (B) (-).
12H	Toggle between 12-hour (12H) and 24-hour (24H) timekeeping	Press (D).
20 (9 <b>6:30</b>	Change the year, month, or day	Use (D) (+) and (B) (-).

4. Press (A) to exit the setting mode.

### • Press © to cycle between modes. Timekeeping Mode © ( © Countdown Timer Mode World Time Mode V © © **A**

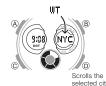
Alarm Mode

E-6

### Timekeeping Mode



### World Time Mode



Holding down (A) for at least two seconds toggle summer time (DST) on and off.

### Alarm Mode



(A) (two seconds): Enters alarm time setting mode.
 (C): Selects hour or minutes.
 (B), (D): Change selected setting.
 (A): Exits setting mode.

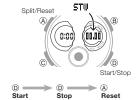
**Mode Selection and Operations** 

Stopwatch Mode

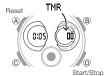
E-8 F-9

# **User's Guide 5607**

### Stopwatch Mode



### Countdown Timer Mode



- (A) (two seconds while start time displayed): Enters start time setting mode.
   (C): Selects hours or minutes.
   (B): (C): Change selected setting.
   (A): Exits setting mode.

### Light

®: Illuminates face.

### **Operation Tone**

Hold down © for at least three seconds to toggle the operation tone between enabled and disabled.

E-10 E-11

### **Adjusting the Analog Hand Setting**

Use the operations below to adjust the analog hands so their setting matches the digital time in the Timekeeping Mode.

• ① (three seconds in Timekeeping Mode): Enters analog



- (a) (interesting mode.

   (b): Advances minute hand 20 seconds.
   (c): (while holding down (b): Locks high-speed hand movement.
   (d): Exits analog hand setting mode.

### **Specifications**

Accuracy at normal temperature: ±30 seconds a month

Accuracy at normal temperature: ±30 seconds a month
Digital Timekeeping: Hour, minutes, seconds, p.m. (PM), month, day, day of the
week
Time format: 12-hour and 24-hour
Calendar system: Full Auto-calendar pre-programmed from the year 2000 to
2099
Other: Home City code (can be assigned one of 48 city codes);
Standard Time/Daylight Saving Time (summer time)
Analog Timekeeping: Hour, minutes (hand moves every 20 seconds)

World Time: 48 cities (29 time zones) and Coordinated Universal Time (UTC) Other: Daylight Saving Time/Standard Time

Alarms: 5 daily alarms (with one snooze alarm); Hourly time signal

Stopwatch:

topwatch: Measuring unit: 1/100 second Measuring capacity: 23:59'59.99" Measuring modes: Elapsed time, split time, two finishes

E-13

Countdown Timer:

Measuring unit: 1 second
Countdown range: 24 hours
Countdown start time setting range: 1 minute to 24 hours (1-minute increments)

Approximately 2 years on type SR726W (assuming alarm operation 20 seconds per day and one illumination operation 1.5 seconds per day)

Frequent use of illumination runs down the battery

Specifications are subject to change without notice.









E-14

### City Code Table

City Code	City	UTC Offset/ GMT Differential
PPG	Pago Pago	-11
HNL	Honolulu	-10
ANC	Anchorage	-9
YVR	Vancouver	-8
LAX	Los Angeles	-0
YEA	Edmonton	-7
DEN	Denver	-/
MEX	Mexico City	-6
CHI	Chicago	0
MIA	Miami	
YTO	Toronto	-5
NYC	New York	
SCL	Santiago	-4
YHZ	Halifax	
YYT	St. John's	-3.5

City Code	City	UTC Offset/ GMT Differential		
RIO	Rio De Janeiro	-3		
RAI	Praia	-1		
UTC				
LIS	Lisbon	0		
LON	London	]		
MAD	Madrid			
PAR	Paris	+1		
ROM	Rome			
BER	Berlin			
STO	Stockholm			
ATH	Athens			
CAI	Cairo	+2		
JRS	Jerusalem			
MOW	Moscow	+3		
JED	Jeddah	+3		
THR	Tehran	+3.5		

City Code	City	UTC Offset/ GMT Differentia	
DXB	Dubai	+4	
KBL	Kabul	+4.5	
KHI	Karachi	+5	
DEL	Delhi	+5.5	
DAC	Dhaka	+6	
RGN	Yangon	+6.5	
BKK	Bangkok	+7	
SIN	Singapore		
HKG	Hong Kong	+8	
BJS	Beijing		
TPE	Taipei		
SEL	Seoul	+9	
TYO	Tokyo		
ADL	Adelaide	+9.5	
GUM	Guam	+10	
SYD	Sydney		
NOU	Noumea	+11	
WLG	Wellington	+12	

- This table shows the city codes of this watch (As of July 2018).
  The rules governing global times (UTC offset and GMT differential) and summer time are determined by each individual country.

L-2

L-3

Free Manuals Download Website

http://myh66.com

http://usermanuals.us

http://www.somanuals.com

http://www.4manuals.cc

http://www.manual-lib.com

http://www.404manual.com

http://www.luxmanual.com

http://aubethermostatmanual.com

Golf course search by state

http://golfingnear.com

Email search by domain

http://emailbydomain.com

Auto manuals search

http://auto.somanuals.com

TV manuals search

http://tv.somanuals.com