XXX-B 2. Rer bloc GENERAL DESCRIPTION 3. Rer

The ARO diaphragm pump cycle sensor kits provide a closed contact output each time the pump completes a cycle. This signal may be used to record cycles for maintenance purposes or batching if the discharge volume of each complete cycle is known.

CYCLE SENSOR KITS

1/2" - PD05A-XXX-XXX-B, PD05P-XXX-XXX-B and PD05R-XXX-

67386 can be used on the following diaphragm pumps:

Some parts of the pump must be replaced with those included in the kits to enable the activation of the switch.

OPERATION

Maximum Operating Voltage - 200 V DC.

Switching Current - 0.5 Amps

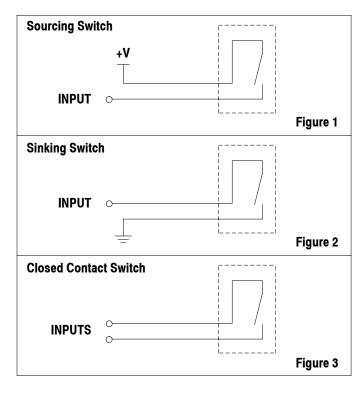
3/8" - PD03P-XXX-XXX

Once the kit is installed in the pump, it may be interfaced with a control device in the following ways:

As a SOURCING switch (see figure 1) for use with PLC's.

As a SINKING switch (see figure 2) for use with PLC's.

As a closed contact switch (see figure 3) for use with meters.



 INGERSOLL RAND COMPANY LTD

 209 NORTH MAIN STREET – BRYAN, OHIO 43506

 ③ (800) 495-0276 • FAX(800) 892-6276
 © 2010

 ccn 15257850

 www.ingersollrandproducts.com

OPERATOR'S MANUAL

INCLUDING: OPERATION, INSTALLATION & MAINTENANCE

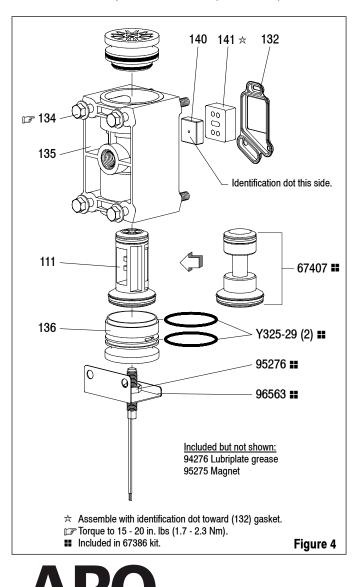
Refer to figure 4.

CYCLE SENSOR KITS (CLOSED ELECTRICAL CONTACT TYPE) FOR 3/8" & 1/2" DIAPHRAGM PUMPS

1. Remove (134) bolts from the major valve and remove (135) valve block.

67386 SENSOR INSTALLATION

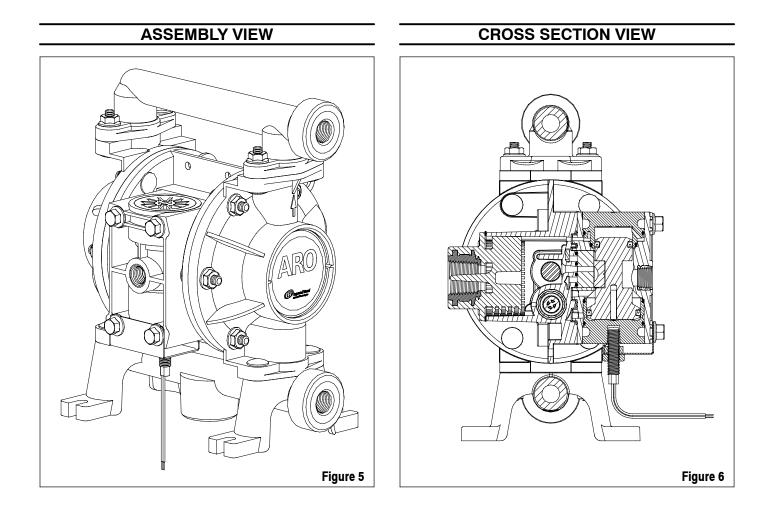
- 2. Remove (141) valve plate and (140) valve insert from the valve block.
- Remove (136) plug and (111) spool. Assemble 67407 spool and (136) plug into valve block. NOTE: Apply Lubriplate (94276) to all "O" rings, "U" cups and mating parts.
- 4. Replace (140) valve insert and (141) valve plate in valve block. NOTE: Assemble (140) valve insert with "dished" side toward (141) valve plate.
- Assemble 96563 adapter (with 95276 sensor attached) to valve block. Attach (135) valve block to (101) motor body, using (134) bolts. NOTE: Torque to 15 - 20 in. lbs (1.7 - 2.3 Nm).



Ingersoll Rand



RELEASED: 3-28-06 REVISED: 8-2-10 (REV. 03)





Free Manuals Download Website <u>http://myh66.com</u> <u>http://usermanuals.us</u> <u>http://www.somanuals.com</u> <u>http://www.4manuals.cc</u> <u>http://www.4manuals.cc</u> <u>http://www.4manuals.cc</u> <u>http://www.4manuals.com</u> <u>http://www.404manual.com</u> <u>http://www.luxmanual.com</u> <u>http://aubethermostatmanual.com</u> Golf course search by state

http://golfingnear.com Email search by domain

http://emailbydomain.com Auto manuals search

http://auto.somanuals.com TV manuals search

http://tv.somanuals.com