OPERATOR'S MANUAL

INCLUDING: SPECIFICATIONS, SERVICE KITS, GENERAL INFORMATION, TROUBLESHOOTING. INCLUDE MANUALS: 66523-B Air Motor (pn 97999-868), 66300-XXX Lower Pump End (pn 97999-646) & S-632 General Information Manual (pn 97999-624).

RELEASED: 1-14-00 REVISED: 6-1-10 (REV. D)

650883-XXX-B

8" AIR MOTOR 40:1 RATIO 6" STROKE

650883-XXX-B TWO-BALL PUMP SERIES 300 Series Stainless Steel

READ THIS MANUAL CAREFULLY BEFORE INSTALLING, OPERATING OR SERVICING THIS EQUIPMENT.

It is the responsibility of the employer to place this information in the hands of the operator. Keep for future reference.

SERVICE KITS

- Use only genuine ARO[®] replacement parts to assure compatible pressure rating and longest service life.
- 66614 for repair of air motor section.
- **637305-XX3** for repair of lower pump end. Refer to the chart on page 2 for description of -XXX options.

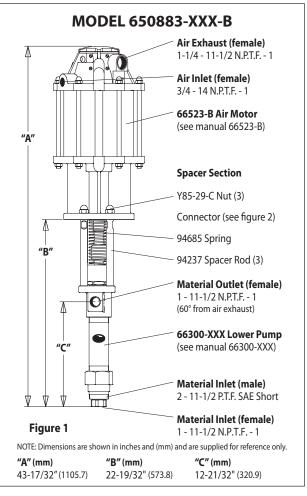
SPECIFICATIONS

Model Series (refer to option chart) Pump Type	650883-XXX-B Air Operated, Two-Ball Double Acting Pump
Ratio	40:1
Air Motor	66523-B
Motor Repair Kit	66614
Motor Diameter	8" (20.3 cm)
Stroke (double acting)	6″ (15.2 cm)
Air Inlet (female)	3/4 - 14 N.P.T.F 1
Air Exhaust (female)	1-1/4 - 11-1/2 N.P.T.F 1
Lower Pump End Series	66300-XXX
Lower Pump Repair Kit	637305-XX3
Material Inlet (female)	1 - 11-1/2 N.P.T.F 1
(male)	2 - 11-1/2 P.T.F. SAE short
Material Outlet (female)	1 - 11-1/2 N.P.T.F 1
Weight	68.1 lbs (30.9 kgs)

PUMP PERFORMANCE

Air Inlet Pressure Range 30 - 120 p.s.i.g. (2.1 - 8.3 bar)	
Fluid Pressure Range 1200 - 4967 p.s.i.g. (82.2 - 342.6 bar)	
Maximum Rec'd Cycles / Minute 70	
Displacement In. ³ Per Cycle 14.4	
Volume / Cycle	
Cycles Per Gallon 16	
Flow @ 70 Cycles / Minute 4.4 g.p.m. (16.5 l.p.m.)	
Noise Level @ 60 p.s.i 40 c.p.m 89.8 db(A) ①	
Accessories Available	
67187-1 Mounting Post	
92460 Silencer	

① The pump sound pressure level has been updated to an Equivalent Continuous Sound Level (LAeq) to meet the intent of ANSI S1.13-1971, CAGI-PNEUROP S5.1 using four microphone locations.



IMPORTANT

This is one of four documents which support the pump. Replacement copies of these forms are available upon request. **650883-XXX-B** Model Operator's Manual (pn 97999-873)

- □ **S-632** General Information Industrial Piston Pumps (pn 97999-624)
- **66300-XXX** Lower Pump End Operator's Manual (pn 97999-646)
- G6523-B Air Motor Operator's Manual (pn 97999-868)

 INGERSOLL RAND COMPANY LTD

 209 NORTH MAIN STREET – BRYAN, OHIO 43506

 ① (800) 495-0276 • FAX(800) 892-6276

 ② (800) 495-0276 • FAX(800) 892-6276

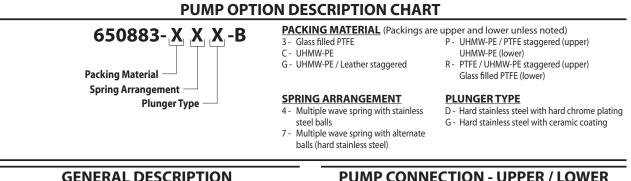
 www.ingersollrandproducts.com





PUMP DATA

Download from Www.Somanuals.com. All Manuals Search And Download.

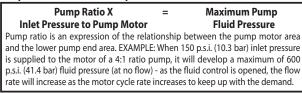


GENERAL DESCRIPTION

The two-ball pumps are primarily designed for the pumping of medium viscosity fluids. Stainless steel construction offers compatibility with a wide range of fluids. The two-ball design provides better priming of the lower foot valve. The double acting feature is standard in all ARO industrial pumps. Material is delivered to the pump discharge outlet on both the up and down stroke.

The motor is connected to the lower pump end by a spacer section. This allows for lubrication of the upper packing gland and prevents motor contamination because of normal wear and eventual leakage through the material packing gland. Be sure the solvent cup is adequately filled with lubricant to protect the upper packings and insure longest service life.

WARNING HAZARDOUS PRESSURE. Do not exceed maximum operating pressure of 4967 p.s.i. (342.6 bar) at 120 p.s.i. (8.3 bar) inlet air pressure.



WARNING Refer to general information sheet for additional safety precautions and important information.

NOTICE: Thermal expansion can occur when the fluid in the material lines is exposed to elevated temperatures. Example: Material lines located in a non-insulated roof area can warm due to sunlight. Install a pressure relief valve in the pumping system.

Replacement warning label (pn 92325) is available upon request.

TROUBLE SHOOTING

Pump problems can occur in either the air motor section or the lower pump end section. Use these basic guidelines to help determine which section is affected.

Pump will not cycle.

- Be certain to first check for non-pump problems including kinked, restrictive or plugged inlet / outlet hose or dispensing device. Depressurize the pump system and clean out any obstructions in the inlet / outlet material lines.
- Refer to the motor manual for trouble shooting if the pump does not cycle and / or air leaks from the air motor.
- Damaged motor. Service the motor.

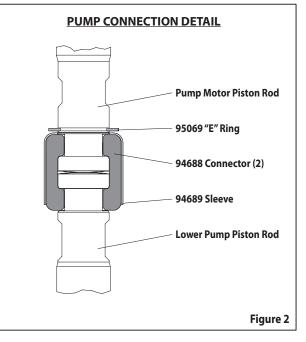
Pump cycles but does not deliver material.

Refer to the lower pump end manual for further trouble shooting.

PUMP CONNECTION - UPPER / LOWER

NOTE: All threads are right hand.

- Lay the pump assembly on a work bench. 1.
- Remove the three (Y85-29-C) nuts from the three spacer rods 2. (see figure 1).
- 3. Pull the air motor from the lower pump end until the motor piston rod is in the "down" position and the lower pump end rod is in the "up" position.
- Using e-ring pliers, slide the "e" ring up far enough to allow the 4. sleeve to move upward and release the two connectors (see figure 2).



REASSEMBLY

- 1. Align the pump motor with the lower pump end. Position the air inlet of the motor 45° from the material outlet.
- 2. Install the two connectors (94688) and retain with the sleeve (94689). Slide the "e" ring (95069) back into position.
- Reinstall the spacer rods to the pump motor. 3.
- 4. Bring the motor and lower pump together and retain with three (Y85-29-C) nuts.

(IR) Ingersoll Rand

ARO[®] is a registered trademark of Ingersoll-Rand

Page 2 of 2

Download from Www.Somanuals.com. All Manuals Search And Download.

Free Manuals Download Website <u>http://myh66.com</u> <u>http://usermanuals.us</u> <u>http://www.somanuals.com</u> <u>http://www.4manuals.cc</u> <u>http://www.4manuals.cc</u> <u>http://www.4manuals.cc</u> <u>http://www.4manuals.com</u> <u>http://www.404manual.com</u> <u>http://www.luxmanual.com</u> <u>http://aubethermostatmanual.com</u> Golf course search by state

http://golfingnear.com Email search by domain

http://emailbydomain.com Auto manuals search

http://auto.somanuals.com TV manuals search

http://tv.somanuals.com