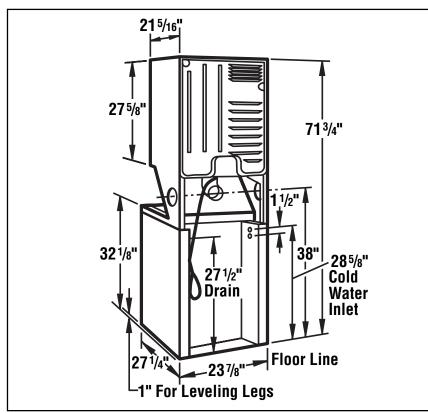




TrimFit[™]—240/208 Volt

Electric 26-88752 – White on White 26-88754 – Almond on Almond Gas 26-98752 – White on White

- 24 inches wide
- 1.5 cu. ft. Washer, 2-speed
- 9 wash cycles
- Dual-Action[®] agitator
- \Box 3.4 cu. ft. Dryer
- \Box 7 drying cycles, 4 temperatures
- □ Auto Dry



See written warranty or your Account Manager for details

White on White – 26-88752 Almond on Almond – 26-88754 White on White – 26-98752

	^			c	
- F	A	U	R	5	

Electric Dryer: White on White	
Almond on Almond	26-88754
Gas Dryer: White on White	26-98752†
Washer Features	
Basket Volume (Cu. Ft.)	1.5
Number of Speeds	2
Cycle Selections:	9
Heavy Duty	•
Permanent Press	•**
Knit/Delicate	
Soak	
Pre-Wash	Manual
Wash/Rinse Temperatures	4
Water Level Selections	Variable
Dual-Action [®] Agitator	
Self-Cleaning Lint Filter	
Basket Construction	Spreckle/Porc
Leveling Legs	4
Motor H.P.	1/2
Dryer Features	
Capacity (Cu. Ft.)	3.4
Cycle Selections:	7
Perm Press/Normal/Regular	
Knit/Delicate	
Timed Dry	
Touch-Up	
Air Dry	
Temperature Selections	4
Adjustable End-of-Cycle Signal	
Auto Dry	
Push/Turn-to-Start Button	
Internal Lint Filter	
180 Degree Side Swing Door	
White Epoxy-Coated Drum	
Interior Finish	
Motor H.P.	1/4
Venting	4-Way
4-Way Venting Kit	22-279823
Shipping Weight (Approx. Lbs.)	276
Washer/Electric Dryer:	
Voltage	240
Watts	3,000
Hz/Amps (Breaker/Fuse Size)	60/30
Power Cord	Not Included
Washer/Gas Dryer:	
BTU/120 Voltage	10,500
Volts/Hz/Amps	120/60/20
L.P. Gas Conversion Kit	26-49573
	20 10010
Warranty	
Full 1-Year Warranty – Machanical and Electrical Parts	
Mechanical and Electrical Parts	In Home
*3 Selections - Super, Regular and	
**3 Selections - Regular, Gentle and	Snort = Porcelain

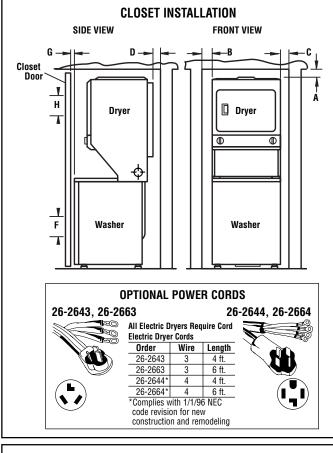




See reverse side for additional information

24" TRIMFIT™ LAUNDRY CENTER

White on White – 26-88752 Almond on Almond – 26-88754 White on White – 26-98752



MINIMUM SPACING IN INCHES

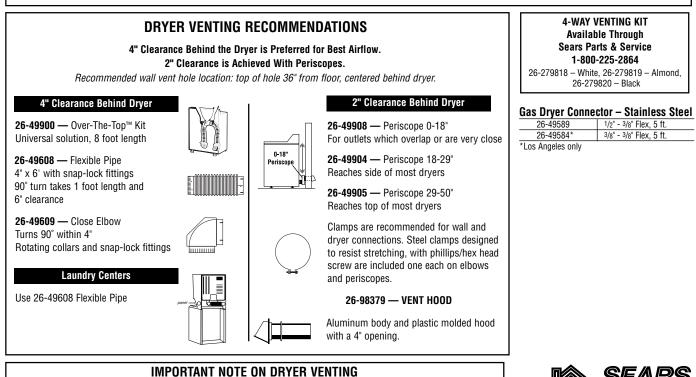
RECESSED Installation	A	В	C	D	F	G	н
INSIDE Vent	4	0	4	1			
OUTSIDE Vent	1	0	0	1			
CLOSET INSTALLATION	A	В	C	D	F	G	Н
OUTSIDE Vent	1	0	0	1	60 SQ. IN.	1	60 SQ. IN.

When the Laundry Center is installed in other than the recessed and closet type of installation shown, minimum dimensions indicated must be observed.

To prevent large amounts of lint and moisture from accumulating and to maintain drying efficiency, this appliance must be vented outdoors.

VENTING INFORMATION

	VEN	T HOOD T		
NUMBER OF 90° Turns	₽₽ 4"	1 4"		
0	36 ft.	34 ft.	29 ft.	MAXIMUM LENGTH
1	26 ft.	24 ft.	20 ft.	OF 4" DIAMETER RIGID
2	16 ft.	14 ft.	12 ft.	HEAVY METAL VENT
0	22 ft.	21 ft.	16 ft.	MAXIMUM LENGTH
1	16 ft.	15 ft.	10 ft.	OF 4" DIAMETER FLEXIBLE
2	8 ft.	7 ft.	2 ft.	METAL VENT



Do not use non-metal flexible duct. When installing the venting system, do not exceed the specified length for the vent duct. Venting systems which are longer than specified will accumulate lint, increase drying time and energy use and shorten the life of the dryer.



Because of our continuous program of product improvement, Sears reserves the right to change models and specifications without notice. Consult installation instructions packed with the product for final dimensional data.

Free Manuals Download Website <u>http://myh66.com</u> <u>http://usermanuals.us</u> <u>http://www.somanuals.com</u> <u>http://www.4manuals.cc</u> <u>http://www.4manuals.cc</u> <u>http://www.4manuals.cc</u> <u>http://www.4manuals.com</u> <u>http://www.404manual.com</u> <u>http://www.luxmanual.com</u> <u>http://aubethermostatmanual.com</u> Golf course search by state

http://golfingnear.com Email search by domain

http://emailbydomain.com Auto manuals search

http://auto.somanuals.com TV manuals search

http://tv.somanuals.com