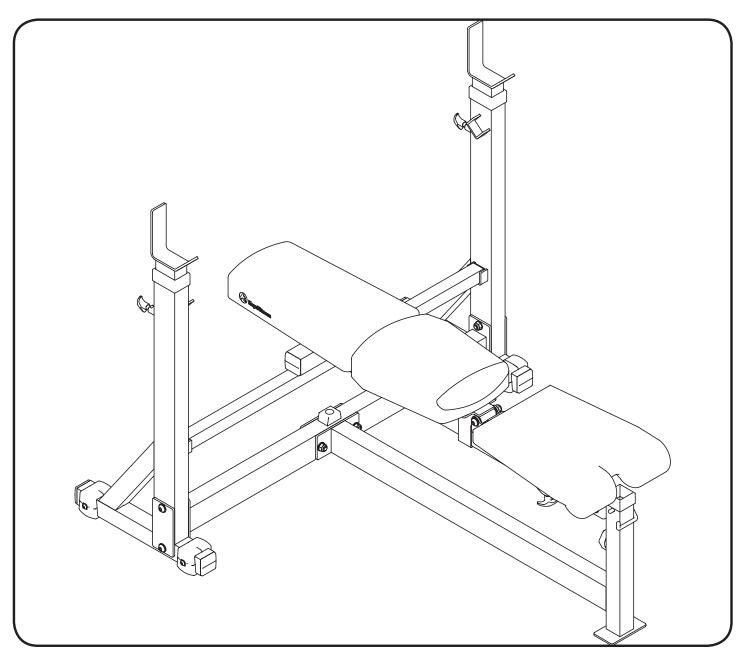


Owner's Manual

OLYMPIC BENCH



215-00121 10/06 Rev A



Table Of Contents



Before You Start	3	
Important Safety Information	4	
Assembly	5-10	
Parts List	11	
Exploded View	12	
Warranty Information	13	

Before You Start





THANK YOU for making this unit a part of your exercise program. Keys Fitness assures the very best in value, appearance, durability **KeysFitness** and biomechanics.

This manual will guide you through the assembly process. If at any time you are having trouble with the assembly or use of this product, then please contact us at our Keys Fitness Help line. We have trained service technicians on site to take care of you, our valued customer.

REGISTRATION CARD

To avoid unnecessary delays in warranty parts and to insure that a permanent record of your purchase is on file with our company, be sure to send in the warranty registration card or register on-line at www.keysfitness.com within 10 days of purchase.

KEYS FITNESS SERIES

MODEL: KF-OB OUESTIONS? CALL 1-888-340-0482 Monday-Friday 8:30-5:30 Central Time

When calling please have the following product information available:

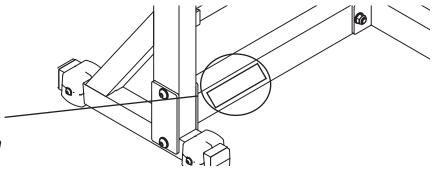
Model Name:

Date Mfg.:

PO #:

Serial #:

Model Name Decal Location



Important Safety Information



Prior to assembly, remove components from the box and verify that all the listed parts were supplied.

NOTE: Hand tighten bolts and nylon nuts until machine is fully assembled.

! CAUTION

Read all precautions and instructions in this manual before using this equipment.

WARNING!

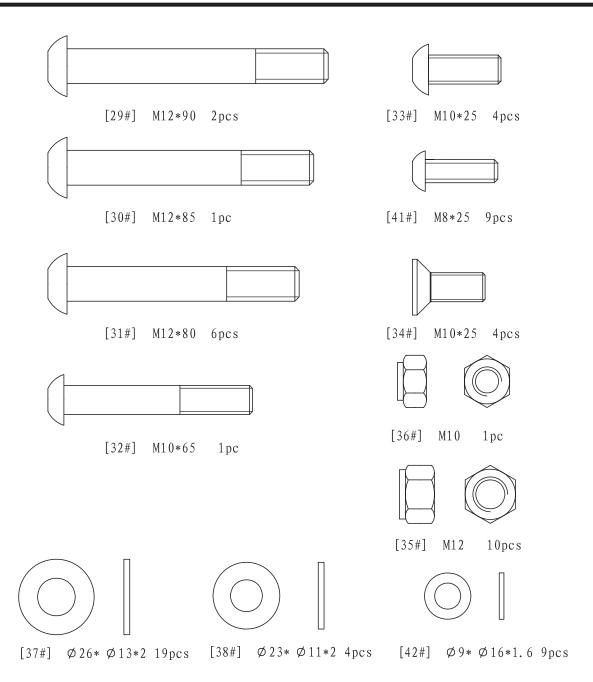
Before using this unit or starting any exercise program, consult your physician. This is especially important for persons over the age of 35 and/or persons with pre-existing health problems. Keys Fitness Products LP assumes no responsibility for personal injury or property damage sustained by or through the use of this product.

It is the owner's responsibility to ensure that all users of this unit have read the Owner's Manual and are familiar with safety information and precautions.

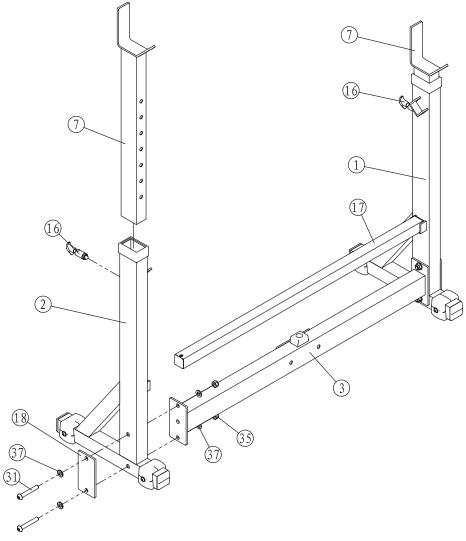
SAFETY PRECAUTIONS

- This unit should only be used on a level surface and is intended for indoor use only. Keys Fitness recommends an equipment mat be placed under the unit to protect the floor or carpet and for easier cleaning.
- Wear comfortable, good-quality walking or running shoes and appropriate clothing. Do not use this unit with bare feet, sandals, socks or stockings!
- Always examine your unit before using to ensure all parts are in working order.
- Do not leave children unsupervised near or on the unit.
- Service to your unit should only be performed by an authorized service representative, unless authorized and/or instructed by a Keys Fitness technician. Failure to follow these instructions will void the warranty.









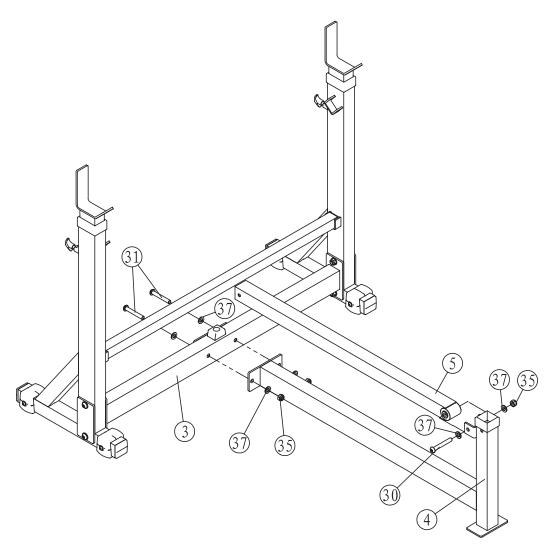
STEP 1

Connect Cross Frame (3) to Left and Right Uprights (1 and 2) using Bolts (31), Washers (37), Square Plate (18) and Nylon Nuts (35).

Slide Support Bar (17) into holders in Left and Right Uprights.

Insert Adjustable Weight Supports (7) into Left and Right Uprights. Secure with Short Pop Pins (16).



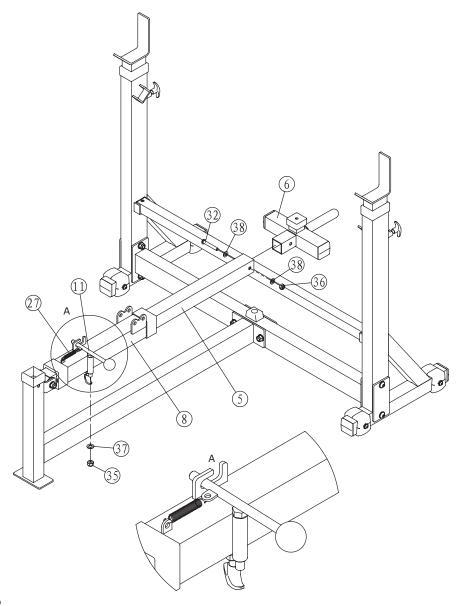


STEP 2

Connect Main Frame (4) to Cross Frame (3) using Bolts (31), Washers (37) and Nylon Nuts (35).

Connect Guide Frame (5) to top of Main Frame (4) using Bolt (30), Washers (37) and Nylon Nut (35).



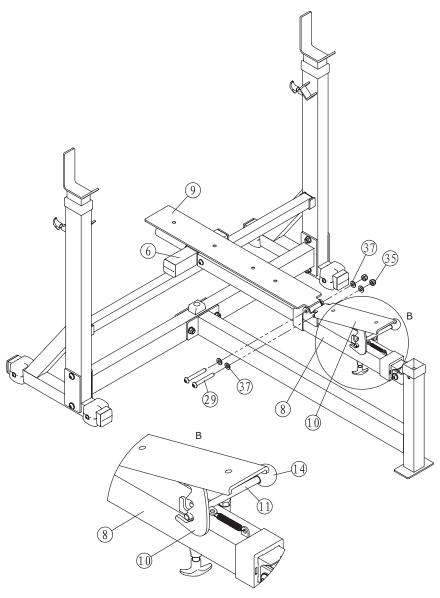


STEP 3

CARRIAGE ASSEMBLY (A): Slide Adjustable Pin (11) down into Carriage (8) and secure with Washer (37) and Nylon Nut (35). Connect Spring (27) to Adjustable Pin (11) and Carriage (8).

Connect Decline Handle (6) to Guide Frame (5) using Bolt (32), Washers (38) and Nylon Nut (36).



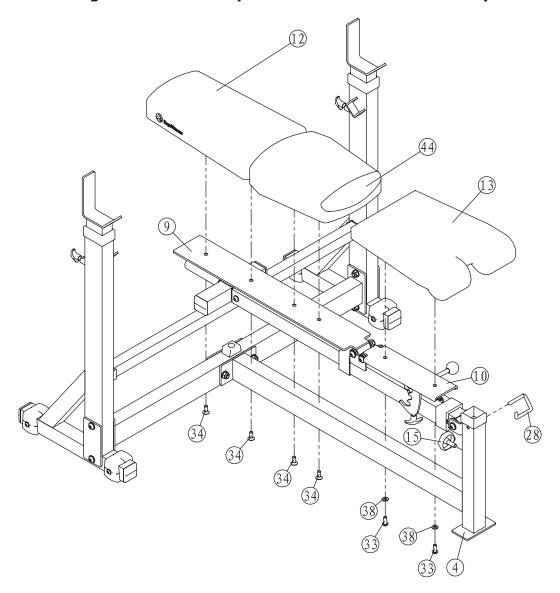


STEP 4

CARRIAGE ASSEMBLY (B): Connect Seat Support (10) to Carriage (8) with Bolt (29), Washers (37) and Nylon Nut (35).

Connect Back Pad Support (9) to Carriage (8) with Bolt (29), Washers (37) and Nylon Nut (35).





STEP 5

Connect Back Pad (12) to Back Pad Support (9) using Screws (34).

Connect Lower Back Pad (44) to Back Pad Support (9) using Screws (34).

Connect Seat Pad (13) to Seat Support (10) using Bolts (33) and Washers (38).

Insert L Pin (28) and screw in Knob (15) into front of unit - both (28) and (15) are used to secure attachments.

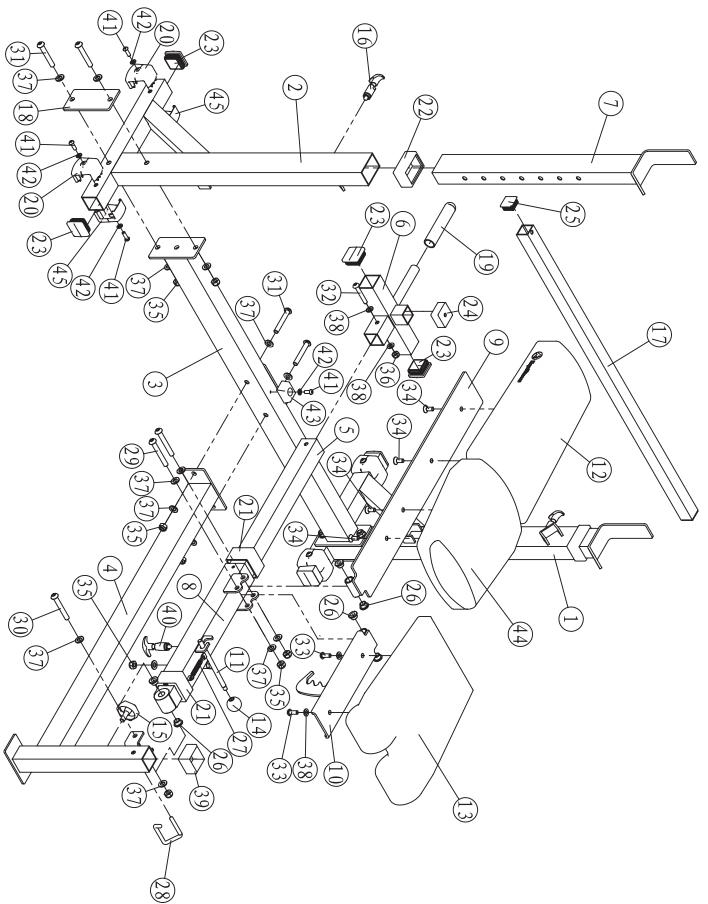


KF-OB Parts List Rev A

KF-OB Parts List Rev A			
Ref #	Part #	Description	Qty
1	223-00967	UPRIGHT, RIGHT KF-OB	1
2	223-00968	UPRIGHT, LEFT KF-OB	1
3	223-00970	CROSS FRAME, KF-OB	1
4	223-00969	MAIN FRAME, KF-OB	1
5	223-00971	GUIDE FRAME, KF-OB	1
6	219-00492	DECLINE HANDLE, KF-OB	1
7	223-00972	ADJUSTABLE WEIGHT SUPPORT, KF-OB	2
8	223-00973	CARRIAGE, KF-OB	1
9	223-00974	SUPPORT, BACK PAD KF-OB	1
10	223-00974	SUPPORT, BACK PAD KF-OB	1
11	210-00015	ADJ PIN FOR SEAT	1
12	228-00221	BACK PAD, UPPER KF-OB	1
13		SEAT PAD, KF-OB	1
14		BALL HEAD, KF-OB	1
15	210-00022	•	1
16	210-00021	POP PIN	2
17		SUPPORT BAR, KF-OB	1
18	219-00493	•	2
19	206-00103	LAT BAR GRIP - KPS	1
20		FOOT CAP, RIGHT 50.8 KF SERIES	4
21		PLASTIC SLEEVE, 63.5X50.8	2
22		PLASTIC SLEEVE 50.8*76.2	2
23	206-00391		6
24		END CAP KPS-OB	1
25	206-00182		2
26	202-00023		6
27	202-00118	SPRING	1
28	210-00146	U PIN, KPS-HCL, KPS-LEGA, KPS-OB	1
29	202-00685		2
30	202-00686		1
31	202-00687	,	6
32	202-00640	SCREW, M12X80 BUTTON HEAD SOCKET CAP	1
33	202-00665	SCREW, BUTTON HEAD SOCKET CAP M10X65	2
34	202-00688		4
35	202-00092	,	10
36	202-00091	•	1
37	202-00222		19
38	202-00223	•	4
39	206-00114	PLASTIC SLEEVE, 50.8x44.5	1
40	210-00034	LONG POP PIN, KPS-OB/KPS-1800	1
41	202-00636	SCREW, M8X25 BUTTON HEAD SOCKET CAP	9
42	202-00030	WASHER, 9X16X1.6	9
43	206-00022	RUBBER BUMPER KPS-OB #43	1
44	228-00223		1
45	206-00393	FOOT CAP, LEFT 50.8 KF SERIES	4
#	202-00689	•	1
77	202-00009	DOLI I ACIV, IVI OD	1

Exploded View







KEYS FITNESS PRODUCTS, L.P. LIFETIME WARRANTY



This Warranty applies in the United States and Canada to products manufactured or distributed by Keys Fitness Products, LP ("Keys") under the KEYS brand name. The warranty is non-transferable and valid only to the original purchaser.

Keys warrants that the Product you have purchased for non-commercial, personal, family, or household use from Keys or from an authorized Keys reseller is free from defects in materials or workmanship under normal use during the warranty period. Your sales receipt, showing the date of purchase of the Product, is your proof of purchase. This warranty only extends to you, the original

purchaser. It is not transferable to anyone who subsequently purchases or acquires the Product from you. This Warranty becomes VALID ONLY if the product is purchased through a Keys Fitness authorized dealer unless otherwise authorized by Keys Fitness in writing and must be assembled / installed according to the instructions included with the Product.

In a light institutional setting, Keys will extend a one year limited warranty to the original purchaser.

During the warranty period Keys will repair or replace (at Keys' option) the product if it becomes defective, malfunctions, or otherwise fails to conform with this Warranty under normal use. In repairing the Product, Keys may replace defective parts with new or, at the option of Keys, serviceable used parts that are equivalent to new parts in performance. All exchanged parts and Products replaced under this warranty will become the property of Keys. Keys reserves the right to change manufacturers of any part to cover any existing warranty.

This warranty DOES NOT COVER shipping charges, export taxes, custom duties and taxes, or any other charges associated with transportation of the parts or Product. To obtain warranty service, you must contact a Keys authorized retailer, service technician or Keys Fitness at our phone number located in this manual. Any parts determined to be defective must be returned to Keys to obtain warranty service. You must prepay any shipping charges, export taxes, custom duties and taxes, or any other charges associated with transportation of the parts or Product. In addition, you are responsible for insuring any parts or Product shipped or returned. You assume the risk of loss during shipment. You must present Keys with proof-of-purchase documents (including the date of purchase). Any evidence of alteration, erasure or forgery of proof-of-purchase documents will be cause to void this Warranty.

This Warranty does not extend to any product not purchased from Keys or from an authorized Keys reseller. This Limited Warranty does not extend to any Product that has been damaged or rendered defective; (a) as a result of accident, misuse, or abuse; (b) by the use of parts not manufactured or sold by Keys; (c) by modification of the Product: (d) operation on incorrect power supplies; or (e) as a result of service by anyone other than Keys, or an authorized Keys warranty service provider. Product on which the serial number has been defaced or removed is not eligible for warranty service. Should any Product submitted for warranty service be found ineligible, an estimate of repair cost will be furnished and the repair will be made if requested by you upon Keys' receipt of payment or acceptable arrangements for payment.

EXCEPT AS EXPRESSLY SET FORTH IN THIS WARRANTY, KEYS MAKES NO OTHER WARRANTIES, EXPRESSED OR IMPLIED, INCLUDING ANY IMPLIED WARRANTIES OF MERCHANTABILITY AND FITNESS FOR A PARTICULAR PURPOSE. KEYS EXPRESSLY DISCLAIMS ALL WARRANTIES NOT STATED IN THIS LIMITED WARRANTY. ANY IMPLIED WARRANTIES THAT MAY BE IMPOSED BY LAW ARE LIMITED TO THE TERMS OF THIS LIMITED WARRANTY. NEITHER KEYS NOR ANY OF ITS AFFILIATES SHALL BE RESPONSIBLE FOR INCIDENTAL OR CONSEQUENTIAL DAMAGES. SOME STATES DO NOT ALLOW LIMITATIONS ON HOW LONG AN IMPLIED WARRANTY LASTS OR THE EXCLUSION OR LIMITATION OF INCIDENTAL OR CONSEQUENTIAL DAMAGES, SO THE ABOVE LIMITATIONS OR EXCLUSION MAY NOT APPLY TO YOU. This Limited Warranty gives you specific legal rights and you may also have other rights that may vary from state to state. This is the only express warranty applicable to Keys-branded products. Keys neither assumes nor authorizes anyone to assume for it any other express warranty.

PLEASE SEND IN THE INCLUDED WARRANTY CARD OR REGISTER ON-LINE AT www.keysfitness.com WITHIN TEN (10) DAYS OF PURCHASE TO REGISTER YOUR UNIT WITH KEYS FITNESS PRODUCTS, LP. MAIL WARRANTY CARD TO: KEYS FITNESS PRODUCTS, PO BOX 551239, DALLAS, TX 75355



Keys Fitness Products, L.P.
4009 Distribution Drive, Suite 250
Garland, Texas 75041
Customer Service: 1-888-340-0482

Free Manuals Download Website

http://myh66.com

http://usermanuals.us

http://www.somanuals.com

http://www.4manuals.cc

http://www.manual-lib.com

http://www.404manual.com

http://www.luxmanual.com

http://aubethermostatmanual.com

Golf course search by state

http://golfingnear.com

Email search by domain

http://emailbydomain.com

Auto manuals search

http://auto.somanuals.com

TV manuals search

http://tv.somanuals.com