

#### STANDARD FEATURES

**TANDEM COMPRESSORS -** Scroll with a suction gas cooled motor, vibration isolators, thermal overloads, manual reset high-pressure switch and pump down low-pressure switch.

**REFRIGERATION SYSTEM -** Dual R-407C refrigeration circuits each including liquid line filter dryers, refrigerant sight glass with moisture indicator, electronic control valve, adjustable externally equalized expansion valves and liquid line solenoid valves.

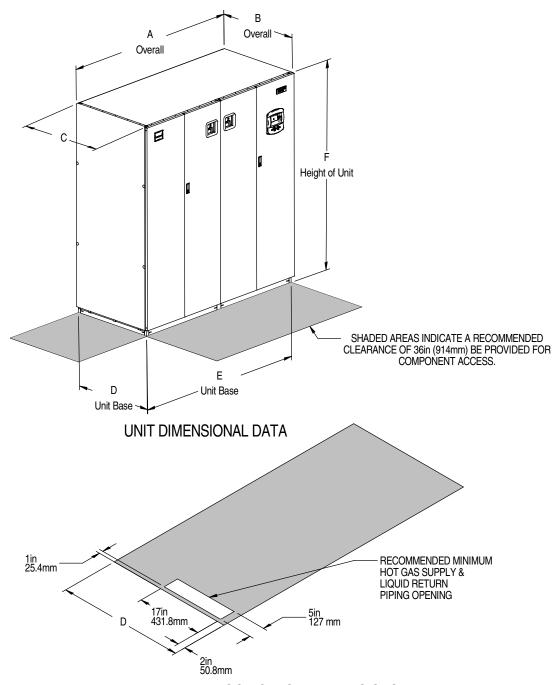
**HEAT EXCHANGER** - Brazed plate design with interwoven circuiting constructed of stainless steel plates, copper brazed.

PUMPS - Centrifugal type. Uses R-134a.

**STANDARD CONTROL PROCESSOR -** The standard control system is microprocessor-based with an external LCD numerical display to allow observation of specified settable functions. Normal operating conditions are indicated on the LCD display panel, which is mounted to the unit. The control system also monitors unit operation and activates an alarm when any of the specified factory preset conditions are exceeded.

**CABINET AND FRAME -** Custom powder painted steel panels. A hinged control access panel opens to a second front panel, which is a protected enclosure for all high voltage components. Frame is constructed of 14 gauge heli-arc welded tubular steel and painted using an auto-deposition coating system.

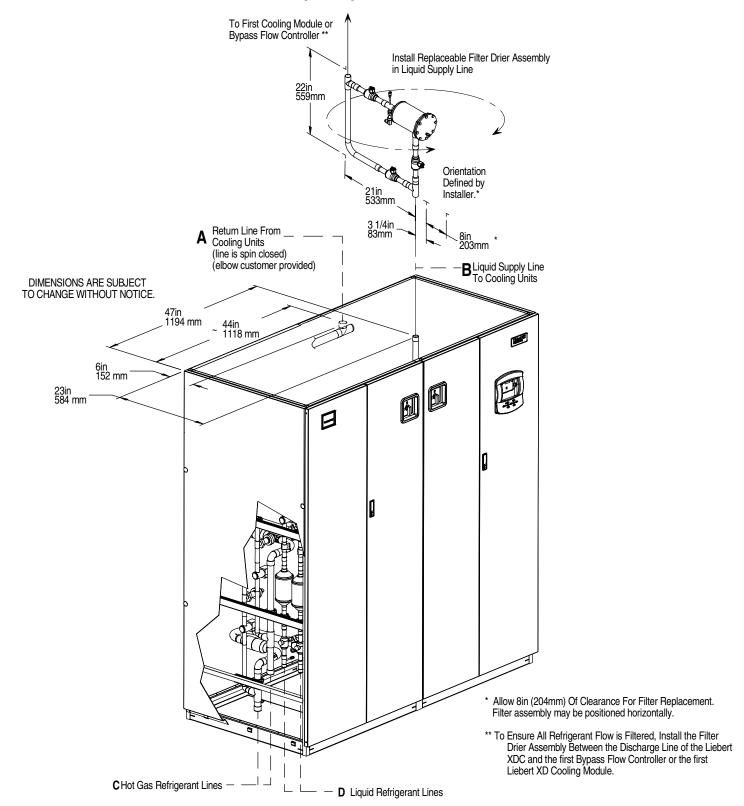
CANBUS ISOLATOR - Electrically isolates external CANBUS from internal CANBUS. Allows for greater total length of external CANBUS cables.



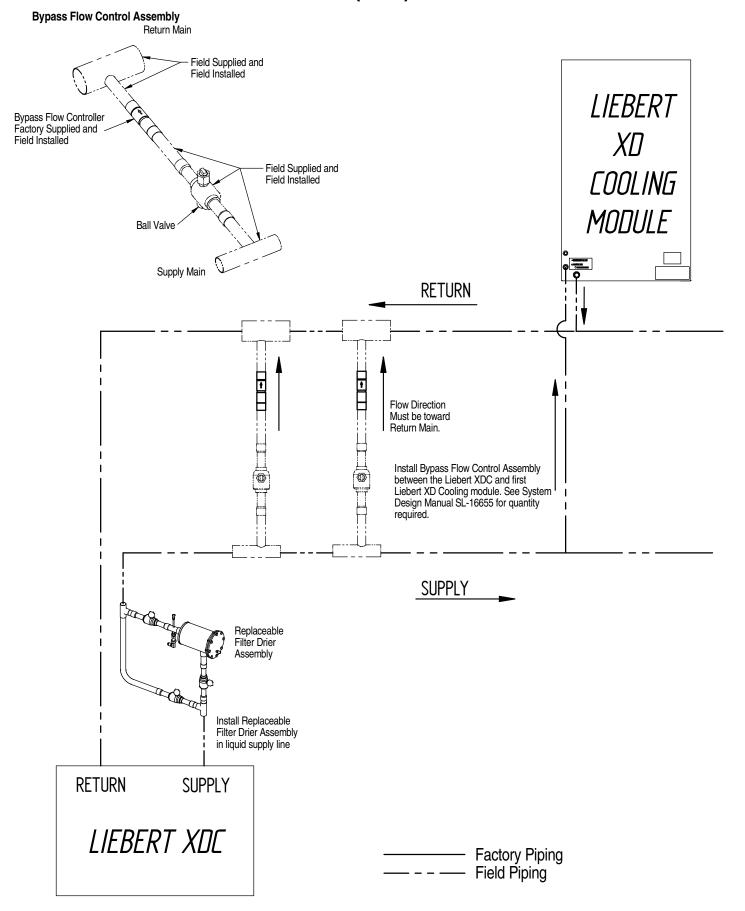
FLOOR CUTOUT DIMENSIONS

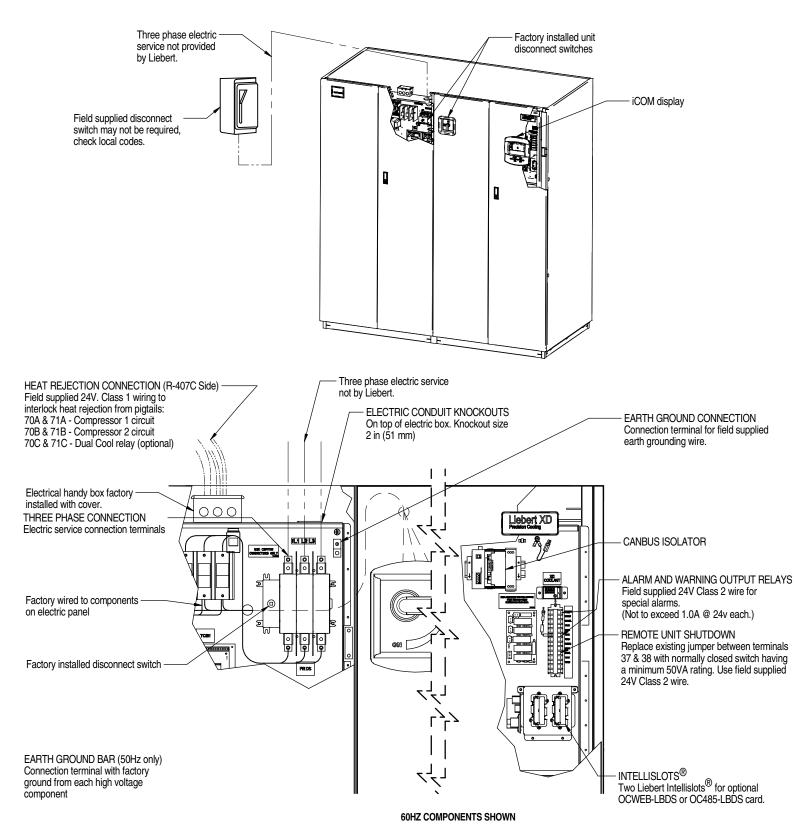
	DIMENSIONAL DATA inches (mm)						SHIPPED WEIGHT lbs (kg)	
MODEL 50/60 HZ	А	B *	С	D	E	F	DOM.	EXPORT
XDC160	74 (1880)	34 (864)	33-1/8 (841)	33 (838)	72 (1829)	78 (1981)	1975 (896)	2109 (957)

<sup>\*</sup> Dimension Does Not Include the Bezel of the Disconnect Switch or iCOM Display.



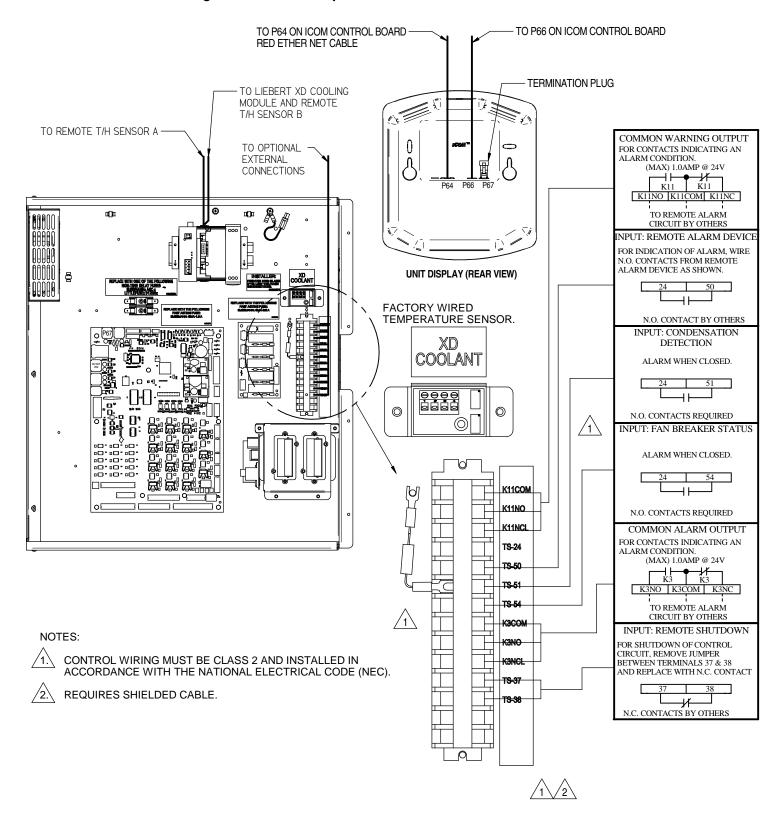
UNIT PIPING	UNIT PIPING OUTLET CONNECTION SIZES, inches								
MODEL	Α	В	С	D					
50/60 HZ	OD CU	OD CU	OD CU	OD CU					
XDC160	2-1/8	1-1/8	1-3/8	7/8					





NOTE: Refer to specification sheet for full load amp. and wire size amp. ratings.

#### Liebert XDC Extra Low Voltage field connection points



Free Manuals Download Website

http://myh66.com

http://usermanuals.us

http://www.somanuals.com

http://www.4manuals.cc

http://www.manual-lib.com

http://www.404manual.com

http://www.luxmanual.com

http://aubethermostatmanual.com

Golf course search by state

http://golfingnear.com

Email search by domain

http://emailbydomain.com

Auto manuals search

http://auto.somanuals.com

TV manuals search

http://tv.somanuals.com