Serie

Impinger®

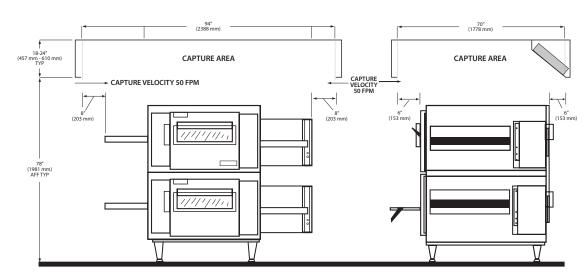
W

Capacity Estimates | Pies Per Hour:

	BAKE TIME								
Pie Size	3 min.	3½ min.	4 min.	4½ min.	5 min.	5½ min.	6 min.	6½ min.	7 min.
12" (30 cm)	182	155	135	120	108	99	90	84	78
14" (36 cm)	115	99	87	88	69	63	58	53	50
16" (41 cm)	101	87	76	67	61	55	51	47	44

Ventilation Requirements:

Ventilation is required. Local codes prevail. These are the "authority having jurisdiction" as stated by the National Fire Protection Association, Inc., in NFPA 96-1994. Estimates of CFM requirements can vary from 2400 to as high as 6000 CFM exhaust. In all cases the ambient temperature around the oven must not exceed 95°F (35°C) when the oven is operating. This information is shown as a guideline for ventilating the Impinger® 1400 Ovens.



- 1. Dimensions shown are for ovens without long extension shelves. The outside end of the conveyor frame must be a minimum of eight (8) inches (203 mm) inside the canopy as shown.
- 2. The capture velocity across the lower edge of the canopy is to be 50 FPM at sides and front.
- 3. Use filters at rear exhaust area of the hood, as shown. Do **not** just put an opening into a 4 sided canopy.
- 4. The ovens are to be centered in the canopy space left-to-right and front-to-back if possible.
- 5. A six (6) inch space at rear of oven is recommended for utilities.
- 6. Use of a Type I or Type II application and overall final installation is determined per local codes.
- 7. **Recommended 2400-3000 CFM exhaust**, typical, or higher per local codes; as a guideline to obtain adequate capture velocity.
- **Recommended 80% of make-up air provided outside of the canopy** through perforated metal diffusers directed straight down... **not at the oven**; located at front , side or both.
- Room air diffusers must not be directed onto the oven and should be positioned a minimum of three (3) feet from the perimeter of the hood to keep airflow from affecting the oven.

NOTE: Specifications subject to change without notification.

Printed in the U.S.A. xxxx-2.5K-04/07-SP

©2007 Lincoln Foodservice Products, Inc

Enodis

Lincoln 1400 Series Impinger® I

Single Belt Conveyorized Oven

Models: 1421-000-E 1450-000-U 1454-000-N 1458-P00-E 1433-000-E 1451-000-U 1455-000-N 1434-000-E 1452-000-U 1456-V00-V 1447-000-N 1453-000-U 1457-V00-B



Lincoln IMPINGER

Benefits:

- Faster bake times improve time of service.
- Advanced Air Impingement Technology enhances bake quality and uniformity.
- Improved product flow during cooking reduces operation costs.
- Research and Applications support for continued operational success.
- Enodis Star service support is committed to ongoing customer satisfaction.
- New FastBake[™] Technology designed to bake up to 35% faster than other conveyor ovens without increased noise levels or loss of product quality! (Optional)

Standard Features:

- Stackable up to two (2) oven cavities high.
- 32" (812 mm) wide, 73" (1854 mm) long conveyor belt with product stop.
- 40" (1016 mm) baking chamber.
- Temperature is adjustable from 250°F (121°C) to 600°F (316°C).
- Conveyor speed is adjustable from one (1) minute to thirty (30) minutes cooking time.
- Front-loading access door with cool handle.
- Customer-specific setups give customer very specific results.
- Indirect conveyor drive is powered by an AC motor.
- Stainless Steel top, front and
- Oven Start-Up/Check-Out by Enodis Star service agent included in price.

Lincoln Impinger® Conveyor Ovens are the premier continuous cook platform for the food service industry. Using the latest advancements in air impingement technology, Impinger® Ovens allow for rapid heating, cooking, baking, and crisping of foods, typically done two to four times faster than conventional

Easy to Operate:

- Digital controls with single on/off power switch.
- Microprocessor controlled bake time/conveyor speed.
- Improved view vacuum florescent readout displays set temperature in degrees (F° or C°), conveyor belt speed, thermostat indicato light, and diagnostic messages for easy trouble

Easy to Clean:

• Front door for easy cleaning and removal of finger assemblies.

• All settings are automatically

locked out to eliminate

accidental changes.

• Conveyor is removable through the right side opening

Optional Features:

- FastBake™ Upgrade: Improve your bake time by up to 35% without increased noise levels or loss of product quality!
- Entry and exit shelves.
- Flexible gas connector
- Cleaning kit (#1050)









Approved by The Canadian Standards Association

1111 North Hadley Road P.O. Box 1229 Fort Wayne, Indiana 46801-1229

Tel 1.260.459.8200 Fax 1.260.436.0735 E mail info@lincolnfp.com web www.lincolnfp.com

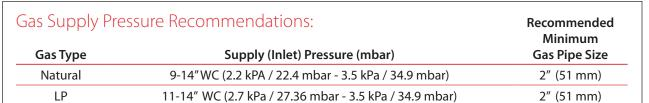






Tel 1.260.459.8200





^{*}Gas supply pressures are dependent on local gas type and on all applicable local codes. Agency approved flexible connection to each oven must be minimum ¾" (19 mm) NPT and length must not exceed six (6) feet (1829 mm).

Electrical Service:

Each oven deck requires voltage, phase and hertz as indicated by model number. Neutral must be grounded at electrical service and receptacle properly polarized. Gas 120V units have a cord with NEMA 5-15 plug. All other models have terminal block connections. It is recommended that a separate circuit breaker be provided for each oven deck.

Recommended Minimum Clearances:

Rear of oven to combustible surface: 6" (152 mm). Clearance on right side from other cooking equipment: 24" (610 mm). Clearance required to remove conveyor for cleaning: 11' (3553 mm).

Warranty:

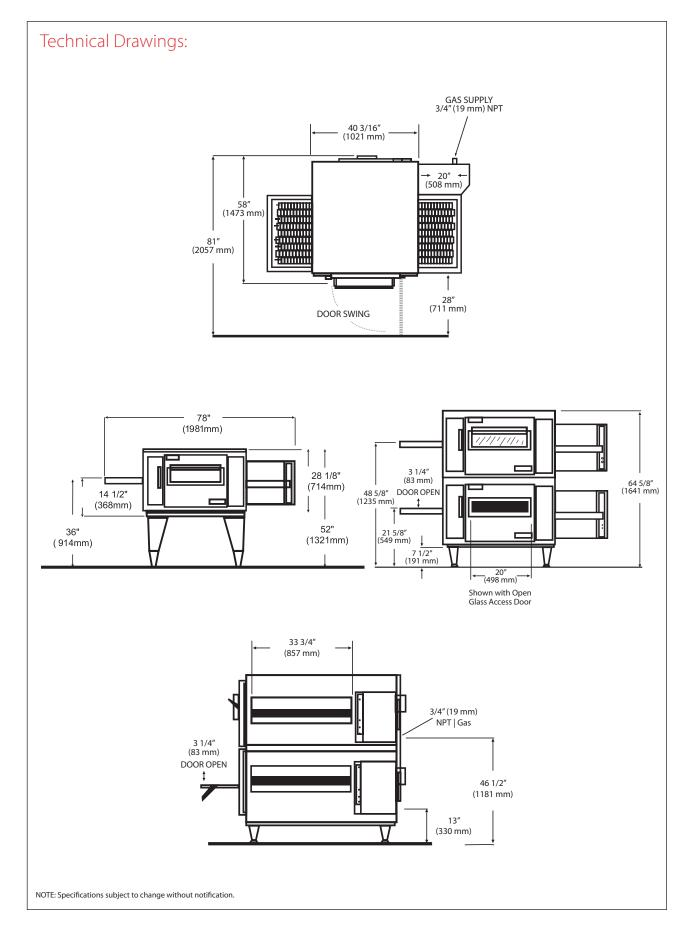
All new impinger* ovens installed in the United States and Canada come with a one (1) year parts and labor warranty starting from the date of start-up/check-out. All ovens installed in locations other than in the US and Canada are warranted for one (1) year parts and ninety (90) days labor starting from the date of start-up/check-out. Start-up/check-out must occur within 24 months of date of manufacture.

General Information:

All 1600 Models	Length	58" (1473 mm)		Height Single 52" (1321 mm)		Height Oouble Stacked	d l	
All 1000 Models	78"					64 ⁵ / ₈ "		
	(1981 mm)					(1641 mm)		
Model Number	Agency	Utility	Inpu	t Rate	Voltage	Hertz	Phase	Supply
1433-000-E	NSF/CE	Natural			230	50	1	3
1450-000-U	NSF/CSA	Natural			120	60	1	3
1456-V00-B	AGA/NSF	Natural	120,000 BTU/Hr. LP 32.5 kW		240	50	1	3
1434-000-E	NSF/CE	LP			230	50	1	3
1447-000-N		LP	126	126.6 MJ		60	1	3
1451-000-U	NSF/CSA	LP			120	60	1	3
1457-V00-B	AGA/NSF	LP	1		240	50	1	3
1421-000-E	NSF/CE	Electric			400/230	50	3	5
1452-000-U	NSF/UL/CSA	Electric			120/208	60	3	5
1453-000-U	NSF/UL/CSA	Electric	27	kW	120/240	60	3	5
1454-000-N	NSF/UL/CE	Electric	27	KVV	380Y/220	50	3	5
1455-000-N	NSF/UL/CE	Electric			415Y/240	50	3	5
1458-000-E NSF/UL/CE		Electric			400	50	3	4

NOTE: Panel setups are added as kit numbers to the end of the model number to complete the oven order; (example: 1450-000-U-K1801 is a 1450-000-U wit standard setup, left to right.)





Free Manuals Download Website

http://myh66.com

http://usermanuals.us

http://www.somanuals.com

http://www.4manuals.cc

http://www.manual-lib.com

http://www.404manual.com

http://www.luxmanual.com

http://aubethermostatmanual.com

Golf course search by state

http://golfingnear.com

Email search by domain

http://emailbydomain.com

Auto manuals search

http://auto.somanuals.com

TV manuals search

http://tv.somanuals.com