ECHNICAL INFORMATION

Thakita PRODUCT

P 1/5

Models No. ▶ BUB360

Description Cordless Blower 36V

CONCEPT AND MAIN APPLICATIONS

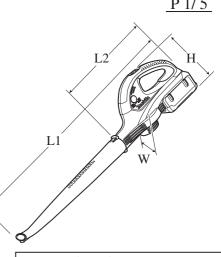
Model BUB360 is a cordless blower powered by 36V/ 2.6Ah Li-ion battery BL3626. This model will be one of the best choice for use especially in public spaces or among residential areas instead of gas-powered blowers.

Features High/ Low push button for two different air volume settings.

This product is available with the following model number and specifications.

| Model No. | Charger | Battery | Battery cover |
|-----------|---------|---------|---------------|
| BUB360Z | No | No | No |

The model also includes the accessory listed below in "Standard equipment".



| Dimensions: mm (") | | | |
|--------------------|--------------|--|--|
| Length (L1) | 921 (36-1/4) | | |
| Length (L2) | 436 (17-1/8) | | |
| Width (W) | 142 (5-5/8) | | |
| Height (H) | 204 (8) | | |

*L1: Length with Long nozzle

*L2: Length with without Long nozzle

► Specification

| Model No. | | | BUB360 |
|---|--------------|------------|-----------------------------|
| Voltage: V | | | 36 |
| Capacity: Ah | Capacity: Ah | | 2.6 |
| Battery Cell Charging time (appro | | | Li-ion |
| | | ox.): min. | 22 with DC36RA |
| No load speed: $m_{1n-1} = rpm$ | | High | 17,000 |
| | | Low | 10,000 |
| Max air volume*1: m3/sec (m3/min.) [ft3/min.] | | High | 0.073 (4.4) [160] |
| | | Low | 0.043 (2.6) [92] |
| Max air velocity*2: m/sec | | High | 93 |
| | | Low | 57 |
| Air volume setting function | | | Yes (2 settings: High/ Low) |
| Continuous run time (approx.) | | High | 14 |
| on a single full battery*1: min. | | Low | 30 |
| Vacuum function | | | No |
| Variable speed control by trigger | | | No |
| Weight according to EPTA-Procedure 01/2003*4: kg (lbs) | | (lbs) | 3.1 (6.8) |

*1 without Long nozzle

*2 with Long nozzle

*3 with Battery BL3626

*4 with Battery BL3626 and Long nozzle

Standard equipment

Long nozzle 1 Shoulder strap 1

Note: The standard equipment for the tool shown above may differ by country.

► Optional accessories

Battery BL3626, Charger DC36RA, Battery adapter BAN36N

► Repair

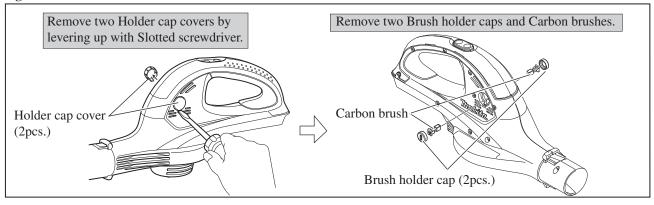
CAUTION: Repair the machine in accordance with "Instruction manual" or "Safety instructions". [1] NECESSARY REPAIRING TOOLS

| Description | Use for |
|---|---|
| Socket bit 8-55 (width across flats: 8mm) | Disassembling/ Assembling M5-8 Hex nut for Fan 95 |

[2] DISASSEMBLY/ASSEMBLY[2]-1. Fan, Armature

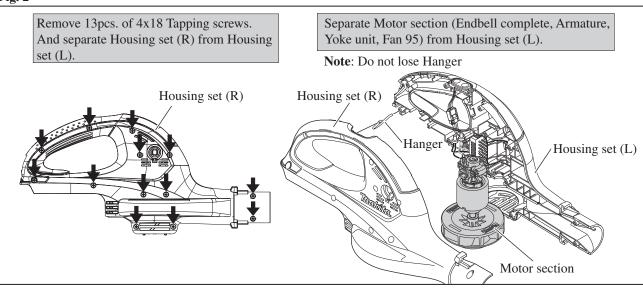
DISASSEMBLING

(1) Remove Carbon Brush as illustrated in **Fig. 1**. **Fig. 1**

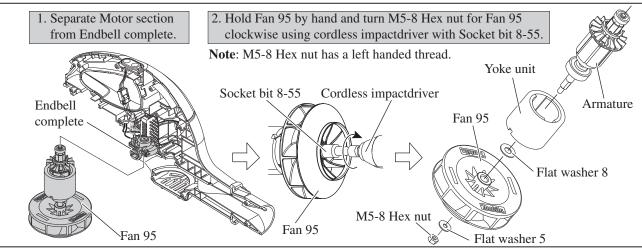


(2) Separate Housing set (R) and take out Motor section as illustrated in Fig. 2.

Fig. 2



(3) Fan 95 and Armature can be replaced as illustrated in **Fig. 3**. **Fig. 3**



Download from Www.Somanuals.com. All Manuals Search And Download.

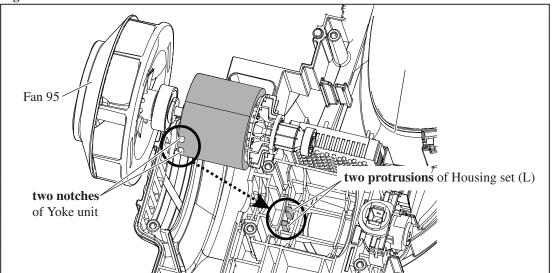
Repair [2] DISASSEMBLY/ASSEMBLY [2]-1. Fan, Armature (cont.)

ASSEMBLING

Take the disassembling step in reverse.

- Note: 1) Do not forget to set Flat washer 5 and Flat washer 8 in place. (Fig. 3)
 - 2) Fit two notches of Yoke unit to two protrusions on Housing set (L). (Fig. 4)
 - 3) Before assembling Housing set (R), mount Hanger on Housing set (L) and (R). (Fig. 2)



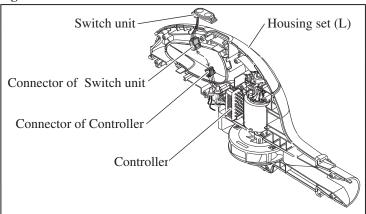


[2]-2. Switch unit

DISASSEMBLING

- (1) Remove Housing set (R) from Housing set (L). (Figs. 1 and 2) It is not necessary to remove Motor section.
- (2) Remove Switch unit by disconnect Connectores as illustrated in Fig. 5.





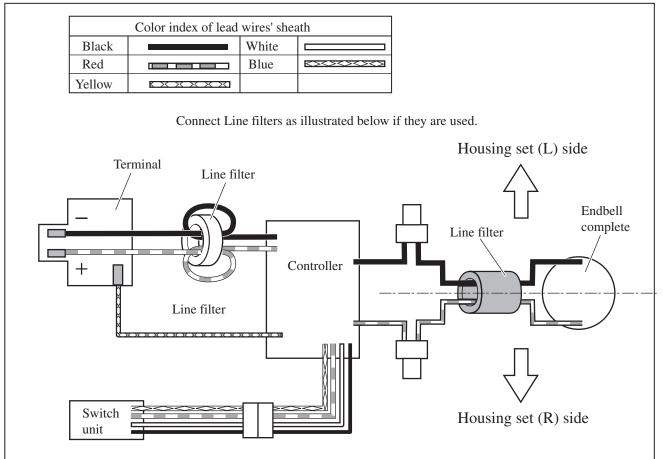
ASSEMBLING

Take the disassembling step in reverse.

P 4/ 5

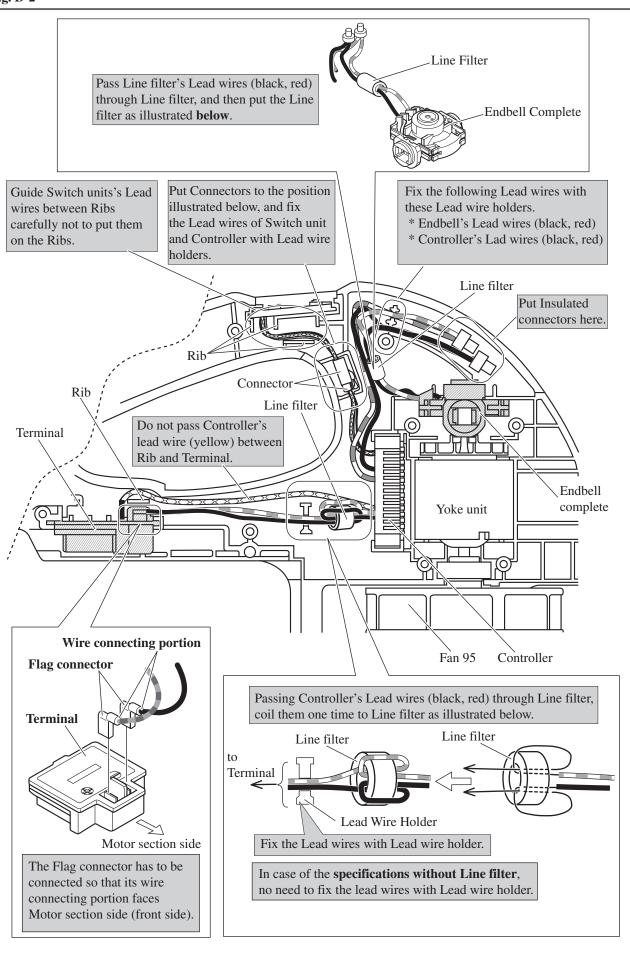
Circuit diagram

Fig. D-1



► Wiring diagram in Housing set (L)





Free Manuals Download Website <u>http://myh66.com</u> <u>http://usermanuals.us</u> <u>http://www.somanuals.com</u> <u>http://www.4manuals.cc</u> <u>http://www.4manuals.cc</u> <u>http://www.4manuals.cc</u> <u>http://www.4manuals.com</u> <u>http://www.404manual.com</u> <u>http://www.luxmanual.com</u> <u>http://aubethermostatmanual.com</u> Golf course search by state

http://golfingnear.com Email search by domain

http://emailbydomain.com Auto manuals search

http://auto.somanuals.com TV manuals search

http://tv.somanuals.com