
Float Actuated Oil Level Swichgage[®] instrument



Description

These float actuated Oil Level Swichgage instruments are a combination oil level sight gage and adjustable, low and/or high limit switch. The limit switches are normally open during operation-yet close if the level drops or rises to where the float contacts the limit screw. The contact completes a circuit to ground a magneto or trip a Murphy magnetic switch. The magnetic switch can be used to activate alarms and/or shutdown. Models are also available without limit switches.

Application

The level instruments described above can be used on a variety of crankcases, pump gearcases, or oil reservoirs–primarily on small engines and pumps. The following list displays the model and its typical application:

- **L100[†]**: Small engines and pumps with non-vented crankcase.
- $L100W^{\dagger}$: Small engines and pumps with vented crankcase.
- L120[†]: Machined surface on crankcase such as Witte, National-Oilwell/Garland.
- L127: Machined surface on crankcase, specifically, Fairbanks-Morse ZC Series and Bell Engines.
- **L128**: Machined surface on crankcase, specifically, Arrow and Continental Emsco/Climax.

MURPHY



- See Oil Level and Condition Without Shutting Down
- Shutdown or Alarm on Low Lube Level
- Adjustable Limit Switch for Alarm and/or Shutdown
- Save on Reduced Downtime and Repair Costs
- Simple Installation

L127 and L128

Case: TROGAMID[®] Nylon **Float:** Brass **Rating:** 2 A @ 30 VAC/DC **Wire:** 16 AWG x 48 in. (1.5 mm² x 1.2 m) **Mounting Bolts:**

ſF

- L127: ¹/4-20 NC x 2 in. (4 required)
- L128: ³/8-16 NC x ³/4 in. (2 required)

Warranty

A limited warranty on materials and workmanship is given with this FW Murphy product. A copy of the warranty may be viewed or printed by going to www.fwmurphy.com/support/warranty.htm

[†] Models available with high and low options. See *How to Order* on reverse side.

**Products covered by this bulletin comply with EMC Council directive 89/336/EEC regarding electromagnetic compatibility except as noted.

Specifications

- Maximum Pressure Rating (all models): 30 psi (207 kPa) [2.07 bar]
- L100 and L100W Case: Die cast aluminum Float: Brass Rating: 2 A @ 30 VAC/DC

Vent Fitting: ¹/4 in. (6 mm) tube x ¹/8 NPT **Inlet Fitting:** Hex Nipple ¹/4 NPT

Hardware (shipped loose)

L100:

- Copper Tubing: ¹/4 x 48 in. dia. (6 mm x 1.2 m)
- Reducer Bushing: ¹/2 NPT x ¹/4 NPT
- Close Nipple: ¹/₂ NPT
- Tee: ¹/2 NPT, black pipe
- Wire: 16 AWG x 24 in. (1.5 mm² x 610 mm)

L100W:

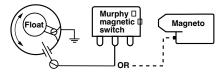
- Vent Tube: ¹/4 x 3-³/8 in. (6 x 86 mm)
- Reducer Bushing: ³/4 NPT x ¹/4 NPT
- Close Nipple: ³/₄ NPT
- Tee: ³/4 NPT, black pipe
- Wire: 16 AWG x 24 in. (1.5 mm² x 610 mm)
- L120

Case: Cast Aluminum Float: Brass Rating: 2 A @ 30 VAC/DC Mounting Bolts: ¹/4-20 UNC–2A (4 req'd)



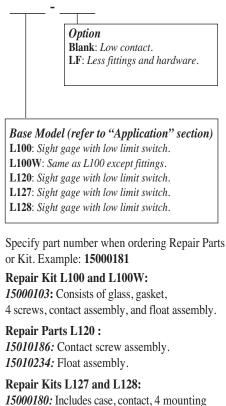
Typical Wiring Diagram

Below is a typical wiring diagram for a level Swichgage instrument. A Swichgage instrument can be connected to a Murphy magnetic switch or magneto. Switch Contact Rating is 2 A @ 30 VAC/DC resistive.



How to Order

Specify base model designator and options in sequence shown below. Example: L100-HL.



15000180: Includes case, contact, 4 mounting bolts, and 2 gaskets. *15000181 (L127 only):* Includes 4 mounting bolts, 2 gaskets, float assembly, ground strip, wire, and mounting plate.

15000188 (L128 only): L128 less case assembly.

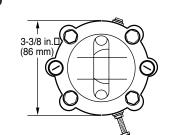
Dimensions

L100 and L100W

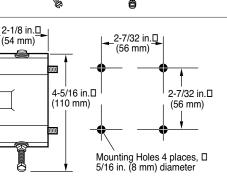
Shipping Dimensions:

- L100: 5-¹/4 x 5-¹/4 x 5-¹/2 in. (133 x 133 x 140 mm)
- L100W: 4-³/4 x 4-³/4 x 3-¹/4 in. (121 x 121 x 83 mm)
- Shipping Weight:
- L100: 2 lbs. (0.91 kg)
- L100W: 2 lbs. (0.91 kg)





Shipping Weight: 1 lb 8 oz (0.68 kg)



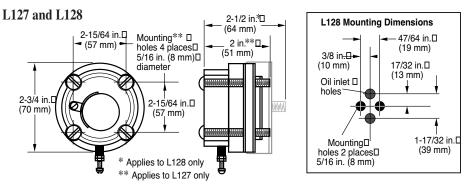
2-1/8 in.□

27/32 in. 🛛

(21 mm)

(54 mm)

Shipping Dimensions: 4-3/4 x 4-3/4 x 3-1/4 in. (121 x 121 x 83 mm)



3-1/8 in.□

(79 mm)

Shipping Weight:

- L127: 8 oz (0.23 kg)
- L128: 10 oz (0.36 kg)

Shipping Dimensions (L127 and L128):

4-3/4 x 4-3/4 x 3-1/4 in. (121 x 121 x 83 mm)



In order to consistently bring you the highest quality, full featured products, we reserve the right to change our specifications and designs at any time. MURPHY, the Murphy logo, and Swichgage® are registered and/or common law trademarks of Murphy Industries, Inc. This document, including textual matter and illustrations, is copyright protected by Murphy Industries, Inc., with all rights reserved. (c) 2006 Murphy Industries, Inc.

Free Manuals Download Website <u>http://myh66.com</u> <u>http://usermanuals.us</u> <u>http://www.somanuals.com</u> <u>http://www.4manuals.cc</u> <u>http://www.4manuals.cc</u> <u>http://www.4manuals.cc</u> <u>http://www.4manuals.com</u> <u>http://www.404manual.com</u> <u>http://www.luxmanual.com</u> <u>http://aubethermostatmanual.com</u> Golf course search by state

http://golfingnear.com Email search by domain

http://emailbydomain.com Auto manuals search

http://auto.somanuals.com TV manuals search

http://tv.somanuals.com