# **LS200 & L1100 Series Liquid Level Switches**

**FWMurphy** 

# **Electric Switch**





**LS200** Liquid Level Switches with 2" NPT mounting are float activated to operate an electrical SPDT snap switch (optional DPDT on LS200 models) for alarm or shutdown of an engine or electric motor. The LS200 screws directly into the vessel wall and can be used with a weld collar or external float chamber. L1100 models (1-1/2" NPT) are available.



**LS200NDVOR** is a float-activated, pneumatic-vent level device used to operate dump valves or similar devices.

The LS200NDVOR provides a 2" NPT mounting with a pneumatic snap action output for interfacing with pneumatic devices such as our DVU scrubber dump valve or with other pneumatic instrumentation. This unit is supplied with a pressure filter regulator and Murphy pressure gage which are recommended for improved system life and trouble-free operation.

# LS200NDVO

Pneumatic level switch with snap action Dump Valve Operator (DVO) without the Pressure Regulator for those applications where the system provides a filter regulator for "instrument quality" air or gas as the control medium.

### **LS200N**

Pneumatic level switch without the DVO and filter regulator.

# **Warranty**

A limited warranty on materials and workmanship is given with this FWMurphy product. A copy of the warranty may be viewed or printed by going to <a href="https://www.fwmurphy.com/warranty.asp">www.fwmurphy.com/warranty.asp</a>.



- Designed for Harsh Gas Compressor Scrubber Applications
- 304 Stainless Steel Float Operates in 0.5 Specific Gravity and Heavier Fluids
- LS200 Series Rated for 2000 psi (13.8 MPa) [138 bar] Working Pressure
- Electric and Pneumatic Models Available
- Improved Design Provides Better Snap Action and Dependability with Reduced Number of Moving Parts
- All Models Screw Directly Into the Vessel or Can Be Mounted Via External Float Chamber
- Nickel Plated Body to Provide *Improved* Corrosion Protection
- Improved Float Connection Thread Design Provides a More Secure Connection
- Listed for Class I, Div. 1, Grp. C & D Locations
- Canadian Registration Number OF1476.2

### The Murphy Gas Compressor Scrubber Level System (SLS) The system provides for **High Level Shutdown Switch** liquid control in gas scrubber Stainless steel float actuated level switches to alarm applications, by dumping and/or shutdown the equipment. liquids to drain and protecting compressors with a high LS200: 2" NPT pipe connection; Rated 2000 psi (13.7MPa) [137bar]; Class I, Division 1. SPDT liquid level switch. Wetted snap-switch standard. DPDT Optional. metal parts are made to All Stainless Steel available. survive constant use in corrosive environments. See Bulletin: SLS-04005B for more details. Filter/Regulator & Control **MURPHYGAGE Panel** "Instrument Quality Air/Gas Supply" Pneumatic Level Control Float actuated level snap-acting switch controls pneumatic pressure to open and close dump valve. neumatic Dump LS200NDVOR: Dump Valve Operator, **Valves** See DVU-01069B for more details. pressure regulator, and pressure Two piece union design with manual valve operator indicating MURPHYGAGE.® allows soft plug and hard seat to be replaced without disassembling outlet piping or scrubber pipe connection. Diaphragm actuated valves operate on 30-70 psi (207-483 kPa; 2-5 bar).

# **FWMurphy**

P.O. Box 470248 Tulsa, Oklahoma 74147 USA +1 918 317 4100 fax +1 918 317 4266 e-mail sales@fwmurphy.com website www.fwmurphy.com Control Systems & Services Division, P.O. Box 1819; Rosenberg, TX, 77171 USA • 281-633-4500; fax + • 281-633-4588

# **Specifications**

### All Models

Body: Nickel plated steel; Optional 316 stainless steel (meets NACE standard

MR-01-75 for direct exposure to H<sub>2</sub>S service)

Float: 304 Stainless steel to operate in 0.5 specific gravity or

heavier fluids (LS200 Series models only)

Pressure Rating: 2000 psig (13.8 MPa) [138 bar] (LS200 models only)

**O-Ring:** Viton

### **LS200**

**Process Connection:** 2"NPT

**Temperature Rating:** -20 to 300°F (-29 to 149°C)

- Optional -20 to 400°F (-29 to 204°C): (not available with DPDT). Electrical: SPDT std. (see "Electrical" section for configuration/rating.

Wire: 18 AWG x 36 in. (1.0 mm<sup>2</sup> x 916 mm)

### **LS200NDVOR**

**Process Connection: 2"NPT** 

DVO Valve: 3 way N.C. w/manual operator; all connections 1/8" NPT (minimum 30 psig required)

Filter/Pressure Regulator Set:

- Regulator: 0 to 75 psig (0 to 517 kPa) [0 to 5.17 bar] range

- Maximum input pressure: 300 psig (2.07 MPa) [20.7 bar]

### LS200NDVO

**Process Connection: 2"NPT** 

**DVO Valve:** 3 way N.C. w/ manual operator; all connections 1/8" NPT

### **LS200N**

**Process Connection:** 2"NPT

Vent Valve: 2 way N.C. snap action w/ 1/16 in. (2 mm) orifice and Viton seat; Inlet: 1/8" NPT; Outlet: 3/8" NPT

Process Connection: 1-1/2" NPT

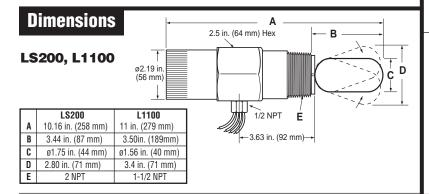
**Pressure Rating:** 1500 psi (10.3 MPa) [103 bar]

Float: BUOYGLAS™ operates to 0.5 specific gravity; Optional stainless steel to

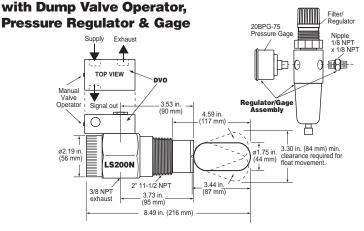
operate in 0.65 specific gravity **Electrical:** SPDT switch

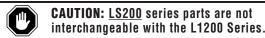
# **Approximate Shipping Weights and Dimensions**

All models: 6 lb. 10 oz. (3 kg); 14 x 5 x 3-1/2 in. (356 x 127 x 89 mm).



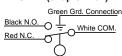
# LS200N, LS200NDVO and LS200NDVOR





# Electrical

### SPDT (snap-switch)



5 A @ 125-250- 480 VAC Switch Rating: 1/2 A @ 125 VDC 1/4 A @ 250 VDC

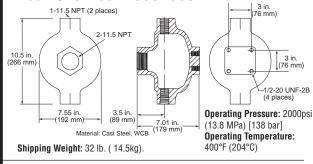
2A @ 6-30 VDC Resistive 1A @ 6-30 VDC Inductive

### DPDT (snap-switch) Green Grd. Connection O White COM. $\circ$ Red N.C 5 Blue N.C. -0 O Yellow COM Orange N.C.

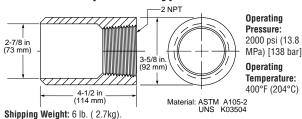
10 A @ 125-250 VAC Switch 1/2 A @ 125 VDC Rating: 1/4 A @ 250 VDC 10 A @ 6-24 VDC Inductive/Resistive

# Accessories

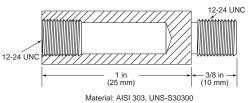
# Float Chamber 15051098



# Weld Collar (LS200 only) 15050375



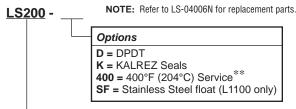
# Float Shaft Extension 15000478



NOTE: The extension is used with the LS200 only. One extension is supplied with each unit. Use of additional extensions is not recommended as they reduce the ability of the unit to operate for the stated specific gravity.

### **How to Order your Level Switch**

Build a complete model number using the diagram below.



Base Models	
LS200*	L1100SS†
LS200N*	LS200SS*
LS200NDVO*	LS200NSS*
LS200NDVOR*	LS200NSSDVO*
L1100**†	LS200NSSDVOR*

<sup>\*</sup>Pending Canadian Registration Number 0F1476.2.

Not available with DPDT snap-switch.

<sup>†</sup> Supplied with BUOYGLAS™ float.

Free Manuals Download Website

http://myh66.com

http://usermanuals.us

http://www.somanuals.com

http://www.4manuals.cc

http://www.manual-lib.com

http://www.404manual.com

http://www.luxmanual.com

http://aubethermostatmanual.com

Golf course search by state

http://golfingnear.com

Email search by domain

http://emailbydomain.com

Auto manuals search

http://auto.somanuals.com

TV manuals search

http://tv.somanuals.com