Reference for the Centillion 100 8/2-port EtherSpeed 10BASE-T/100BASE-FX Switch Module

Part No. 893-00994-A May 1997



Introduction

The Centillion 100 EtherSpeed 10BASE-T/100BASE-FX Switch Module from Bay Networks® inserts into one slot of a Centillion 100™ chassis. The module provides eight 10BASE-T switched ports that operate at 10 megabits per second (Mb/s) and two 100BASE-FX switched ports that operate at 100 Mb/s.

This guide contains information specific to the 8/2-port EtherSpeed 10BASE-T/100BASE-FX Switch Module and includes the following topics:

- Status LED descriptions
- Default configuration
- 100BASE-FX cable requirements
- 10BASE-T port pin assignments
- Technical specifications
- Declaration of Conformity

For information about installing and troubleshooting Centillion 100 EtherSpeed[™] modules, refer to *Using the Centillion 100 EtherSpeed Switch Modules* (Bay Networks part number 893-890-B). Refer to *Using SpeedView 2.1 for Windows* (Bay Networks part number 893-891-B) for information about how to use SpeedView[™] to configure features on an EtherSpeed module and a Centillion 100 switch.

Figure 1 illustrates the 8/2-port EtherSpeed 10BASE-T/100BASE-FX Switch Module.

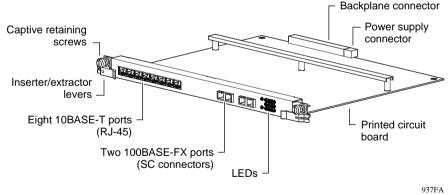


Figure 1. EtherSpeed 10BASE-T/100BASE-FX Switch Module

Status LEDs

Two banks of status LEDs on the EtherSpeed module correspond to the port numbers on the module (see <u>Figure 2</u>). Each fiber port has a correspondingly numbered LED.

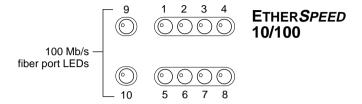


Figure 2. EtherSpeed 10BASE-T/100BASE-FX Switch Module LEDs

Each numbered LED turns on, turns off, or blinks to indicate link status and/or data activity as described in Table 1.

Table 1. EtherSpeed LED definitions

LED State	Meaning
Turns on	Port is enabled from network management, and a cable is attached.
Blinks	Data is being transmitted or received.
On (steady, not blinking)	Port detects link pulses from the other end, but there is no data.

Default Configuration

<u>Table 2</u> lists the factory defaults for ports on the EtherSpeed module.

Table 2. Factory defaults for EtherSpeed 10/100 Mb/s ports

Parameter	Factory default	Configurable options
Switching mode	Transparent	Transparent
Spanning Tree Protocol	None	None, IEEE
Path cost	16	1–65535
Port partition state	Enabled	Enabled, Disabled
Filters	Disabled	Enabled, Disabled
PMD type	10BASE-TX100BASE-FX	None
Port speed • 10BASE-TX • 100BASE-FX	10 Mb/s 100 Mb/s (autosensing)	None None
Half/full duplex	Full Duplex	Half/full duplex
Bridge group	2	2–32
Priority	128	0-255

Fiber Port Requirements

Two SC fiber optic connectors (see Figure 3) on the EtherSpeed module provide 100BASE-FX 100 Mb/s ports. The 100BASE-FX ports have the following options and requirements:

- Cable Options
 - 62.5-micron multimode fiber optic
 - 50/125-micron multimode fiber optic
- Maximum fiber cable length
 - 380 meters (1246.4 feet) when operating in half-duplex mode
 - 128 meters (419.84 feet) if one of the FX ports is connected to a repeater that has FX ports and TX ports

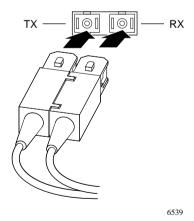


Figure 3. SC connector

UTP Port Requirements

The RJ-45 connectors for the 10BASE-T ports accept standard unshielded twisted pair (UTP) cable and are wired as MDI-X ports to connect end stations without using crossover cables. Use 100-ohm Category 5 UTP cable with RJ-45 plugs on each end of the UTP cable.

Table 3 shows the pin assignments for 10BASE-T UTP ports in the standard MDI-X configuration.

Table 3. 10BASE-T MDI-X port pin assignments

RJ-45 connector port (8-pin modular)	Pin #	MDI-X ports
	1	Receive data +
12345678	2	Receive data –
12343070	3	Transmit data+
	4	Not used
	5	Not used
4026	6	Transmit data –
4026	7	Not used
	8	Not used

<u>Figure 4</u> shows the pin assignments for a 10BASE-T Ethernet UTP crossover cable used to connect an Ethernet hub directly to the EtherSpeed module.

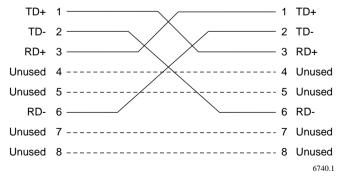


Figure 4. 10BASE-T Ethernet UTP crossover cable pin assignments

Technical Specifications

Network Protocol and Standards Compatibility

IEEE 802.3 for 10 Mb/s ports

IEEE 802.3u for 100 Mb/s ports

Data Rate

100 Mb/s

Interfaces

SC fiber optic connectors for 100BASE-FX Ethernet

RJ-45 (8-pin modular) connectors for 10BASE-T Ethernet

Microprocessors

Baseboard: 64-bit MIPS 4700 series processor, 133 MHz

Memory

Processor: 2 MB

Buffer pool: 4 MB

Electrical Specifications

Power consumption: 35 W (119.35 BTUs)

Physical Specifications

Dimensions: (L) 10.5 by (W) 12.5 by (H) 1.0 in.

(L) 26.7 by (W) 31.7 by (H) 2.5 cm

Weight: 2.5 lbs (1.1 kg)

Environmental Specifications

Operating temperature: 0° to 40° C

Storage temperature: -25° to 70° C

Operating humidity: 85% maximum relative humidity, noncondensing

Storage humidity: 95% maximum relative humidity, noncondensing

Operating altitude: 10,000 ft (3,000 m) maximum

Storage altitude: 10,000 ft (3,000 m) maximum

Free fall/drop: ISO 4180-s, NSTA 1A

Vibration: IEC 68-2-6/34

Shock/bump: IEC 68-2-27-29

Electromagnetic Emissions

Meets requirements of: FCC Part 15, Subpart B, Class A EN 55 022 (CISPR 22:1985), Class A VCCI Class 1 ITE

Electromagnetic Susceptibility

Electrostatic discharge (ESD): EC 801-2, Level 2

Radiated electromagnetic field: EC 801-3, Level 2

Electrical fast transient/burst: EC 801-4, Level 2

Safety Agency Approvals

UL listed (UL 1950) CSA certified (CSA 22.2 #950) TUV licensed (EN 60 950) UL-94-V1 flammability requirements for all PC boards

Declaration of Conformity

The following Declaration of Conformity for the Centillion 100 8/2-port EtherSpeed 10BASE-T/ 100BASE-FX Switch Module identifies the product, the Bay Networks name and address, and the applicable specifications that are recognized in the European community.

Declaration of Conformity to Type

Application of Council Directive(s) EMC Directive 89/336	EEC, Low Voltage Directive 73/23/EEC			
Manufacturer's Name: Bay Networks, Inc.				
Manufacturer's Address: 4401 Great America I				
Santa Clara, CA 950	52-8185 USA			
declares, that the product,	Foot On Notice Heat for ASPACE T			
Product Name: Centillion 8 Port EtherSpeed	Enet Switching Host for 10BASE-T			
S/N Range: <u>all</u>				
Model Number: not applicable				
Product Options: 1k CAM, 8k CAM				
conforms to the following Standards:				
Safety: EN60950	·			
EMC: EN50081-1 EN55022 (CISPR	22, Class A)			
	EC 801-3:1984 IEC 801-4:1988			
The type as described in EC Type-Examination Certificate Number	, and (or BABT Approval Number, as applicable)			
The following Common Technical Regulations and/or normative documents: (or the relevant Standards where National Approvals apply)				
I, the undersigned, hereby declare that the equipment specified above conf	orms to the above Directive(s) and Standard(s).			
Place: Santa Clara, California, USA	(Signature)			
Date: 25 April, 1997	(/ John Lockwood			
	EMC Group Manager (Position)			
Registration Bay Networks				
	QAF-132-C			

8

© 1997 by Bay Networks, Inc. All rights reserved.

Trademarks

Bay Networks is a registered trademark of Bay Networks, Inc. Centillion 100, EtherSpeed, and SpeedView are trademarks of Bay Networks, Inc.

Other brand and product names are registered trademarks or trademarks of their respective holders.

Statement of Conditions

In the interest of improving internal design, operational function, and/or reliability, Bay Networks, Inc. reserves the right to make changes to the products described in this document without notice.

Bay Networks, Inc. does not assume any liability that may occur due to the use or application of the product(s) or circuit layout(s) described herein.

Free Manuals Download Website

http://myh66.com

http://usermanuals.us

http://www.somanuals.com

http://www.4manuals.cc

http://www.manual-lib.com

http://www.404manual.com

http://www.luxmanual.com

http://aubethermostatmanual.com

Golf course search by state

http://golfingnear.com

Email search by domain

http://emailbydomain.com

Auto manuals search

http://auto.somanuals.com

TV manuals search

http://tv.somanuals.com