

# 42GOXX16A4-XT-1-1

# **ANTENNA GUIDE**

OM-20000158 Rev 1 December 2013

The 42G1215A-XT-1 is an active GPS antenna that receives the GPS L1 1575.42 MHz frequency, the GLONASS L1 1602 – 1626 MHz frequencies, the GPS L2 1227.60 MHz frequency, the GLONASS L2 1245 – 1260 MHz frequencies and L-Band 1528 – 1556 MHz frequencies.

The 42GOXX16A4-XT-1-1 is aircraft certified for navigation. This guide provides the basic information you need to install and begin using your new antenna.

### ADDITIONAL EQUIPMENT REQUIRED

- A device with an antenna input port that both receives the RF signal and provides 2.5 24.0 VDC to the antenna is required for the 42GOXX16A4-XT-1-1. NovAtel GNSS receivers provide the necessary power through their antenna RF connectors.
- · Coaxial cable with a male TNC connector

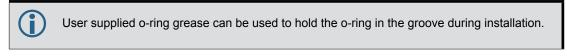
#### **INSTALLING THE ANTENNA**

Both the input DC power and the output RF signal use a single coaxial cable connected to the antenna's TNC female connector.

The antenna attaches to a surface with an ARINC-743 bolt pattern. Four screws pass through the antenna housing.

To install the antenna:

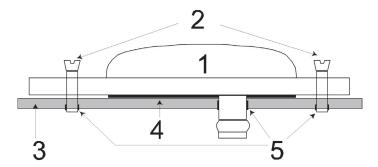
1. Install the supplied o-ring into the groove on the antenna base.



- 2. Predrill the mounting holes and the connector clearance hole on the mounting surface. See the Mechanical Drawings section for mounting pattern details.
- 3. Use the four supplied mounting screws to attach the antenna to the mounting surface. The o-ring compresses and creates a seal between the surface and the antenna.

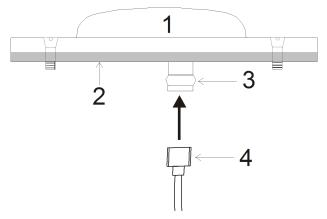


NovAtel recommends thread-locker (not included) on the mounting screws.



#### Ref. # Description

- 1 Antenna
- 2 Countersink screws
- 3 Mounting surface
- 4 O-ring
- 5 Pre-drilled mounting holes
- 4. Remove the dust cap from the antenna's TNC connector.
- 5. Attach the coaxial cable's male TNC connector to the antenna's TNC connector.



#### Ref. # Description

- 1 Mounted antenna
- 2 Mounting surface
- 3 TNC connector
- 4 Coaxial cable
- Attach the other end of the coaxial cable to the antenna input port on the receiving device. The
  receiving device must be equipped to provide power as detailed in the SPECIFICATIONS section of
  this guide. All NovAtel GNSS receivers provide the necessary power through the antenna RF
  connectors.



This graphic provides examples of where the antenna may be located on an aircraft or vehicle (not to scale).

## **ANTENNA CARE**

The 42GOXX16A4-XT-1-1 is designed to withstand the elements, including rain, snow and dust. However, to ensure that the antenna performs optimally, keep the radome clean and brush off any ice or snow. In addition, ensure the TNC connector remains clean and dry and replace the dust cap when a cable is not connected.

#### PHASE CENTRE

Refer to the Mechanical Drawings before reading this section.

HEIGHT = Vertical phase centre offset from antenna reference point or antenna reference plane (ARP)

For relative offset numbers and phase centre variation (PCV) tables, please visit the U.S. National Geodetic Survey (NGS) website at www.ngs.noaa.gov/ANTCAL/. Look for ANTCOM ACCG5ANT\_42AT1.

For absolute offset numbers and to download PCV tables, please visit the GEO++ website at www.geopp.com.

When using either of the websites mentioned above, look for the NovAtel listing of your antenna model **and** its hardware revision.

Please check our website for updates to this manual at <u>www.novatel.com/Downloads/docupdates.html</u> and the websites mentioned above.

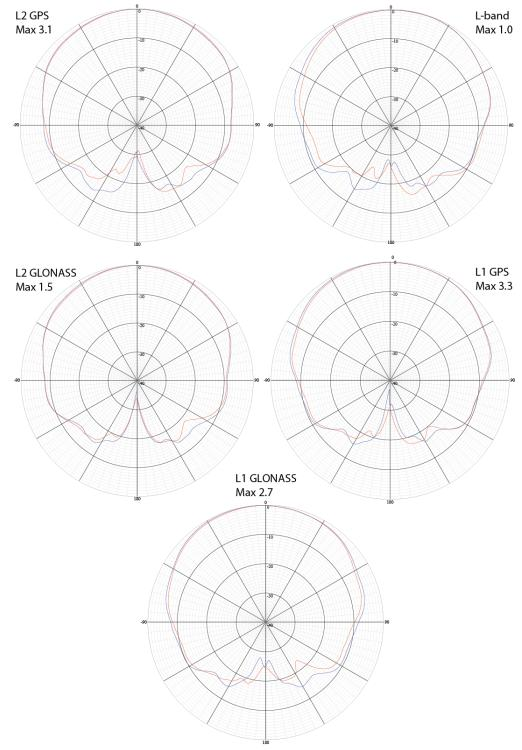
If you need any further advice on this matter, please visit our website at www.novatel.com. Other methods of contacting Customer Service can be found on the last page of this guide.

				RF						
Band	L1 GPS	sPS	L2 GPS		L1 GLONASS	NASS	L2 GLONASS	NASS	L-band	and
3 dB pass band (typical)	1575.42 ± 15 MHz	: 15 MHz	1227.60	1227.60 ±12 MHz	1609 ±7 MHz	7 MHz	1252.5 ±7.5 MHz	7.5 MHz	1542.50 ±14 MHz	±14 MHz
Antenna Gain (dBic) where G.P. = Ground Plane	Free Space	4 ft. G.P.	Free Space	4 ft. G.P.	Free Space	4 ft. G.P.	Free Space	4 ft. G.P.	Free Space	4 ft. G.P.
90° zenith	+3.3	+2.0	+3.1	+4.8	+2.7	+1.4	+1.5	+2.4	+1.0	-2.0
10° elevation	-3.0	-2.5	-3.9	-3.5	-3.7	-3.4	-5.8	-6.3	-5.5	-5.1
20° elevation	-1.6	+0.4	-2.3	-0.3	-2.5	-0.5	-3.9	-3.2	-3.9	-1.9
30° elevation	-0.8	+1.6	-0.4	+1.8	-1.5	+0.5	-2.1	-1.2	-1.2	-0.5
60°-90° elevation	>+2.6	> +1.6	> +2.0	> +2.6	> +2.0	> -0.2	>0.3	>-0.1	> -0.1	> -0.5
Beamwidth (3dB)	100 deg	150 deg	105 deg	115 deg	100 deg	145 deg	100 deg	110 deg	95 deg	145 deg
LNA gain	33 dB	dB	35 dB	dB	33 dB	dB	35 dB	dB	33 dB	dB
Polarization	Right-hand circular	l circular								
Noise figure (typical)	3.0 dB									
Nominal impedance	50 Ω									
VSWR	< 2.0 : 1									
				POWER						
Input voltage	2.5 - 24.0 VDC	VDC								
Current (typical)	35 mA @ 3.3V	3.3V								
				PHYSICAL	- 1					
Dimensions	7.62 cm (3	.00") Wide	< 11.938 cm	(4.70") Lon	7.62 cm (3.00") Wide x 11.938 cm (4.70") Long x 2.280 cm (0.898") High	ו (0.898 (0 H	igh			
Weight	227 g (8.02 oz.)	2 oz.)								
			ENV	<b>ENVIRONMENTAL</b>	ΙΤΑL					
Maximum altitude	21,336 m (	21,336 m (70,000 ft.)								
Operating/Storage temperature	-55°C to +	-55°C to +85°C (-67°F to +185°F)	to +185°F)							
Vibration	>30 G									
Designed to meet these standards	FAA TSO-	C144, DO-1	60D, DO-22	8, MIL-C-55	FAA TSO-C144, DO-160D, DO-228, MIL-C-5541, MIL-E-5400, MIL-I-45208A, MIL-STD-810, and SAE J1455	00, MIL-I-4	5208A, MIL-S	3TD-810, an	d SAE J145	ы

#### **SPECIFICATIONS**

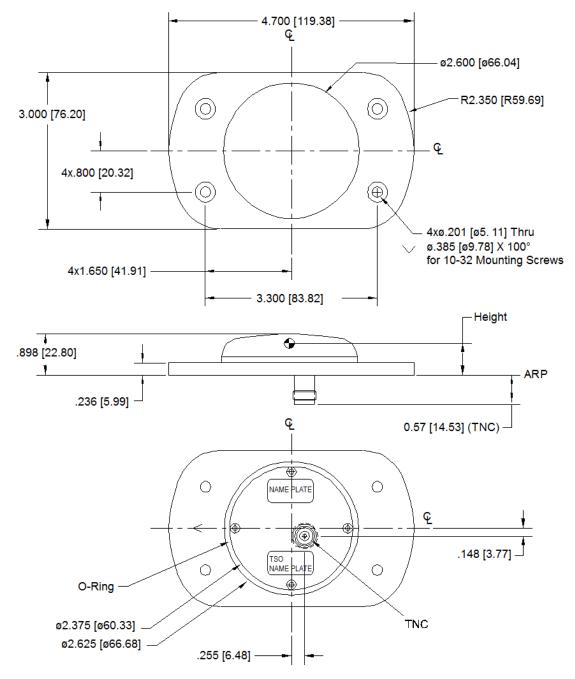
Download from Www.Somanuals.com. All Manuals Search And Download.

## **ELEVATION GAIN PATTERNS**



Download from Www.Somanuals.com. All Manuals Search And Download.

#### **MECHANICAL DRAWINGS**



Dimensions are in inches, followed by [mm]

## WARRANTY POLICY

NovAtel Inc. warrants that its Global Positioning System (GPS) products are free from defects in materials and workmanship, subject to the conditions set forth below, for the following periods of time:

GPSAntenna<sup>™</sup> Modules: Cables and Accessories: One (1) Year from date of sale

Ninety (90) Days from date of sale

Date of sale shall mean the date of the invoice to the original customer for the product. NovAtel's responsibility respecting this warranty is limited solely to product repair at an authorized NovAtel location only. Determination of repair will be made by NovAtel personnel or by technical personnel expressly authorized by NovAtel for this purpose.

The foregoing warranties do not extend to

(i) nonconformities, defects or errors in the products due to accident, abuse, misuse or negligent use of the products or use in other than a normal and customary manner, environmental conditions not conforming to NovAtel's specifications, or failure to follow prescribed installation, operating and maintenance procedures, (ii) defects, errors or nonconformities in the products due to modifications, alterations, additions or changes not made in accordance with NovAtel's specifications or authorized by NovAtel, (iii) normal wear and tear, (iv) damage cause by force of nature or act of any third person, (v) shipping damage; or (vi)service or repair of product by the dealer without prior written consent from NovAtel.

In addition, the foregoing warranties shall not apply to products designated by NovAtel as beta site test samples, experimental, developmental, preproduction, sample, incomplete or out of specification products or to returned products if the original identification marks have been removed or altered.

The warranties and remedies are exclusive and all other warranties, express or implied, written or oral, including the implied warranties of merchantability or fitness for any particular purpose are excluded.

NovAtel shall not be liable for any loss, damage or expense arising directly or indirectly out of the purchase, installation, operation, use or licensing or products or services. In no event shall NovAtel be liable for special, indirect, incidental or consequential damages of any kind or nature due to any cause.

There are no user-serviceable parts in the GPSAntenna and no maintenance is required. If the unit is faulty, replace with another unit and return the faulty unit to NovAtel Inc. You must obtain a RETURN MATERIAL AUTHORIZATION (RMA) number by calling NovAtel Customer Service at 1-800-NOVATEL (U.S. and Canada only) or 403-295-4500 before shipping any product to NovAtel or a dealer. Once you have obtained an RMA number, you will be advised of proper shipping procedures to return any defective product. When returning any product to NovAtel, please return the defective product in the original packaging to avoid damage.

\*\* Before shipping any material to NovAtel or our Dealer, obtain a Return Material Authorization (RMA) number from the point of purchase. You may also visit our web site (<u>http://www.novatel.com</u>) and select Support | Repair Request from the side menu.

#### **Questions or Comments**

If you have any questions or comments, please contact NovAtel Customer Support using one of methods provided below.

E-mail: support@novatel.com

Web: www.novatel.com

Phone: 1-800-NOVATEL (International) or 403-295-4500 (U.S. & Canada)

Fax: 403-295-4501



© Copyright 2013 NovAtel Inc. All rights reserved. Unpublished rights reserved under international copyright laws. Free Manuals Download Website <u>http://myh66.com</u> <u>http://usermanuals.us</u> <u>http://www.somanuals.com</u> <u>http://www.4manuals.cc</u> <u>http://www.4manuals.cc</u> <u>http://www.4manuals.cc</u> <u>http://www.4manuals.com</u> <u>http://www.404manual.com</u> <u>http://www.luxmanual.com</u> <u>http://aubethermostatmanual.com</u> Golf course search by state

http://golfingnear.com Email search by domain

http://emailbydomain.com Auto manuals search

http://auto.somanuals.com TV manuals search

http://tv.somanuals.com