

Whole House Ventilator MODEL WHV-20

IMPORTANT SAFETY INSTRUCTIONS

WARNING: TO REDUCE THE RISK OF FIRE. ELECTRIC SHOCK, OR INJURY TO PERSONS, OBSERVE THE FOLLOWING:

- A. Use this unit only in the manner intended by the manufacturer. If you have questions, contact the manufacturer.
- B. Before servicing or cleaning unit, switch power off at service panel and lock service panel to prevent power from being switched on accidentally.
 When the service disconnecting means cannot be locked, securely fasten a prominent warning device, such as a tag, to the service panel.

CAUTION:

For general ventilating use only. Do not use to exhaust hazardous or explosive materials and vapors. **CAUTION:**

This unit has an unguarded impeller. Do not use in locations readily accessible to people or animals.

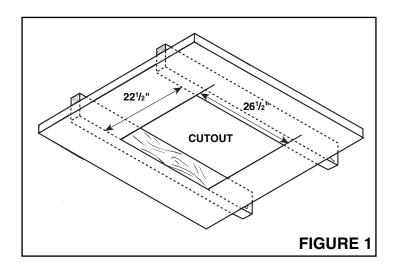
INSTALLATION INSTRUCTIONS

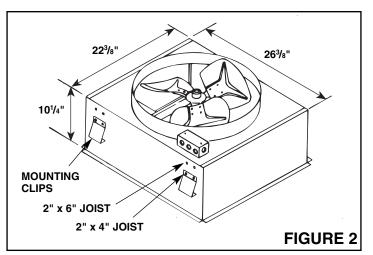
WARNING: TO REDUCE THE RISK OF FIRE, ELECTRIC SHOCK, OR INJURY TO PERSONS, OBSERVE THE FOLLOWING:

- A. Installation work and electrical wiring must be done by qualified person(s) in accordance with all applicable codes and standards, including fire-rated construction.
- B. Sufficient air is needed for proper combustion and exhausting of gases through the flue (chimney) of fuel burning equipment to prevent back drafting. Follow the heating equipment manufacturer's guideline and safety standards such as those published by the National Fire Protection Association (NFPA), and the American Society for Heating, Refrigeration, and Air Conditioning Engineers (ASHRAE), and the local code authorities.
- C. When cutting or drilling into wall or ceiling, do not damage electrical wiring and other hidden utilities.
- D. Ducted fans must always be vented to the outdoors.
- E. If this unit is to be installed over a tub or shower, it must be marked as appropriate for the application.
- F. NEVER place a switch where it can be reached from a tub or shower.

WARNING: To reduce the risk of fire or electric shock, use only NuTone specified solid-state speed control as indicated on this products data label.

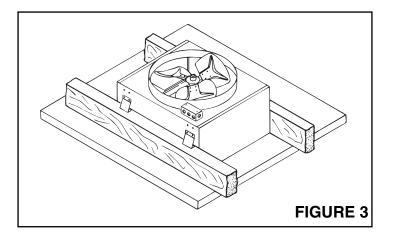
- Designed for installation between 24" OC ceiling joist with no framing necessary. If the building structure has 16" OC joist, this unit will require framing.
- Discharge opening requires one (1) square foot for every 750 CFM of fan rating.





FAN INSTALLATION

- 1. Select location for fan in ceiling.
- 2. Locate ceiling joists.
- 3. **Refer to Figure 1.** Using a right angle square to mark location of cutout for unit size $22^{1}/2^{"} \times 26^{1}/2^{"}$ long.
- 4. **Refer to Figure 2.** Cutout in ceiling must be directly in line with the inside face of joists.
- 5. **Refer to Figure 2.** The mounting clips on this unit are mounted for 2" x 4" construction. After determining size of joist, relocate the mounting clips if necessary and reassemble securely.
- 6. **Refer to Figure 3.** Push fan housing into ceiling cutout. Support clips will hold housing in place on joists.
- 7. Push fan housing flush to ceiling and drill mounting holes in joists through holes in housing and secure in place with screws provided (No. 12 x 1" wood screw.)



LOUVER INSTALLATION

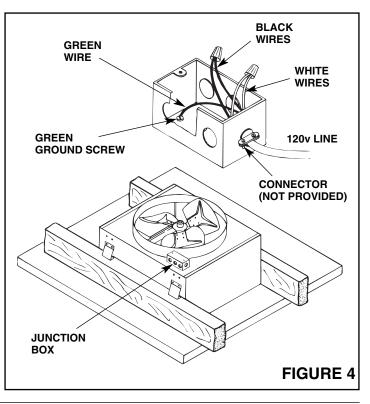
- 1. To assure proper adjustment, place the louver assembly on a flat surface. If necessary, adjust the position of the tension spring in the adjustment holes so the louvers close softly, yet firmly, but do not SLAM closed.
- 2. Mount louver to fan housing with screws provided (No. 8 x ¹/₂" truss head.) **DO NOT OVERTIGHTEN.**

WIRING

Refer to Figure 4.

- 1. Remove cover plate from junction box on top of fan housing.
- 2. Remove knockout in junction box. Thread (120v) power lead from wall switch into box using connector, and connect black to black, white to white. Connect green ground wire to grounding screw.
 - NOTE: BE SURE ALL WIRING COMPLIES WITH LOCAL CODE.

	NuTone	
	One Year Limited Warranty	
of one (1) year from the date of original	urrants to the original consumer purchaser of its products that such products will be free from defects in materials or workn jinal purchase. THERE ARE NO OTHER WARRANTIES, EXPRESS OR IMPLIED, INCLUDING, BUT NOT LIMITED TO BILITY OR FITNESS FOR A PARTICULAR PURPOSE.	
THIS WARRANTY DOES NOT EXFOR DUCTING. This warranty does	one will, at its option, repair or replace, without charge, any product or part which is found to be defective under normal us TEND TO FLUORESCENT LAMP STARTERS OR TUBES, FILTERS, DUCT, ROOF CAPS, WALL CAPS AND OTHER s not cover (a) normal maintenance and service or (b) any products or parts which have been subject to misuse, negliger her than by NuTone), faulty installation or installation contrary to recommended installation instructions.	ACCESSORIE
The duration of any implied warranty lasts, so the above limitation may no	ty is limited to the one year period as specified for the express warranty. Some states do not allow limitation on how long a ot apply to you.	n implied warra
NUTONE'S OBLIGATION TO REP	PAIR OR REPLACE, AT NUTONE'S OPTION, SHALL BE THE PURCHASER'S SOLE AND EXCLUSIVE REMEDY UN OT BE LIABLE FOR INCIDENTAL CONSEQUENTIAL OR SPECIAL DAMAGES ARISING OUT OF OR IN CONNECT	
NUTONE'S OBLIGATION TO REP WARRANTY. NUTONE SHALL NO PRODUCT USE OR PERFORMAN not apply to you. This warranty gives WARRANTY SERVICE: To qualify	OT BE LIABLE FOR INCIDENTAL, CONSEQUENTIAL OR SPECIAL DAMAGES ARISING OUT OF OR IN CONNECT NCE. Some states do not allow the exclusion or limitation of incidental or consequential damages, so the above limitation s you specific legal rights, and you may also have other rights, which vary from state to state. This warranty supersedes al for warranty service, you must (a) notify NuTone at the address stated below or telephone 1/800-543-8687, (b) g nd (c) describe the nature of any defect in the product or part. At the time of requesting warranty service, you must	TION WITH or exclusion ma Il prior warrantie give the model
NUTONE'S OBLIGATION TO REP WARRANTY. NUTONE SHALL NO PRODUCT USE OR PERFORMAN not apply to you. This warranty gives WARRANTY SERVICE: To qualify number and part identification an	OT BE LIABLE FOR INCIDENTAL, CONSEQUENTIAL OR SPECIAL DAMAGES ARISING OUT OF OR IN CONNECT NCE. Some states do not allow the exclusion or limitation of incidental or consequential damages, so the above limitation s you specific legal rights, and you may also have other rights, which vary from state to state. This warranty supersedes al for warranty service, you must (a) notify NuTone at the address stated below or telephone 1/800-543-8687, (b) g nd (c) describe the nature of any defect in the product or part. At the time of requesting warranty service, you must	TION WITH or exclusion ma Il prior warrantie give the model
NUTONE'S OBLIGATION TO REP WARRANTY. NUTONE SHALL NO PRODUCT USE OR PERFORMAN not apply to you. This warranty gives WARRANTY SERVICE: To qualify number and part identification an evidence of the original purchase	OT BE LIABLE FOR INCIDENTAL, CONSEQUENTIAL OR SPECIAL DAMAGES ARISING OUT OF OR IN CONNECT NCE. Some states do not allow the exclusion or limitation of incidental or consequential damages, so the above limitation s you specific legal rights, and you may also have other rights, which vary from state to state. This warranty supersedes al r for warranty service, you must (a) notify NuTone at the address stated below or telephone 1/800-543-8687, (b) g nd (c) describe the nature of any defect in the product or part. At the time of requesting warranty service, you must e date. Builder or Installer	TION WITH or exclusion ma Il prior warrantie give the model
NUTONE'S OBLIGATION TO REP WARRANTY. NUTONE SHALL NO PRODUCT USE OR PERFORMAN not apply to you. This warranty gives WARRANTY SERVICE: To qualify number and part identification an evidence of the original purchase Date of Installation Model No. and Product Description Residents of Alaska or Hawaii sho	OT BE LIABLE FOR INCIDENTAL, CONSEQUENTIAL OR SPECIAL DAMAGES ARISING OUT OF OR IN CONNECT NCE. Some states do not allow the exclusion or limitation of incidental or consequential damages, so the above limitation s you specific legal rights, and you may also have other rights, which vary from state to state. This warranty supersedes al r for warranty service, you must (a) notify NuTone at the address stated below or telephone 1/800-543-8687, (b) g nd (c) describe the nature of any defect in the product or part. At the time of requesting warranty service, you must e date. Builder or Installer	TION WITH or exclusion ma Il prior warrantie give the model



otice. 4820 Red Bank Road, Cincinnati, Ohio 45227 Printed in U.S.A., Rev. 5/01, Part No. 52278

Free Manuals Download Website <u>http://myh66.com</u> <u>http://usermanuals.us</u> <u>http://www.somanuals.com</u> <u>http://www.4manuals.cc</u> <u>http://www.4manuals.cc</u> <u>http://www.4manuals.cc</u> <u>http://www.4manuals.com</u> <u>http://www.404manual.com</u> <u>http://www.luxmanual.com</u> <u>http://aubethermostatmanual.com</u> Golf course search by state

http://golfingnear.com Email search by domain

http://emailbydomain.com Auto manuals search

http://auto.somanuals.com TV manuals search

http://tv.somanuals.com