

### TABLE OF CONTENTS

_		
١.	Introduction	1
2.	Important Safety Rules	2
	Getting Started	3
4.	Product Overview	4
5.	How To Operate Your O2-B™ Portable Oxygen Bar	5
6.	Using Aromatherapy	7
	Maintenance	8
8.	Troubleshooting	П
9.	Product Specifications	П
10.	30 Day Money Back Guarantee	12
11.	Warranty Registration Card	12/13
12.	One Year Limited Warranty	13
13.	Order Form	14
14.	Extended Warranty	Back Cover

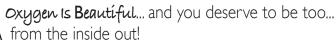
### INTRODUCTION


Thank you for purchasing the O2-B™\* Portable Oxygen Bar! We are confident you will be completely satisfied with this product for many years to come. So confident in fact that, if you're not buzzing to everyone about the O2-B™ Portable Oxygen Bar after breathing fresh, clean oxygen enriched air for 30 days, you can simply return it! We offer a 30 Day Money Back Guarantee (less S&H)! We also offer a 1 Year Limited Warranty. Details on both are provided in this manual.

The O2-B™ Portable Oxygen Bar produces 40% pure oxygen. The unit plugs into a standard wall (115V) outlet and can be used most everywhere. It features a convenient carrying handle for easy transport.

This Owner's Manual will acquaint you with the O2-B<sup>™</sup> Portable Oxygen Bar. Should you have any questions, your equipment provider will be happy to answer them for you. You can also visit **www.o2-b.com** or call us toll free at 866-432-0202.

Please be sure to read and understand all the information contained in this Owner's Manual before you operate your unit.







You can feel confident knowing that this product is listed to applicable UL Standards and requirements by Underwriters Laboratories Inc. and bears the mark.

\*O2-B™ is a trademark of O<sub>2</sub> Innovations™

Disclaimer: Any practices or advice given or offered by O2 Innovations<sup>TM</sup> is not intended to replace the services of your physician, or to provide an alternative to professional medical treatment. Where it suggests the possible usefulness of certain practices in relation to certain illnesses or symptoms, it does so solely for educational purposes—either to explore the relationship of natural breathing to health, or to expose the user to alternative healing approaches. None of these statements have been evaluated by the Food and Drug Administration. Products are not intended to diagnose, treat, cure or prevent any disease.

WARNING: Persons with any Medical Condition or Lung Disorder, including Asthma or Emphysema, should consult their Physician before using recreational

WARNING: Persons with any Medical Condition or Lung Disorder, including Asthma or Emphysema, should consult their Physician before using recreational oxygen. All products are for recreational use only. No medical claims are made nor should be made for any of these products shown. O₂ Innovations™ cannot and does not offer medical advice. All products warranted and guaranteed. Seller is not responsible for shipping delays. ALL RIGHTS RESERVED: All images are protected under international copyright law. Original photography/graphics ©2005 O₂ Innovations™ LLC; stock images from dreamstime® and Getty Images®.

## IMPORTANTSAFETY

When using electrical products, especially when children are present, basic safety precautions should always be followed, Read all instructions before using, Important information is highlighted by these terms:



**!** DANGER - Urgent safety information for hazards that will cause serious injury or death.



 $\stackrel{ extbf{P}}{}$  **WARNING** - Important safety information for hazards that might cause serious injury.



**CAUTION** - Information for preventing damage to the product.



**NOTE** - Information to which you should pay special attention.



#### / ! DANGER

To reduce the risk of serious or fatal injury from electrical shock:

- I. DO NOT use while bathing.
- 2. DO NOT place the product where it can be splashed by liquid or fall into bathtub, water or other liquid.
- 3. DO NOT reach for the unit in the event the unit falls into water. Unplug the unit immediately, then send it to your dealer or O2-B™ authorized service center for examination or repair.



#### riangle warning

- I. Check the electrical rating on the unit label and wall outlet before connecting the power cord.
- 2. Keep all electrical cords away from heated surfaces.
- 3. DO NOT operate this unit if it:
  - has been dropped or knocked heavily.
  - has been splashed by liquid.
  - has a damaged cord or plug.
  - is not working properly.
- 4. This device manufactures high levels of oxygen, which promotes rapid burning. DO NOT allow smoking or open flames within 5 feet of: (1) this device or (2) any oxygen carrying accessory. Use no oil, grease, or petroleum-based products on or near the unit. Disconnect the power cord from the electrical outlet before you clean or service the unit.
- 5. If the unit is turned on but not in use, DO NOT leave the Headset under covering or chair cushions. The oxygen will make the material flammable. Set the power switch (marked as "I/O") located at the back of the unit to the "O" (off) position when the Oxygen Bar is not in use.
- 6. Electrical shock hazard, DO NOT remove cover! Only your dealer or O2-B™ authorized technician should remove the cover.
- 7. DO NOT use extension cords with this unit. DO NOT overload wall outlets.



#### (!) CAUTION

DO NOT block the ventilation port located on the back of unit. DO NOT set base on carpet or other soft surface. This could cause air flow restriction and damage to unit.

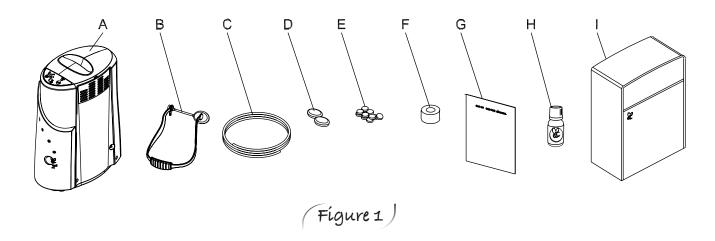


#### $^{(!)}$ NOTE

DO NOT use the O2-B™ Portable Oxygen Bar more than 30 minutes per session.

## GETTING STARTED

- I. Open the box containing your O2-B™ Portable Oxygen Bar, check the contents and make sure the following components are enclosed:
- A. O2-B™ Unit
- **B**. Headset
- c. Headset Hose
- **D.** Mouthpiece Covers
- **€.** Mouthpiece Filters
- F. Air Intake Filter
- 4. Owner's Manual with Warranty Card, Order Form, & Extended Warranty Offer
- H. Aromatherapy Bottle
- 1. Unit Cover

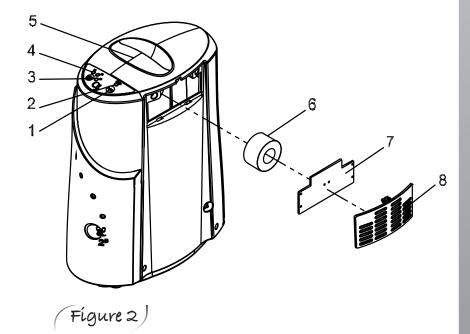


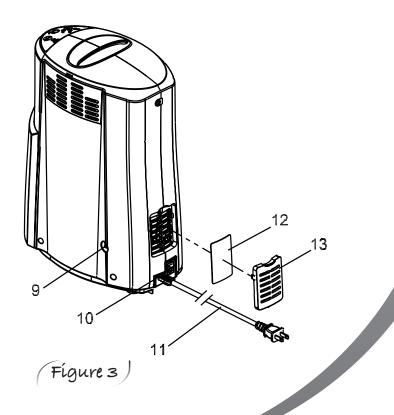
### If there are missing items, please contact the dealer where you purchased your O2-B<sup>™</sup> Portable Oxygen Bar.

- 2. Completely fill out the Warranty Card and return by mail.
- 3. It is recommended that you keep an extra Air Intake Filter on hand at all times as a replacement.

# 02-B™ Portable Oxygen Bar PRODUCT OVERVIEW

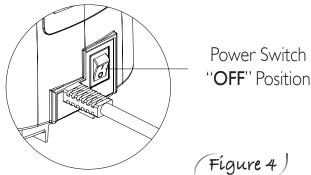
- I. On/Off Button
- 2. Power On LED
- 3. Start Timer Button
- 4. Timer Indicator LED
- 5. Unit Handle
- 6. Air Intake Filter
- 7. Side Cabinet Filter
- 8. Side Cabinet Filter Cover
- 9. Oxygen Outlet
- 10. Power Switch
- 11. Power Cord
- 12. Rear Cabinet Filter
- 13. Rear Cabinet Filter Cover





# HOW TO OPERATE YOUR 02-B™ Portable Oxygen Bar

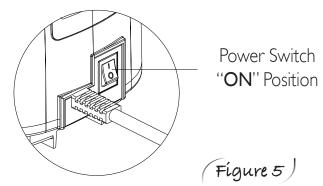
- I. Familiarize yourself with this unit.
- 2. Place unit on a stable, flat surface which is clean and free of dust. DO NOT set base on carpet or other soft surface. This could cause air flow restriction and damage to unit.
- 3. Check to see that the Power switch is in the "OFF" position. Plug power cord into electrical outlet.





Before attempting to start a cold unit, let the unit reach room temperature.

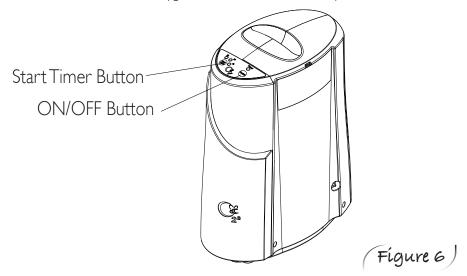
4. Press the Power Switch (at the rear lower position) to "I" (ON) position.



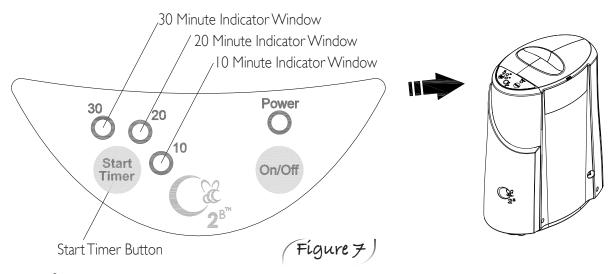
5. Press the ON/OFF button first and then press the Start Timer Button to start the unit.



Do not use the O2-B™ Portable Oxygen Bar more than 30 minutes per session.



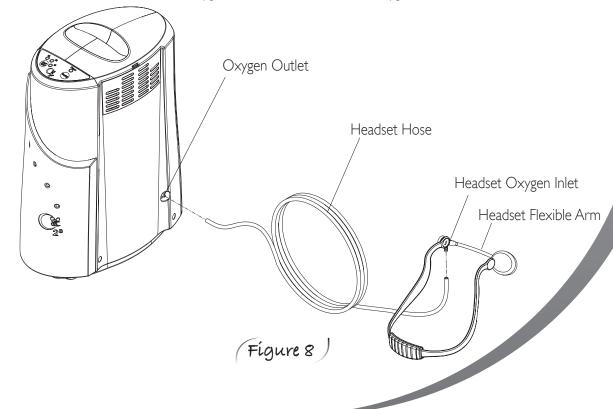
- 6. Set the running time by pressing the Start Timer Button as follows:
  - A. Press the Button one time and the unit will run 10 minutes, and the 10 minute indicator window will light.
  - B. Press the Button two times and the unit will run 20 minutes and the 20 minute indicator window will light.
  - C. Press the Button three times and the unit will run 30 minutes and the 30 minutes indicator window will light.
  - D. Press the Button a fourth time and the unit running time will be circulated to 10 minutes.





For optimal results, use your O2-B™ Portable Oxygen Bar daily.

7. Connect the Headset Hose to the Oxygen Outlet of O2-B™ Portable Oxygen Bar.



8. Position the Headset over your ears and adjust the position of the flexible arm by moving the arm in an up/down direction. Gently bend the flexible arm and place the mouthpiece 1/2 to 1 inch away from your nose. You may also place the mouthpiece 1/2 to 1 inch away from your mouth. If breathing through your nose, exhale through your mouth. If breathing through your mouth, exhale through your nose.



Figure 9

- 9. Take slow, even breaths for maximum benefit.
- 10. When the unit runs to the set time, the unit will stop automatically.
- 11. If want to run the unit again, repeat steps 5 to 6.
- 12. If the unit will not be used for a period of time, remove the power cord from electrical outlet.
- 13. When the unit is not in use, store the Headset and Headset Hose in the pocket of the Unit Cover.

### USING AROMATHERAPY

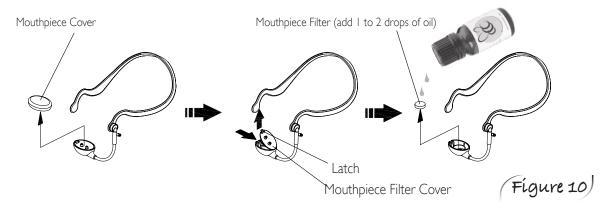
- 1. Remove the cloth Mouthpiece Cover from the Headset.
- 2. Press the latch on the Mouthpiece Filter Cover and remove cover.
- 3. Place no more than 1 to 2 drops of the aromatherapy provided with your O2-B™ Unit on the Mouthpiece Filter (additional filters may be purchased from a dealer near you or at o2-b.com).
- 4. Reinstall the Mouthpiece Filter Cover and cloth Mouthpiece Cover.



The aromatherapy product provided with your  $O2-B^{TM}$  Unit is non-toxic and is made from pure plant based extracts. Using any aromatherapy not recommended by or purchased from  $O2-B^{TM}$  may be harmful to your health, may damage the product and will void the warranty.



DO NOT swallow. Keep away from eyes. DO NOT use if pregnant. DO NOT use if you have asthma, epilepsy or allergies. DO NOT put on skin. Keep away from children and pets. Wash hands after use. Wipe spills immediately if product comes in contact with wooden surfaces, plastic or fabric.



### MAINTENANCE



#### Electrical shock hazard.

Do not attempt to open cabinet. If service is required, return unit to a qualified O2-B™ dealer or an authorized service center. Opening or tampering with the unit will void warranty.



#### Electrical shock hazard.

Turn off the unit and remove the Power Cord from the electrical outlet before maintenance.

#### Cleaning the O2-B™ Portable Oxygen Bar and Accessories

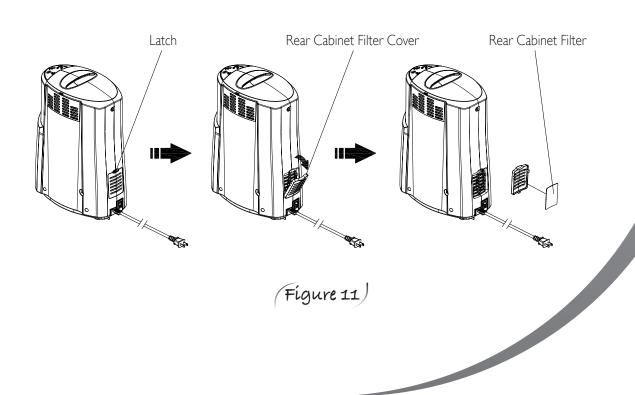
Please clean regularly to maintain your O2-B™ products in good condition. Refer to instructions below.

#### **Cleaning the Cabinet**

- 1. With the power switch in the "Off" position, disconnect the O2-B™ Unit from all external power sources.
- 2. Wipe the cabinet with a soft, clean cloth.

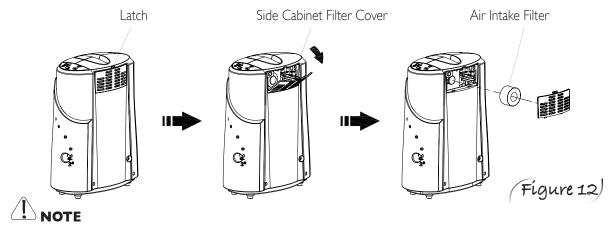
#### Cleaning the Rear Cabinet Filter and Cover: (Recommended weekly)

- 1. With the Power Switch in the "Off" position, disconnect the O2-B™ Unit from all external power sources.
- 2. Pull the tab on the latch of the Rear Cabinet Filter Cover with index and middle fingers to open it.
- 3. Take out the Rear Cabinet Filter.
- 4. Rinse it thoroughly with warm tap water.
- 5. Shake out water, put it in a dry place and allow it to air dry.
- 6. Replace the Rear Cabinet Filter.
- 7. Replace the Rear Cabinet Filter Cover.
- 8. Clean the Rear Cabinet Filter Cover once a week. Remove dust on filter cover by using a vacuum cleaner for household use.



#### Changing the Air Intake Filter: (Recommended Every 3 Months)

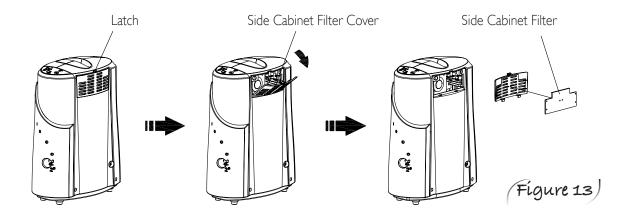
- I. With the Power Switch in the "Off" position, disconnect the O2-B™ Unit from all external power sources.
- 2. Press the latch on Side Cabinet Filter Cover and open the cover.
- 3. Replace the used Air Intake filter with a new one (Additional filters may be purchased from the dealer near you or at **o2-b.com**).
- 4. Reinstall Side Cabinet Filter Cover.



Do not substitute any other material for this Air Intake Filter. Substitution may lead to contamination or poor performance; use only O2-B™ CTA-08 filters. (Item # AF-100)

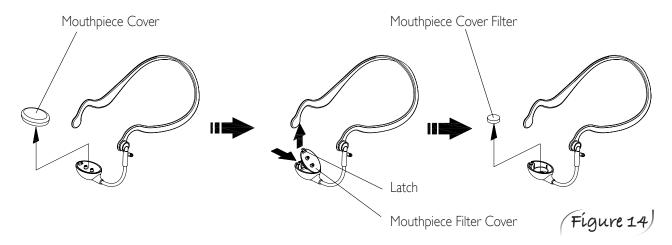
#### **Cleaning the Side Cabinet Filter and Cover: (Recommended Weekly)**

- I. With the Power Switch in the "Off" position, disconnect the O2-B™ Unit from all external power sources.
- 2. Pull the tab on the latch of the Side Cabinet Filter Cover with index and middle fingers to open it.
- 3. Take out the Side Cabinet Filter.
- 4. Rinse it thoroughly with tap water.
- 5. Shake out water and put it in a dry place and allow it to air dry.
- 6. Replace the Side Cabinet Filter.
- 7. Replace the Side Cabinet Filter Cover.
- 8. Clean the Side Cabinet Filter Cover once a week. Remove dust on Filter Cover by using a vacuum cleaner for household use.



#### **Mouthpiece Filter Change:**

- I. Remove the cloth Mouthpiece Cover from the Headset.
- 2. Press the latch on the Mouthpiece Filter Cover and remove the cover.
- 3. Replace the used Mouthpiece Filter with a new one (additional filters may be purchased from a dealer near you or at **o2-b.com**).
- 4. Reinstall Mouthpiece Filter Cover and cloth Mouthpiece Cover.
- 5. Replace Mouthpiece filter monthly.
- 6. Change Mouthpiece Filter every time a different aromatherapy essential oil is used.



#### Cleaning the Headset Hose and Headset:

- 1. Separate headset hose from unit and from headset. (Reverse directions on page 6, Figure 8).
- 2. Remove Mouthpiece Filter from Headset. (See Mouthpiece Filter Change above)
- 3. Soak Hose and Headset in warm water and an anti-bacterial/germicidal soap for 2-3 minutes.
- 4. Rinse thoroughly with warm water.
- 5. Allow to air dry in a clean, shady area.
- 6. Re-attach the parts to the unit:
  - Insert the Mouthpiece Filter into the Headset and replace the Mouthpiece Filter Cover.
  - Connect one end of the Headset Hose to the Unit.
  - Connect the other end of the Headset Hose to the Headset Oxygen Inlet.



DO NOT use washing detergent, benzene, thinner or alcohol, etc. It may damage, deteriorate or discolor the product.

DO NOT dry the product with a hair dryer or heater. It may cause deterioration or breakdown of the product.

### TROUBLESHOOTING

Your O2-B<sup>™</sup> CTA-08 Portable Oxygen Bar contains no user-serviceable parts. If you believe your unit is not working properly, **BEFORE YOU RETURN IT TO THE DEALER WHERE YOU PURCHASED IT OR TO O2-B**<sup>™</sup>, please take a few moments to check for these possible causes:

PROBLEM	ACTION
Unit does not turn on.	<ol> <li>Check power sources and connections.</li> <li>Check that your wall outlet is live.</li> <li>Check that power cord is not damaged.</li> </ol>
Motor runs, but no oxygen is emitted.	<ul><li>I. Check all hose connections.</li><li>2. Check for damaged hoses or hose kinks.</li><li>3. Check that filters are clean.</li></ul>
Limited oxygen flow	Check for damaged hoses or hose kinks.     Check voltage of wall outlet.     Check that filters are clean.
Emitted oxygen produces an unpleasant odor	<ul><li>I. Clean hoses, (Refer to page 10)</li><li>2. Clean headset, (Refer to page 10)</li><li>3. Replace mouthpiece filter, (Refer to page 10)</li></ul>

# 02-B™ CTA-08 Portable Oxygen Bar SPECIFICATIONS

Weight: (Compressor only) Dimensions: (Compressor only)	15 pound (6.8 kg)   (L) 6.4'' × (W)   1.9'' × (H)   16.3''   (162 × 303 × 415 mm)
Electrical Requirements:	A/C 115V~60Hz
Power Wattage:	100 watts under normal load
Oxygen Concentration:	40% (+/- 2%)
Oxygen Output Capacity:	3 LPM (liters per minute)
Ambient Operation Temperature Range: Humidity Range:	50° to 95°F (10° to 35°C) 30% to 75%
Transport/Storage Ambient Temperature: Humidity:	-13° to 158°F (-25° to 70°C) 10% to 90%

# **C**2B<sup>T</sup>

### Warranty Registration CTA-08

IMPORTANT! Please complete and return within the next 10 days

Please take a moment now to register your purchase. Your valuable input regarding this purchase helps us create the products you'll want in the future. You must return is card to receive your \$25 Rebate to thank you for your time.

Ge You	
\$25 Re	bate
Tou	ay:

The  $O_2$  Innovations<sup>TM</sup> O2-B<sup>TM</sup> Portable Oxygen Bar should meet or exceed your expectations. For optimal results, use your O2-B™ Portable Oxygen Bar daily for 30 days. If you are not completely satisfied, we are pleased to offer a thirty (30) Day Money Back Guarantee on your purchase. At  $O_2$  Innovations<sup>TM</sup>, no purchase is complete until you are satisfied. If, for any reason, you decide not to keep your O2-B™ Portable Oxygen Bar, you may return it to us within thirty (30) days of the ship date for a refund of the full purchase price minus shipping and handling fees. Items that have been worn, damaged and/or altered will not be refunded or **exchanged.** Please call (866) 432-0202 for a Return Merchandise Authorization number (RMA) and for shipping address and instructions. Please include proper documentation (original sales receipt) and return the unit, with ALL accessories, in its original box for a full refund of the purchase price (shipping, insurance and handling charges are not refundable.) The RMA number must be clearly marked on the outside of the box.



First Name Initial Last	Name
Street	Apt. No.
Street	Αρί.110.
City	State ZIP Code
<b>2.</b> Phone #:	You Spouse
3. Email Address:	3. Drink bottled water
4. Model #:	4. Smoke
(enter five (5) digits and letters, found on carton and in manual)  5. Serial #:	5. Drink alcoholic beverages
6. Date of purchase: Month Day Year	22. I plan to use my O2-B™ Portable Oxygen Bar:
7. Purchase Price: \$	(choose all that apply)
Was it on Sale? I. Yes 2. No	I. □ At home 2. □ At work
8. Where purchased:	
9. Date of Birth: Month Day Year	4. After traveling by air
<b>10.</b> Gender: I. ☐ Male 2.☐ Female	5. Because I have headaches or migraines
<ul><li>I. Marital Status: I. ☐ Married 2. ☐ Single</li><li>I2. What best describes your family income?</li></ul>	6. ☐ Because I smoke
1. ☐ Under \$15,000 5. ☐ \$50,000 - \$74,999	<ol> <li>☐ Before exercising</li> <li>☐ After exercising</li> </ol>
2. \$\sum \$15,000 - \$24,999  6. \$\sum \$75,000 - \$99,999	9. ☐ Because of high altitudes
3. \$\Bigsiz \$25,000 - \$34,999  7. \$\Bigsiz \$100,000 - \$149,999  \text{\$150,000}\$	10. ☐ To relax
4. \$\supers\$150,000 - \$49,999 8. Over \$150,000  13. Occupation: (check all that apply) You Spouse	II. ☐ To meditate
I. Professional/Technical	12. ☐ To increase energy and stamina 13. ☐ To ease a hangover
2. Upper Management/Executive	14. ☐ To enhance sexual energy
3. Middle Management	15. ☐ To increase concentration and alertness
4. Sales/Marketing   5. Clerical/Service Worker	16. ☐ Because of air pollution or smog
6. Tradesman/Machine	17. Other
7. Operator/Laborer	<b>23.</b> To help us understand our customers' lifestyles, please indicate the interests and activites in which you or your spouse
<b>14.</b> Are you or your spouse: You Spouse	enjoy participating on a <i>regular</i> basis.
I. A Homemaker?	I. Bicycling
2. Retired?   3. A Student?	2. Golf
5.7 (Staderit.	
	3. ☐ Physical Fitness/Exercise
	4. Running/Jogging
4. Self Employed/Business Owner? □ □     5. Working from a Home Office? □ □     6. In the Military? □ □	
4. Self Employed/Business Owner?	<ul> <li>4. Running/Jogging</li> <li>5. Snow Skiing</li> <li>6. Tennis</li> <li>7. Camping/Hiking</li> </ul>
4. Self Employed/Business Owner?	<ul> <li>4. Running/Jogging</li> <li>5. Snow Skiing</li> <li>6. Tennis</li> <li>7. Camping/Hiking</li> <li>8. Fishing</li> </ul>
4. Self Employed/Business Owner?	<ul> <li>4. Running/Jogging</li> <li>5. Snow Skiing</li> <li>6. Tennis</li> <li>7. Camping/Hiking</li> <li>8. Fishing</li> <li>9. Hunting/Shooting</li> </ul>
4. Self Employed/Business Owner?	<ul> <li>4.  Running/Jogging</li> <li>5.  Snow Skiing</li> <li>6.  Tennis</li> <li>7.  Camping/Hiking</li> <li>8.  Fishing</li> <li>9.  Hunting/Shooting</li> <li>10. Horseback Riding</li> <li>11. Powerboating</li> </ul>
4. Self Employed/Business Owner?	<ul> <li>4.  Running/Jogging</li> <li>5.  Snow Skiing</li> <li>6.  Tennis</li> <li>7.  Camping/Hiking</li> <li>8.  Fishing</li> <li>9.  Hunting/Shooting</li> <li>10.  Horseback Riding</li> <li>11.  Powerboating</li> <li>12.  Sailing</li> </ul>
4. Self Employed/Business Owner?	<ul> <li>4. Running/Jogging</li> <li>5. Snow Skiing</li> <li>6. Tennis</li> <li>7. Camping/Hiking</li> <li>8. Fishing</li> <li>9. Hunting/Shooting</li> <li>10. Horseback Riding</li> <li>11. Powerboating</li> <li>12. Sailing</li> <li>13. Grandchildren</li> </ul>
4. Self Employed/Business Owner?	<ul> <li>4. Running/Jogging</li> <li>5. Snow Skiing</li> <li>6. Tennis</li> <li>7. Camping/Hiking</li> <li>8. Fishing</li> <li>9. Hunting/Shooting</li> <li>10. Horseback Riding</li> <li>11. Powerboating</li> <li>12. Sailing</li> <li>13. Grandchildren</li> <li>14. Needlework/Knitting/Sewing</li> </ul>
4. Self Employed/Business Owner?	<ul> <li>4. Running/Jogging</li> <li>5. Snow Skiing</li> <li>6. Tennis</li> <li>7. Camping/Hiking</li> <li>8. Fishing</li> <li>9. Hunting/Shooting</li> <li>10. Horseback Riding</li> <li>11. Powerboating</li> <li>12. Sailing</li> <li>13. Grandchildren</li> </ul>
4. Self Employed/Business Owner?	4. Running/Jogging 5. Snow Skiing 6. Tennis 7. Camping/Hiking 8. Fishing 9. Hunting/Shooting 10. Horseback Riding 11. Powerboating 12. Sailing 13. Grandchildren 14. Needlework/Knitting/Sewing 15. Flower Gardening 16. Vegetable Gardening 17. Automotive Work
4. Self Employed/Business Owner?	4. Running/Jogging 5. Snow Skiing 6. Tennis 7. Camping/Hiking 8. Fishing 9. Hunting/Shooting 10. Horseback Riding 11. Powerboating 12. Sailing 13. Grandchildren 14. Needlework/Knitting/Sewing 15. Hower Gardening 16. Vegetable Gardening 17. Automotive Work 18. Electronics
4. Self Employed/Business Owner?	4. Running/Jogging 5. Snow Skiing 6. Tennis 7. Camping/Hiking 8. Fishing 9. Hunting/Shooting 10. Horseback Riding 11. Powerboating 12. Sailing 13. Grandchildren 14. Needlework/Knitting/Sewing 15. Hower Gardening 16. Vegetable Gardening 17. Automotive Work 18. Electronics 19. Home Workshop/Do-It-Yourself
4. Self Employed/Business Owner?	4. Running/Jogging 5. Snow Skiing 6. Tennis 7. Camping/Hiking 8. Fishing 9. Hunting/Shooting 10. Horseback Riding 11. Powerboating 12. Sailing 13. Grandchildren 14. Needlework/Knitting/Sewing 15. Hower Gardening 16. Vegetable Gardening 17. Automotive Work 18. Electronics
4. Self Employed/Business Owner?	4. Running/Jogging 5. Snow Skiing 6. Tennis 7. Camping/Hiking 8. Fishing 9. Hunting/Shooting 10. Horseback Riding 11. Powerboating 12. Sailing 13. Grandchildren 14. Needlework/Knitting/Sewing 15. Hower Gardening 16. Vegetable Gardening 17. Automotive Work 18. Electronics 19. Home Workshop/Do-It-Yourself 20. Recreation Vehicles 21. Listen to Records/Tapes/CDs 22. Surf the Internet
4. Self Employed/Business Owner?	4. Running/Jogging 5. Snow Skiing 6. Tennis 7. Camping/Hiking 8. Fishing 9. Hunting/Shooting 10. Horseback Riding 11. Powerboating 12. Sailing 13. Grandchildren 14. Needlework/Knitting/Sewing 15. Hower Gardening 16. Vegetable Gardening 17. Automotive Work 18. Electronics 19. Home Workshop/Do-It-Yourself 20. Recreation Vehicles 21. Listen to Records/Tapes/CDs 22. Surf the Internet 23. Avid Book Reading
4. Self Employed/Business Owner?	4. Running/Jogging 5. Snow Skiing 6. Tennis 7. Camping/Hiking 8. Fishing 9. Hunting/Shooting 10. Horseback Riding 11. Powerboating 12. Sailing 13. Grandchildren 14. Needlework/Knitting/Sewing 15. Flower Gardening 16. Vegetable Gardening 17. Automotive Work 18. Electronics 19. Home Workshop/Do-It-Yourself 20. Recreation Vehicles 21. Listen to Records/Tapes/CDs 22. Surf the Internet 23. Avid Book Reading 24. Bible Devotional Reading
4. Self Employed/Business Owner?	4. Running/Jogging 5. Snow Skiing 6. Tennis 7. Camping/Hiking 8. Fishing 9. Hunting/Shooting 10. Horseback Riding 11. Powerboating 12. Sailing 13. Grandchildren 14. Needlework/Knitting/Sewing 15. Hower Gardening 17. Automotive Work 18. Electronics 19. Home Workshop/Do-It-Yourself 20. Recreation Vehicles 21. Listen to Records/Tapes/CDs 22. Surf the Internet 23. Avid Book Reading 24. Bible Devotional Reading 25. Health/Natural Foods
4. Self Employed/Business Owner?	4. Running/Jogging 5. Snow Skiing 6. Tennis 7. Camping/Hiking 8. Fishing 9. Hunting/Shooting 10. Horseback Riding 11. Powerboating 12. Sailing 13. Grandchildren 14. Needlework/Knitting/Sewing 15. Hower Gardening 16. Vegetable Gardening 17. Automotive Work 18. Electronics 19. Home Workshop/Do-It-Yourself 20. Recreation Vehicles 21. Listen to Records/Tapes/CDs 22. Surf the Internet 23. Avid Book Reading 24. Bible Devotional Reading 25. Health/Natural Foods 26. Photography 27. Attending Cultural/Arts Events
4. Self Employed/Business Owner?	4. Running/Jogging 5. Snow Skiing 6. Tennis 7. Camping/Hiking 8. Fishing 9. Hunting/Shooting 10. Horseback Riding 11. Powerboating 12. Sailing 13. Grandchildren 14. Needlework/Knitting/Sewing 15. Hower Gardening 16. Vegetable Gardening 17. Automotive Work 18. Electronics 19. Home Workshop/Do-It-Yourself 20. Recreation Vehicles 21. Listen to Records/Tapes/CDs 22. Suf the Internet 23. Avid Book Reading 24. Bible Devotional Reading 25. Health/Natural Foods 26. Photography 27. Attending Cultural/Arts Events 28. Fashion Clothing
4. Self Employed/Business Owner?	4. Running/Jogging 5. Snow Skiing 6. Tennis 7. Camping/Hiking 8. Fishing 9. Hunting/Shooting 10. Horseback Riding 11. Powerboating 12. Sailing 13. Grandchildren 14. Needlework/Knitting/Sewing 15. Hower Gardening 16. Vegetable Gardening 17. Automotive Work 18. Electronics 19. Home Workshop/Do-It-Yourself 20. Recreation Vehicles 21. Listen to Records/Tapes/CDs 22. Suf the Internet 23. Avid Book Reading 24. Bible Devotional Reading 25. Health/Natural Foods 26. Photography 27. Attending Cultural/Arts Events 28. Fashion Clothing 29. Fine Arts/Antiques
4. Self Employed/Business Owner?	4. Running/Jogging 5. Snow Skiing 6. Tennis 7. Camping/Hiking 8. Fishing 9. Hunting/Shooting 10. Horseback Riding 11. Powerboating 12. Sailing 13. Grandchildren 14. Needlework/Knitting/Sewing 15. Hower Gardening 16. Vegetable Gardening 17. Automotive Work 18. Electronics 19. Home Workshop/Do-It-Yourself 20. Recreation Vehicles 21. Listen to Records/Tapes/CDs 22. Surf the Internet 23. Avid Book Reading 24. Bible Devotional Reading 25. Health/Natural Foods 26. Photography 27. Attending Cultural/Arts Events 28. Fashion Clothing 29. Fine Arts/Antiques 30. Foreign Travel
4. Self Employed/Business Owner?	4. Running/Jogging 5. Snow Skiing 6. Tennis 7. Camping/Hiking 8. Fishing 9. Hunting/Shooting 10. Horseback Riding 11. Powerboating 12. Sailing 13. Grandchildren 14. Needlework/Knitting/Sewing 15. Hower Gardening 16. Vegetable Gardening 17. Automotive Work 18. Electronics 19. Home Workshop/Do-It-Yourself 20. Recreation Vehicles 21. Listen to Records/Tapes/CDs 22. Suf the Internet 23. Avid Book Reading 24. Bible Devotional Reading 25. Health/Natural Foods 26. Photography 27. Attending Cultural/Arts Events 28. Fashion Clothing 29. Fine Arts/Antiques
4. Self Employed/Business Owner?	4. Running/Jogging 5. Snow Skiing 6. Tennis 7. Camping/Hiking 8. Fishing 9. Hunting/Shooting 10. Horseback Riding 11. Powerboating 12. Sailing 13. Grandchildren 14. Needlework/Knitting/Sewing 15. Hower Gardening 17. Automotive Work 18. Electronics 19. Home Workshop/Do-It-Yourself 20. Recreation Vehicles 21. Listen to Records/Tapes/CDs 22. Surf the Internet 23. Avid Book Reading 24. Bible Devotional Reading 25. Health/Natural Foods 26. Photography 27. Attending Cultural/Arts Events 28. Fashion Clothing 29. Fine Arts/Antiques 30. Foreign Travel 31. Cruise Ship Vacations 32. Travel in USA 33. Coin/Stamp Collecting
4. Self Employed/Business Owner?	4. Running/Jogging 5. Snow Skiing 6. Tennis 7. Camping/Hiking 8. Fishing 9. Hunting/Shooting 10. Horseback Riding 11. Powerboating 12. Sailing 13. Grandchildren 14. Needlework/Knitting/Sewing 15. Hower Gardening 16. Vegetable Gardening 17. Automotive Work 18. Electronics 19. Home Workshop/Do-It-Yourself 20. Recreation Vehicles 21. Listen to Records/Tapes/CDs 22. Surf the Internet 23. Avid Book Reading 24. Bible Devotional Reading 25. Health/Natural Foods 26. Photography 27. Attending Cultural/Arts Events 28. Fashion Clothing 29. Fine Arts/Antiques 30. Foreign Travel 31. Cruise Ship Vacations 32. Travel in USA 33. Coin/Stamp Collecting 34. Collectibles/Collections
4. Self Employed/Business Owner?	4. Running/Jogging 5. Snow Skiing 6. Tennis 7. Camping/Hiking 8. Fishing 9. Hunting/Shooting 10. Horseback Riding 11. Powerboating 12. Sailing 13. Grandchildren 14. Needlework/Knitting/Sewing 15. Hower Gardening 16. Vegetable Gardening 17. Automotive Work 18. Electronics 19. Home Workshop/Do-It-Yourself 20. Recreation Vehicles 21. Listen to Records/Tapes/CDs 22. Surf the Internet 23. Avid Book Reading 24. Bible Devotional Reading 25. Health/Natural Foods 26. Photography 27. Attending Cultural/Arts Events 28. Fashion Clothing 29. Fine Arts/Antiques 30. Foreign Travel 31. Cruise Ship Vacations 32. Travel in USA 33. Coin/Stamp Collecting 34. Collectibles/Collections 35. Our Nation's Heritage
4. Self Employed/Business Owner?	4. Running/Jogging 5. Snow Skiing 6. Tennis 7. Camping/Hiking 8. Fishing 9. Hunting/Shooting 10. Horseback Riding 11. Powerboating 12. Sailing 13. Grandchildren 14. Needlework/Knitting/Sewing 15. Hower Gardening 16. Vegetable Gardening 17. Automotive Work 18. Electronics 19. Home Workshop/Do-It-Yourself 20. Recreation Vehicles 21. Listen to Records/Tapes/CDs 22. Surf the Internet 23. Avid Book Reading 24. Bible Devotional Reading 25. Health/Natural Foods 26. Photography 27. Attending Cultural/Arts Events 28. Fashion Clothing 29. Fine Arts/Antiques 30. Foreign Travel 31. Cruise Ship Vacations 32. Travel in USA 33. Coin/Stamp Collecting 34. Collectibles/Collections
4. Self Employed/Business Owner?	4. Running/Jogging 5. Snow Skiing 6. Tennis 7. Camping/Hiking 8. Fishing 9. Hunting/Shooting 10. Horseback Riding 11. Powerboating 12. Sailing 13. Grandchildren 14. Needlework/Knitting/Sewing 15. Hower Gardening 16. Vegetable Gardening 17. Automotive Work 18. Electronics 19. Home Workshop/Do-It-Yourself 20. Recreation Vehicles 21. Listen to Records/Tapes/CDs 22. Suff the Internet 23. Avid Book Reading 24. Bible Devotional Reading 24. Bible Devotional Reading 25. Health/Natural Foods 26. Photography 27. Attending Cultural/Arts Events 28. Fashion Clothing 29. Fine Arts/Antiques 30. Foreign Travel 31. Cruise Ship Vacations 32. Travel in USA 33. Coin/Stamp Collecting 34. Collectibles/Collections 35. Our Nation's Heritage 36. Real Estate Investments

41. Wildlife/Environmental Issue
42. ☐ Dieting/Weight Control
43. ☐ Science/New Technology
44. ☐ Self-Improvement
45. ☐ Walking for Health
46. ☐ Watching Sports on TV
47. ☐ Home Video Recording

48. Moneymaking Opportunities





Thank you for taking the time to answer these questions. Your responses will help O2 Innovations™ deliver higher quality products and services in the future. We at O<sub>2</sub> Innovations™ would like to contact you from time to time with additional questions and information about future give-aways and new, innovative oxygen products and services, that will further enhance your enjoyment of life. If you would prefer not to participate in these additional mailings from O<sub>2</sub> Innovations™ please check here  $\square$ .

© 2005 O2 Innovations™, LLC All rights reserved.

TAPE HERE

FOLD LINE Please seal with tape. DO NOT STAPLE. TAPE HERE

FOLD LINE

#### 

WEST PITTSTON PA 18643-1660 600 LUZERNE AVE STE 3 SNOITAYONNI SO "Snoite yations"

postage. without proper not deliver Post Office will Postage Required First-Class

80-ATD

**One Year Limited Warranty** 

The compressor portion of the O2-B<sup>™</sup> Portable Oxygen Bar is warranted to be free from defective workmanship and materials for a period of one (I) year from date of purchase.

Any defective part(s) will be repaired or replaced at the option of  $O_2$  Innovations  $^{\text{TM}}$  if the unit has not been tampered with or used improperly during that period. Make certain that any malfunction is not due to inadequate cleaning or failure to follow the instructions. If repair is necessary, contact your O<sub>2</sub> Innovations™ Equipment Provider or O<sub>2</sub> Innovations T for instructions.

✓!\ NOTE

This warranty does not cover providing a loaner unit, compensating for costs incurred in rental while said unit is under repair, or costs for labor incurred in repairing or replacing defective

Normal wear and tear are not covered by this warranty. This warranty extends only to the original consumer purchaser and is not transferable. In addition, proof of purchase must be demonstrated. This warranty is void if the product has been subject to accident, misuse, abuse, shipment or transit; improper maintenance or repair or unauthorized modification or repair This warranty does not apply to repairs or replacement in the case of improper storage, improper care or cleaning; use of unauthorized parts, accessories or attachments; operations contrary to manufacturer's operating instructions; damage caused by electrical power wiring, systems or utilities; fire, flood, natural disasters or conditions beyond the control of the owner, operator, or O₂ Innovations™. This limited warranty is the only written or express warranty given by O₂ Innovations™ unless an extended warranty is purchased by the consumer,

Repair or replacement of the product (or, if repair or replacement is not feasible, a refund of the purchase price) is the exclusive remedy of the consumer under this warranty. You acknowledge and agree that replacement product, at the sole option of  $O_2$  Innovations  $^{\text{TM}}$ , may be a new, renewed or comparable product. A replacement product is covered only for the original warranty period. When the warranty on the original product expires, the warranty on the replacement product also expires.

THERE IS NO OTHER EXPRESS WARRANTY, IMPLIED WAR-RANTIES, INCLUDING THOSE OF MERCHANTABILITY AND FITNESS FOR A PARTICULAR PURPOSE, ARE LIMITED TO THE DURATION OF THE EXPRESS LIMITED WARRANTY AND TO THE EXTENT PERMITTED BY LAW ANY AND ALL IMPLIED
WARRANTIES ARE EXCLUDED. THIS IS THE EXCLUSIVE
REMEDY AND LIABILITY FOR CONSEQUENTIAL AND INCI-DENTAL DAMAGES UNDER ANY AND ALL WARRANTIES ARE EXCLUDED TO THE EXTENT EXCLUSION IS PERMIT-TED BY LAW, SOME STATES DO NOT ALLOW LIMITATIONS ON HOW LONG AN IMPLIED WARRANTY LASTS, OR THE LIMITATION OR EXCLUSION OF CONSEQUENTIAL OR INCIDENTAL DAMAGES, SO THE ABOVE LIMITATION OR EXCLUSION MAY NOT APPLY TO YOU.

This warranty gives you specific legal rights, and you may also have other rights, which vary from state to state.

Procedure for Warranty Repairs or Replacement

If warranty service is necessary, the original purchaser must use the "Contact Us" link at o2-b.com or call O2 Innovations™ at (866) 432-0202, in advance, for a Return Merchandise Authorization number. This number must be marked clearly on the exterior of the package. The original purchaser must pack the complete O2-B  $^{\rm M}$  Portable Oxygen Bar unit securely and send it postage paid with a description of the defect, your name, address and telephone number, proof of purchase and a check or money order for \$25.00 to cover return postage and handling to O<sub>2</sub> Innovations™, 600 Luzerne Avenue, West Pittston, PA 18643, or to an Authorized Service Center, as directed by O2

We will not process returns that are missing proper documentation and/or shipping and handling charges.

Remember..

Please record below the model and serial numbers found on the product and the purchase date. Also, please fill out the warranty/product registration card promptly. It will be easier for us to notify you if necessary.

MODEL#	
SERIAL#	

DATE PURCHASED

# Order Form

REMEMBER to order extra filters to keep your O2-B™ Portable Oxygen Bar in top condition for many years of happy, healthy breathing! Try a different aromatherapy essential oil and order an O2-B™ Portable Oxygen Bar for a friend!

CD-100 Set of Relaxation CDs (6)

OH-100 Aromatherapy
(10 ML bottle)
Bee Happy





OC-100 Aromatherapy (10 ML bottle) Bee Calm

MF-100 Mouthpiece Filters
(12 pack)

MC-100
Mouthpiece Covers
(2 pack)

AF-100
Rear Cabinet Filter

AF-100
Side Cabinet Filter

Py

HS-100 Headset

HO-100 Headset Hose

 $C_{2^{\mathbb{B}^{m}}}$ 

CUT >-

### O2-B™ Portable Oxygen Bar & Accessories Order Form

2 <sup>™</sup>	CUSTOMER INFORMATION (please	print)		NOTE: No delive	ery to P.O. Boxes
	Name M.I. Last	t Name		or APO a	addresses.
Complet	te Street Address		Apt. / Suit	e #	
Gunpa			7,547,541.		
City		State	ZIP Code	Daytime Phone N	umbor
JILY		State	Zii Code	Daytime Hone N	diffici
-Mail					
	NFORMATION				
tem#	ltem	Quantity	0	Promo Code	Total
TA-08	O2-B™ Portable Oxygen Bar	Ц	\$ 699.00 each		\$
S-100	Headset (includes 12 filters, 2 mouthpiece covers)	Ц	\$ 39.95 each		\$
O-100	Headset Hose (6.5 feet)		\$ 14.95 each		\$
F-100	Mouthpiece Filters (12 pack)		\$ 12.95 each		\$
F-100	Air Intake Filter		\$ 12.95 each		\$
IC-100	Mouthpiece Covers (2 pack)		\$ 14.95 each		\$
F-100	Rear Cabinet Filter		\$ 11.95 each		\$
-100	Side Cabinet Filter		\$ 11.95 each		\$
D-100	Set of Relaxation CDs (6)		\$ 60.00 each set	\$ 29.95 each set	\$
H-100	Aromatherapy (10 ML bottle) Bee Happy		\$ 18.00 each		\$
C-100	Aromatherapy (10 ML bottle) Bee Calm		\$ 18.00 each		\$
hipping &	& HANDLING Handling for the O2-B™ Portable Oxygen Bar is ments of any product outside the Continental Ur				
		For	all other items include	\$ 4.95 S/H <u>EACH</u>	\$
			Residents include 6% Sale	es Tax	\$
	heck or Money Order payable to: O <sub>2</sub> Innovations™ <b>PF PAYMENT: DO NOT SEND CASH</b> Allow  Allow	Tot 2-6 weeks for de	al Amount Due		\$
	oney Order (VISA Mastercard American Express Discover	2-0 weeks for de		2 4 4:	
			CVM#:	e 3 or 4 digit code on the front eack or your credit card) Exp. Date: _	
ard Holder's S	ignature.	Name as it appears on o	rand:	(Plo	ase Print)

8/2005

Fax order to: 570-655-7710 or Place order form and payment in envelope and send to: O₂ Innovations™ 600 Luzerne Avenue, West Pittston, PA 18643. You may also order at **www.o2-b.com** or by calling 866-432-0202. Credit card orders only please. Prices subject to change without notice.

oxygen Is Beautiful™

02
<b>™</b>
<sup>2</sup> <sup>8</sup> ✓

Produ

PLEASE COMPLETE AND FORWARD THIS CARD WITHIN 30 DAYS.

#### PROTECT YOUR INVESTMENT

Address:		Suite/Apt/Box:	
Phone:()	Email:		
City:	State:	Postal Code:	
Model #:	Serial #:		
Date Purchased:			
Product Price: \$	Warranty Price: \$		
	PA Residents Add 6% Sales Tax: \$		
	- 14		

**DO NOT SEND CASH** 

Please Make Check or Money Order payable to: O<sub>2</sub> Innovations™

Check Money Order VISA Mastercard American Express Discover Credit Card #:

Expiration Date: Signature:

Name On Card:

Mail to: O<sub>2</sub> Innovations™, 600 Luzerne Avenue, West Pittston, PA 18643

Terms & conditions should be reviewed for applicable exclusions. Available Only in 50 states & Puerto Rico.

If you have any questions or need more information, please visit www.o2-b.com. To order by phone, please call 866-432-0202.

Extended Warranty


Don't Fix It... Exchange It! Protect your investment and breathe easy! Receive a one-time replacement of your O2-B™ Portable Oxygen Bar, quick and hassle free, following your existing warranty. Insured by AIG one of the world's leading insurance providers.



1 Year Warranty \$99.00

2 Year Warranty \$149.00

Oxygen Is Beautiful"



(Please Print)

inn Cvations™

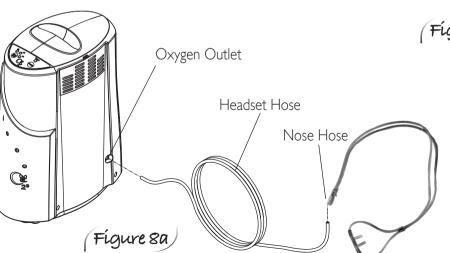
O<sub>2</sub> Innovations<sup>™</sup> • 600 Luzerne Avenue, West Pittston, PA 18643 866-432-0202 • 570-655-3700 • FAX 570-655-7710 www.o2innovations.com

Oxygen Is Beautiful™

#### HOW TO CONNECT THE NOSE HOSE

to the Headset Hose of Your O2-B™ Portable Oxygen Bar

- Connect one end of the Headset Hose to the Oxygen Outlet of the O2-B™ Portable Oxygen Bar as shown in the Owner's Manual on Page 6 in Figure 8.
- 2. Connect the other end of the Headset Hose to the end of the Nose Hose. See Figure 8a below.
- 3. See Figure 8b to position the Nose Hose comfortably on your head.





rigureso

Nose Hose close-up shows attachment to Headset Hose and Nasal Inserts Free Manuals Download Website

http://myh66.com

http://usermanuals.us

http://www.somanuals.com

http://www.4manuals.cc

http://www.manual-lib.com

http://www.404manual.com

http://www.luxmanual.com

http://aubethermostatmanual.com

Golf course search by state

http://golfingnear.com

Email search by domain

http://emailbydomain.com

Auto manuals search

http://auto.somanuals.com

TV manuals search

http://tv.somanuals.com