Panasonic



AG-AC90A Memory Card Camera Recorder

INCOM

(AG-AC90AP, AG-AC90AAN) *The microphone shown in the photo is an option.









BMOS

ALLES .

AVCCAM 3-Year Warranty Repair Program*

* AG-AC90A users qualify for a 3-year warranty on repairs. Download from Www.Somanuals.com. All Manuals Search And Download.

Featuring a Wide-Angle/High-Powered Zoom Lens and High-Sensitivity BSI Type 3MOS Sensors, This Stylish AVCCAM Includes the Smooth Operation of Triple Manual Rings.

Slide-Retractable LCD Touch Panel

This versatile LCD serves as a high-definition, approx. 1,152,000 dots monitor and menusetting touch panel. When not in use, it slides into the handle front for extra mobility and safety. It also rotates 270 degrees vertically for easy high-angle, low-angle and self-interview shooting.

Highly Functional Controls

The control panel offers both multifunctional versatility and easy operation. Frequently used functions have large, distinct buttons in an easy-to-recognize layout. Large audio level dials are also designed for both safety and operating ease.

Large-Capacity Battery Included

MANU

QUICK STARI

A large-capacity 5,400 mAh battery comes included, to give you around 6 hours of continuous shooting in PH mode.

Triple Manual Rings

Focus, zoom and iris rings are positioned on the lens barrel. This enables speedy and intuitive camera work.



XLR Mic/Line Input

The AG-AC90A comes equipped with 2-channel XLR audio input terminals for external mic or line recording use. It also has a 48 V phantom power supply.

29.8 mm Wide-Angle 12x Zoom

The zoom lens combines F1.5 (at the widest angle) high speed and 29.8 mm (35 mm equivalent) wide-angle with highpowered 12x optical zooming. Nano Surface Coating minimizes ghosts and flaring.

Panasonic's AG-AC90A AVCCAM combines the high image quality, advanced functions and easy operation that professionals demand in a stylish, easy-to-handle design. It features an F1.5 lens that extends from 29.8mm wide-angle to 12x zoom, and high-sensitivity, high-image-quality (backside illumination type) 3MOS image sensors. In addition to high-quality professional PS/PH mode (1920 x 1080) recording, the AG-AC90A supports PM mode (1280 x 720) and low-bit-rate CS mode (720 x 480) for delivery over a network. When combined with an Eye-Fi card, it fits right into production workflows that use networks to transfer data files to PCs and upload to cloud servers. Other professional operating features include Triple Manual Rings (focus, zoom and iris), XLR Microphone/Audio Inputs, and remote terminals to provide the system capabilities that professional applications require.

Shooting Angles, Image Quality, Mobility, Operating Ease - No Compromises in This



29.8mm Wide Angle to 12x Zoom Lens

This high-powered zoom lens can be used in all areas from news gathering to image production field. It goes from 29.8 mm (35 mm equivalent) wide-angle to 12x zoom. Panasonic's unique Nano Surface Coating minimizes ghosts and flaring, and the high-speed F1.5 (at the widest angle) enables extremely clear image rendering.

High-Sensitivity BSI Type 3MOS Sensors


Three (RGB) 1/4.7 type MOS image sensors have an effective pixel count of 2,680,000 pixels. In addition to high BSI (backside illumination) sensitivity and excellent 3MOS color reproduction, 4x dense pixel shifting technology achieves high resolution. This lets you record highquality Full-HD (1920x1080) images even in dim lighting. The image processing circuit, which is tuned for professional use, produces highly natural gradation and detail.

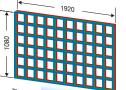
Three Manual Rings -Zoom, Focus, Iris

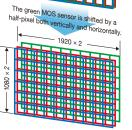
The lens barrel is equipped with manual rings for focus, zoom and iris to enable speedy and intuitive camera work.



General multi coating lens







4x dense pixel shifting technology (concept image)

5-Axis Hybrid Hand-Shake Correction

The AG-AC90A features 5-Axis Hybrid OIS (Optical Image Stabilizer/ hand-shake correction). This powerful image stabilizer combines the advantages of both optical and electronic systems to ensure stable handheld shooting.

Intelligent Zoom and Digital Zoom

Intelligent Zoom gives you seamless zooming up to 25x magnification while minimizing decreases in resolution. A 2x/5x/10x Digital Zoom is also featured. Combining the optical zoom and Intelligent Zoom, this provides an ultra-telephoto range up to 250x.

Seven User Buttons

User buttons one to three are hardware buttons, and User buttons four to seven are touch panel controls. Seven functions out of a total of twelve (Push AF, Backlight Compensation, Spotlight Compensation, Black Fade, White Fade, ATW, ATW Lock, Digital Zoom, Histogram Display, Rec Check, Last Clip Delete, and Menu) can be allocated to these buttons.

Focus Assist and Push AF

The Focus Assist (Focus in Red) button shows when your subject is in focus by outlining subject edges in red on the LCD monitor. Push AF activates the AF function while in Manual mode with the press of a button (allocated to an User button). This provides handy support for manual focusing.



Focus Assist

Scene File Function for Advanced Image Quality Settings

The six preset scene settings allow immediate response to a variety of shooting situations. The following settings can be freely changed and saved over the preset values.

• DRS (Dynamic Range Stretcher): Suppresses blocked shadows and blown highlights by visually expanding the dynamic range. This function can be assigned to the user button.

• 7 Mode Gamma: Allows selection from seven gamma curves: HD NORM/LOW/SD NORM/HIGH/B.PRESS/CINE-LIKE D/CINE-LIKE V. • Other settings: H detail level, V detail level, detail coring and skin tone detail, chroma level, chroma phase, color temp and master pedestal, auto iris level, knee (LOW/MID/HIGH), matrix (NORM1/ NORM2/FLUO/CINE-LIKE).

Professional Camera Functions

• ZEBRA Button: Displays two zebra patterns (blown highlight warning) and a marker (brightness level percentage).

- BARS Button: Outputs a color bar image and test tone audio.
- DISP/MODE CHK Button: Shows mode settings at a glance.
- · Auto Slow Shutter: Allows the shutter to automatically slow down to brighten dark scenes.
- High-Speed Shutter: Adjusts up to a maximum speed of 1/2000 sec.
- White Balance: Allows the selection from ATW, P3.2K, P5.6K or VAR (variable between P2.4K and P9.9K). Two manual settings (A/B) can be stored in memory.

• iA Mode: The AG-AC90A detects the shooting conditions and automatically switches to the optimal iA mode (Portrait, Landscape, Spotlight, Low Light, Normal).

Displays various safety zone markers and a center marker.

Professional AVCHD Support for a Variety of Modes

• PS Mode: Records Full-HD progressive (1080/50p) images compliant with the AVCHD Progressive standard.

- PH Mode: This AVCCAM professional mode supports 1920x1080
- full-pixel images and switchable HD formats of 1080/60i, 30p and 24p.
- HE/HA Mode: Records 1080/60i images for an extended rec-time. PM Mode: Records 1280 x 720 pixel progressive HD images
- (720/60p). Ideal for usage of in sports coaching.
- SA Mode: Records SD (480/60i) with high image quality.
- CS Mode: Features a low rate of 3.5 Mbps for swift uploading to a cloud server. Records 720 x 480-pixel SD (480/60i) images.

Professional Handheld Model.





Dual Memory Card Slots with Direct Copy Function between Memory Cards

The slot to be used can be switched during recording. Auto-Switch Recording*1 lets you record images onto two memory cards consecutively, and Back-Up



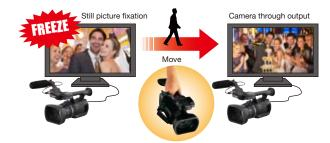
Recording*2 records the same images onto two different memory cards to increase reliability. Newly added slot-to slot file copy function allows you to organize files on-site using only a AG-AC90A camera-recorder..

*1: Simple relay recording. When switching recording media, audio is interrupted for maximum 0.8 sec. *2: Rec Check and Last Clip Delete do not work during Back-Up Recording

*3: Use SDXC/SDHC/SD memory cards with a SD Speed Class of 4 or higher.

Freeze Frame

When the camera is being set up or the operator changes camera positions, a frame is captured and displayed as still image. This function allows you to prevent unwanted images from being captured and displayed on an external monitor.



Versatile Recording Functions

• Interval Rec: Records one frame at a time in set intervals (1 sec, 10 sec, 30 sec, 1 min, 2 min). Ideal for observation, surveillance and other applications.*

• Pre Rec: Prevents missed shooting opportunities by storing about 3 seconds of video and audio data in memory prior to pressing the Rec button.

· Rec Check: Lets you check the end of the most recently recorded clip with one-touch ease.

- Last Clip Delete: One-touch delete of the most recently recorded clip.
- The built-in SMPTE time-code generator lets you select the Drop Frame/Non-Drop Frame and Free Run/Rec Run modes and preset. UB (User Bit) is also provided.

• Still shots with 3-megapixel resolution. (Still shots can also be captured during video recording.)

• Time Stamp: Records the date and time together with the image. This is useful when recording observation images, events, evidence images, etc.

*Up to a maximum of 12 hours, HA mode only, no audio recording.

Slide-Retractable, High-Definition LCD Touch Panel

 High-definition 16:9 aspect ratio 8.8 cm (3.5 inches) LCD monitor with approx. 1,152,000 dots.

· Slides into the handle front for storage. Rotates 270 degrees for

high-angle, low-angle and self-interview shooting (with Mirror mode).

• Menu settings and playback by touch panel operation.

 Various playback functions can be selected on thumbnail display, such as Pause, Fast Rewind, Fast Forward, Slow, Frame Advance, Skip, and Repeat.

XLR Input and Other Professional Audio Features

In addition to a built-in 5.1-channel surround sound mic, the AG-AC90A features 2-channel XLR audio input terminals for external mic use. Input (Mic/Line) can be selected for CH1/CH2 independently, and a 48 V phantom power supply (ON/OFF) and level control are provided.

Eye-Fi Card for Wireless Connection

The use of an Eye-Fi card (commercially available) enables wireless LAN connection and maximizes the use of networks, such as transferring files to a PC, smartphone or tablet, or uploading files to a data sharing site or cloud server.

The AG-AC90A is equipped with an Eye-Fi card setting function and displays data transfer progress on the LCD/EVF.

* Panasonic does not guarantee the functions (including wireless communication) of Eye-Fi cards with the product * The Eye-Fi transfer function cannot be used during video recording.

Professional Interfaces and Design

HDMI Output: Digital output

of video and audio signals to a wide variety of HD devices. • AV Multi Output: Analog video and audio output. Output analog component video (component terminal), analog composite video (pin jack), and analog audio (L/R pin jacks) through the bundled cable.



• USB 2.0 (DEVICE):

For transferring files to a PC. • Remote terminals enable remote

Rear terminal

Side terminal

operation of iris, focus, zoom and Rec Start/Stop functions. • The AG-AC90A has a well balanced center of gravity and a short body for nimble mobility.

• The upper part of the handle grip contains both the Rec Start/Stop button and a zoom speed control (three speed steps).

• A front tally lamp is provided (ON/OFF switchable).

The AVCCAM Series Makes Video Packaging and Internet Distribution^{*1} Smooth and Easy.

The tapeless design means lower total costs, and unlike tape, AVCHD files require no digitizing*2 and can be directly and quickly transferred*3 to storage in a Windows PC or Mac. This makes it easier to use motion images in IT applications*4 like content production, internet distribution*1 and source material archiving. AVCHD's direct editing also saves time and effort in TV program production. AVCHD means lower costs for both media and equipment maintenance.

*1: To distribute AVCHD files on the web, you may need to use a video distributing service that is operated by other web publishers supporting AVCHD. For real-time web distribution, a real-time video encoder that is supplied by other manufacturers may be required. '2: Editing may require conversion to an intermediate codec, depending on the editing software. The conversion speed varies depending on the hardware specifications of the Windows PC or Mac, the software used for converting, and the file format being converted. *3: Maximum speed: 22 MB/s (Using a Class 10 SDHC Memory Card. Speed depends on the hardware specifications of the Windows PC or Mac.) Some computers may not recognize the SDXC/SDHC Memory Card. If that occurs, use an SDXC/SDHC Memory Card Reader. *4: AVCHD-compatible software is required. The minimum system requirements for using the software must also be satisfied.



AVCHD compatible

Nonlinear Editing System

SDXC/SDHC/SD

Card Reader

USB 2.0

BD (BD-Video)

DVD (AVCHD)

DVD-Video

(SD)

USB 2.0

AG-AC90A

SDXC/SDHC/SD Memory Card

AVCHD Nonlinear Editing

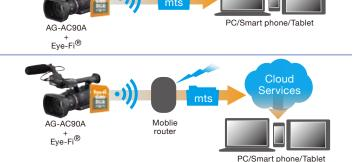
Compatible with many existing HD editing systems. AVCHD files can be transferred at high speed by using the USB 2.0 interface to connect the AVCCAM Series or an SDXC/SDHC/SD Memory Card reader to a Windows PC or Mac. This dramatically improves productivity when compared with the time-consuming task of digitizing.

* Please see our website <http://pro-av.panasonic.net/> for information on the interoperation of nonlinear editing systems. Click on "Non-linear Compatibility Information." For more detailed information, please see the website of the relevant manufacturer.

• Eye-Fi Application (PC, smartphone, tablet)

In Eye-Fi Direct mode, files are transferred directly to a smartphone or tablet through the Eye-Fi card without going through an access point.

 Eye-Fi Application (data sharing site, cloud server) When connected to a broadband network via a wireless LAN or mobile router, files can be uploaded automatically (when uploading all files) or manually (when uploading selected files) to a data sharing site or cloud server.



A Host of Software to Support Production

AVCCAM Viewing Function of **P2 Viewer Plus**

(for Windows/Mac, Free Download) The New P2 Viewer Plus software includes the ability to view AVCCAM files. AVCCAM files can be played from an SDHC/SDXC memory card or hard disk and saved to a PC (hard disk). Files can also be copied to an SDXC/SDHC memory card.

AVCCAM Importer

(for Mac, Free Download)

AVCCAM Importer is a software for Apple Final Cut Pro 7 to enable direct editing of AVCHD* ".mts" files without conversion. Since AVCCAM Importer is a plug-in component for Apple QuickTime, QuickTime Player can play AVCHD ".

mts" files and other software based on QuickTime Framework can also handle AVCHD ".mts" files directly after installation of AVCCAM Importer on a Mac.

*AVCCAM Importer supports the AVCHD files produced by AVCCAM products only.





AVCCAM SD Card File Recovery (for Windows/Mac, Free Download)

The AVCCAM SD Card file recovery is a software for repairing files which were erased or formatted accidentally. It supports SDXC/SDHC/SD memory card.

*This software can only be used with AVCHD. DV and JPEG clips recorded with a Panasonic AVCCAM series came *Note that it will not always be possible to repair the files using this

AVCCAM Restorer

(for Windows, Free Download)

The AVCCAM Restorer is a software for restoring inconsistencies in video data recorded on an SDXC/SDHC/SD Memory Card.

*This software can only be used with AVCHD clips recorded with a Panasonic AVCCAM series camera. *Note that it will not always be possible to restore the data using this

software. *This software targets recorded data that has been damaged for restoration. It is not capable of performing processing to restore deleted data

1



VW-W4907H Wideconversion Lens

General Specification Supply Voltage:

Power Consumption:

Operating Humidity:

Camera Section

Pickup Devices:

Filter Diameter:

Shutter Speed:

Minimum Illumination:

Recording Format:

Audio Compression:

Recording Mode:

Memory Card Recorder Section

Motion Picture Compression:

Zoom:

Weight:

Lens:

Operating Temperature:

AG-AC90A Specifications

12.9 W

VW-I F49N Filter Kit

DC 12 V (when the AC adaptor is used)

Approx. 1.50 kg (Approx. 3.3 lb/main unit only)

DC 7.2 V (when the battery is used)

0°C to 40°C (32°F to 104°F)

10% to 80% (no condensation)

1/4.7 type 3MOS image sensor

F value (focal length):

Minimum focus distance:

Image Stabilizer Function: Optical (hybrid optical image stabilizer, active mode)

MPEG-4 AVC/H.264

Dolby Digital (5.1ch/2 ch)

*Please see the table below.

Approx. 8,040K (Approx. 2,680K x 3)

Auto Iris optical zoom (Full range AF)

Approx. 3.5 cm (1.4 inches) (Wide)

Approx. 1.2 m (3.9 feet) (Tele)

F1.5 to F2.8 (Focal length; 2.84 mm to 34.1 mm)

1/30 sec. to 1/2000 sec. (auto slow shutter ON)

1/60 sec. to 1/2000 sec. (auto slow shutter OFF)

1/24 sec. to 1/2000 sec. (auto slow shutter ON)

AVCHD version 2.0 compliant, AVCHD Progressive

at motion picture recording, manual mode

1/50 sec. to 1/2000 sec. (auto slow shutter OFF)

Effective pixels:

35 mm equivalent:

49 mm

24p:

60i/60p/30p:

Approx. 3 lx

manufacturer for the computer that you plan to use, and follow the instructions therein. •UHS-I (Ultra-High Speed I) is a speed class for SD Memory Cards. UHS-I compatible memory cards can be used in the

AG-AC90A as SD Speed Class 10 cards.

As of June, 201

Still Picture Recording Format: JPEG corresponding (Design rule for Camera File system, based on Exif 2.2 standard) Recording Media: SD Memory Card, SDHC Memory Card, SDXC Memory Card Video Output Approx. 1.78 kg (Approx. 3.9 lb/with battery and an SD card) AV Multi Output: Component video output level: Dimensions (W X H X D): 160 mm x 195 mm x 350 mm excluding protruding parts (6-5/16 inches x 7-11/16 inches x 13-1/16 inches) Y: 1.0 V [p-p], 75Ω P_B: 0.7 V [p-p], 75Ω Pr: 0.7 V [p-p], 75Ω AV video output level: 1.0 V [p-p], 75Ω HDMI[™] 1080p/1080i/720p/480p HDMI Output: Audio Input/Output LINE: 2 ch (AV Multi terminal) HDMI Output: Dolby Digital/Linear PCM Headphones Output: 3.5 mm stereo mini jack Motion picture/Still picture; 29.8 mm to 383.7 mm (16:9) XLR Input: XLR (3 pin) x 2 (INPUT1/INPUT2), LINE: 0 dBu MIC: -50/-60 dBu (switch with the menu) Microphone: 5.1 ch surround microphone (with zoom / focus microphone function) /stereo microphone 12x optical zoom, 25x i.Zoom, 2x/5x/10x digital zoom Other Input/Output USB: Reader function (No copyright protection support) Hi-Speed USB (USB 2.0), USB terminal Type Mini B Camera Remote: 2.5 mm diameter, super mini jack x 1 (ZOOM, REC S/S) 3.5 mm diameter, mini jack x 1 (FOCUS, IRIS) Monitor 8.8 cm (3.5 inches) wide LCD monitor Monitor (Approx. 1152 K dots) Viewfinder: 0.61 cm (0.24 inches) (iA mode, 1/30 sec. shutter speed with auto slow shutter ON) wide EVF (Approx. 263 K dots equivalent)

Included Accessories

Battery pack, Battery charger, AC adaptor, AC cable (x 2), Eye cup, Remote control (Battery built-in), CD-ROM (Operating Instructions), USB cable, AV multi cable, Lens cap, Shoulder strap, Microphone holder, INPUT terminal cap (2 caps), Microphone holder adaptor, Microphone holder screws

Weight and dimensions are approximate.

Specifications are subject to change without notice.

Recording Mode and Recording Time

Recording Mode	Bit Rate	Image Size (H x V)	Recording Format	Max. Recording Time*	
PS Mode	Approx. 25 Mbps (Average) / Max. 28 Mbps	1920 × 1080	1080/59.94p	Approx. 10 hour 40 minutes*	
PH Mode	Approx. 21M bps (Average) / Max. 24 Mbps		1080/59.94i	Approx. 12 hours*	
		1920 × 1080	1080/29.97p	Approx. 12 hours*	
			1080/23.98p	Approx. 12 hours*	
HA Mode	Approx. 17 Mbps (Average)	1920 × 1080	1080/59.94i	Approx. 16 hours*	
HE Mode	Approx. 6 Mbps (Average)	1440 × 1080	1080/59.94i	Approx. 48 hours*	
PM Mode	Approx. 8 Mbps (Average)	1280 × 720	720/59.94p	Approx. 38 hours*	
SA Mode	Approx. 9 Mbps (Average)	720 × 480 (NTSC)	480/59.94i	Approx. 33 hours*	
CS Mode	Approx. 3.5 Mbps (Average)	720 × 480 (NTSC)	480/59.94i	Approx. 82 hours*	

*When two 64 GB SDXC memory cards are used. The maximum continuous recording time is 6 hours regardless of the recording mode.

Download from Www.Somanuals.com. All Manuals Search And Download.



Please refer to the latest Non-linear Compatibility Information, AVCHD Support, Download and Service Information, etc., at the following Panasonic web site.

[Countries and Regions]



*AVCHD and the AVCHD logo are registered trademarks of Sony Corporation and Panasonic Corporation. Dolby and the double-D symbols are trademarks of Dolby Laboratories. HDMI and the HDMI logo and High-Definition Multimedia Interface are trademarks or registered trademarks of HDMI Licensing, LLC. SD Logo is a trademark. SDHC logo and SDXC logo are trademarks of SD-3C, LLC. Quick Time is a trademark of Apple, Inc., registered in the U.S. and other countries.



	Panasonic Corporation AVC Networks Company 2-15 Matsuba-cho, Kadoma, Osaka 571-8503 Japan http://pro-av.panasonic.net/	Denmark Egypt Finland, Latvia, L France Germany, Austria Greece Hungary	+49 (0) 6103 313887 +30 210 96 92 300 +36 (1) 382 60 60	Russia & CIS	+31 73 640 2729 +64 9 272 0100 +47 67 91 78 00 +92 5370320 (SNT) +972 2 2988750 +507 229 2955 +65 6277 7284 +48 (22) 338 1100 +351 21 425 77 04 a, Bulgaria, Macedonia +40 (0) 729 164 387 +7 495 9804206	Taiwan Thailand Turkey U.A.E. (for All Mic U.K. U.S.A. Vietnam	+886 2 2227 6214 +662 731 8888 +90 216 578 3700 ddle East) +971 4 8682142 +380 44 4903437 +44(0)1344 70 69 13 +1 877 803 8492 +65 6277 7284
		India Indonesia	+91 1860 425 1860 +65 6277 7784	Saudi Arabia Singapore	+96 626444072 +65 6277 7284		
		Iran (Vida)	+98 21 2271463	Slovak Republic, Bosnia, Montene	Croatia, Serbia,		ET WOAL . YTLAND OF
		Panasonic Office	e)+98 2188791102 +39 02 6788 367	South Africa	+421 (0) 903 447 757 +27 11 3131622		EC98J2010
		Jordan Kazakhstan Korea	+962 6 5859801 +7 727 298 0891 +82 2 2106 6641	Spain Sweden Syria	+34 (93) 425 93 00 +46 (8) 680 26 41 +963 11 2318422/4	1	Factories of AVC Networks Con ISO14001:2004-the Environme certification. (Except for 3rd pa

Factories of AVC Networks Company have received ISO14001:2004-the Environmental Management System certification. (Except for 3rd party's peripherals.)

Free Manuals Download Website <u>http://myh66.com</u> <u>http://usermanuals.us</u> <u>http://www.somanuals.com</u> <u>http://www.4manuals.cc</u> <u>http://www.4manuals.cc</u> <u>http://www.4manuals.cc</u> <u>http://www.4manuals.com</u> <u>http://www.404manual.com</u> <u>http://www.luxmanual.com</u> <u>http://aubethermostatmanual.com</u> Golf course search by state

http://golfingnear.com Email search by domain

http://emailbydomain.com Auto manuals search

http://auto.somanuals.com TV manuals search

http://tv.somanuals.com