

Industry-leading Flat Panel Displays



Image Quality and Versatility that Lead the Industry

Panasonic's business-use flat panel displays lead the industry in image quality and functions and are available in screen sizes from 32 to 65 inches.

Because flat panel displays are used in a variety of applications, they must meet a range of requirements. They must offer clear, faithful images. And they must provide advanced functions, screen sizes large enough for the installation location, and selectable cabinet colours (in this case, black or silver) to match their surroundings.

Panasonic flat panel displays provide all that and more. Our quest to lead the industry in image quality and innovative functions has led to a new lineup of eleven models in five sizes and two cabinet colours.

Throughout this new lineup you'll see Panasonic's commitment to providing high-performance flat panel displays that meet the widest range of professional applications.





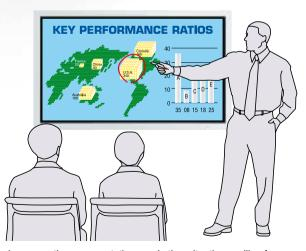


65нD



The 65-inch plasma display has the powerful presence needed to draw attention in even a large event area. With its large screen and high resolution, this unit displays images that look clear and crisp even from a distance. It's also suitable for lecture halls and amusement facilities.

50нр



At business meetings, presentations and other situations calling for powerful visual impact, you can count on this 50-inch high-definition plasma display. An optional touch panel adds sophistication and ease. The system can be upgraded to display handwritten notes for even greater persuasive power.

42HD/SD



When set up for portrait display, this 42-inch plasma display is similar in size and aspect ratio to a movie-size poster. Use it as a moving image poster. Or upgrade the system with a scheduling function that displays content according to the correct time zone, and use it as a digital signboard.

37_{SD}



The 37-inch plasma display fits well in stores. It can display images from two video sources at the same time, making it ideal for information display in stores, show windows and other uses.

*32*_{HD}



The 32-inch LCD display is perfect when space is at a premium. Function slots let you customise the unit for a specific application. This panel is suitable for displaying both text and still images.



BNC Composite Video Terminal Board **TY-42TM6B**

With Analogue Equipment

Video terminal boards let you connect an S-VHS VCR or video camera. The TY-42TM6B has a video output terminal too, so you can also connect a sub-monitor device for monitoring images.



With Digital Equipment

The next-generation standard digital interface, HDMI terminal board digitally transfers video and audio signals over a single cable. Connect a compatible DVD player via an HDMI terminal, and the plasma display can reproduce images with the equivalent of 4,096 gradation levels



With Broadcast Equipment

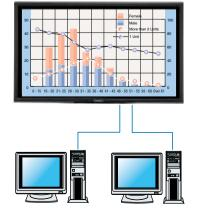
SDI/HD-SDI terminal boards are compatible with the SDI or HD-SDI (for HDTV) systems used in broadcasting studios. Panasonic displays are compatible with HD-SDI signals. With these boards, the display can reproduce crisp, clear images in a studio or control room.



With Multiple PCs

* TH-37PWD8 series and 32LHD7 series are equipped with dual function slots.

A PC input terminal board lets you connect multiple PCs. This can be ideal in conference rooms, classrooms, lecture halls and other sites where PCs are often used.



Wireless PC Connection

A wireless presentation board lets you display signals from up to four notebook PCs at the same time. This makes it easy to get a presentation or meeting underway quickly, without the time and trouble of connecting a number of cables.

Note: The wireless presentation board cannot be used in some countries due to their laws and regulations.



Multi-Screen System

The RGB active-through terminal board lets you daisy-chain a number of panels to create a multi-screen plasma display system.

Note: TH-32LHD7 series cannot be used in multi-screen applications



4

Industry's Best Picture Quality

Industry's Best¹¹ Bright-Area Contrast of 340:1¹²— Deep Black Filter¹³

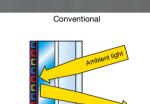
The front protective glass of the plasma display panel incorporates a Deep Black Filter that suppresses light transmittance and slashes the amount of external light reflected. This technology helps these displays achieve the industry's highest contrast ratio of 340:1² when viewed in bright surroundings.

- *1: As of July 1, 2005.
- *2: For 42" SD model. Measured at 100 lux.







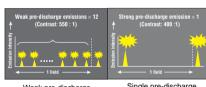




Industry's Highest Level of Dark-Area Contrast — New Real Black Drive System³


By reducing the pre-discharge emission when reproducing black, the New Real Black Drive System provides deeper, richer blacks and a stunning 4000:1 contrast*4. The result is dramatically enhanced image clarity and realism.

*4: For SD models





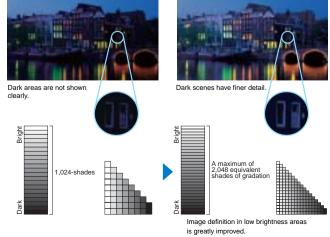
Single pre-discharge



Industry's Highest Level of Gradation Steps — Advanced Real Gamma System³

Panasonic plasma display series uses ultra-precise, maximum 14-bit signal processing to produce vividly rich details. The Advanced Real Gamma System then takes it another step further with full-time, full-pixel 1,536-step gradation and 2,048-step dark-area gradation. This level of gradation brings intricate details and more faithful colour reproduction to all scenes, dark and bright.

* The equivalent of 4,096 steps of gradation can be displayed with DVI or HDMI connection.



Conventional Advanced Real Gamma

Industry's Highest Level of Brightness — Advanced Plasma Panel³

Panasonic plasma display panels feature a bounded cell structure in which wall-like ribs are used to wrap each individual cell. By increasing the area in which the phosphor can be applied, this dramatically improves both light-emitting efficiency and intensity. Furthermore, by optimizing the gas composition ratio, lighting efficiency has been increased by about 15%. The result is the industry's highest level of brightness. You see crisp and clear images even in bright rooms.





Panasonic plasma panel





Images are crisp and clear even in bright rooms.

Long Service Life of 60,000 Hours³

A new drive circuit and inner panel improvements give Panasonic plasma panels a long service life of approximately 60,000 hours*5 even with their increased brightness. A newly developed phosphor also raises the plasma displays' resistance to static-image screen burning to the same level as CRT displays. *5: The time until panel brightness is reduced to half its initial level, when displaying moving

High-Precision MPD Noise Reduction³

images at standard mode. Excludes afterimages and malfunctions.

This technology dramatically reduces MPD (Motion Picture Disturbance) noise to deliver crisp, clean moving images. Using a Panasonic original algorithm, it detects motion patterns that tend to generate noise and makes the necessary adjustments to maximise image quality



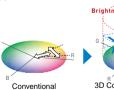


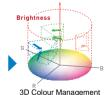
Active I/P Conversion

The Active I/P (Interlace/Progressive) Conversion system detects slow movements more precisely by increasing the range for detecting moving-picture and stillpicture pixels. This reduces I/P conversion noise that often occurs when reproducing tiny movements, thereby producing crisper images while raising the vertical resolution in interlaced images.

3D Colour Management System

The 3D Colour Management System achieves precise control based on 3D management in the colour difference plane and brightness directions. This finer level of control produces more expressive images. Note: The default setting for the 3D Colour Management System is OFF.





Adaptive AGC

Adaptive AGC raises contrast while suppressing noise by detecting and boosting only the image edges.

Note: The default setting for the Adaptive AGC is OFF.

Advanced LCD Panel (TH-32LHD7 series)

Boasting an HD panel with 1,366 x 768 pixels, the TH-32LHD7 series LCD model relays all the detailed beauty of high-definition images. It achieves excellent brightness of 500 cd/m² with high contrast of 800:1. The result is vibrant, finely nuanced images even in brightly lit rooms. The viewing angle of 170° in both horizontal and vertical directions ensures superior legibility over a

Advanced Usability

Advanced Dual Picture Mode

Panasonic plasma displays feature a new Advanced Dual Picture Mode in addition to the conventional Dual Picture Mode. This new mode lets you overlay a video image onto a full-screen PC image. For example, you can superimpose text information from a PC over a video clip, giving you a more effective way to present information. When displaying two separate images, you can select the audio output from either source (previous models reproduced audio from the main source only). Playing back the audio from the sub-source can be useful in teleconferencing, for example.

Note: Plasma models cannot display two images when both are from component video or RGB (PC) signal sources. The Advanced Dual Picture Mode may not work properly with some video signals and is not available on the TH-32LHD7 series.

Advanced Dual Picture Mode





Dual Picture Mode








Remote System Monitoring

In addition to the conventional display control command and power supply/input selection check command, Panasonic flat panel displays feature a new monitor command that lets you check the signal from a distant location. In conventional systems, you had to install a monitoring camera to check the images displayed on an advertising display panel or digital signage system. This new monitor command, on the other hand, lets you monitor images by simply connecting a PC via a serial

Multi-Screen Applications³



The built-in image-enlarging function makes it easier to set up a multiscreen display system with four (2 x 2), nine (3 x 3), or 16 (4 x 4) units. Thanks to the ID control function, you can use the standard remote control unit to control multiple panels individually. There is also a mode that displays a full-screen image, including the edges (the width of the frame) of the display panel — something not possible with previous systems. This is especially suitable for displaying text information, since no words are hidden by the frame.





Note: The ambient temperature varies depending on the installation location. Provide sufficient air conditioning for surrounding conditions.

User-Friendly Remote Control³

Redesigned for easier operation, the remote control unit now features a Power Off button and Direct input select buttons. It also allows ID control in a multi-screen system.



4x Digital Zoom

This function lets you enlarge a portion of an image by up to four times normal size and display it on the full screen. Use this function to give your presentations greater impact.

Note: Digital Zoom does not work in Dual Picture mode. Images of SXGA resolution or higher from a PC or RGB source may not enlarge correctly. Some degradation occurs when





Vertical Mounting¹³

The 65-inch, 50-inch and 42-inch models can be positioned vertically to display portrait images, allowing them to serve as effective storefront signboards. There's no need to install an optional

Note: When using the display vertically, set it so the power button is on top. The 37-inch & 32-inch models cannot be positioned vertically



New Cabinet Design³

Panasonic plasma displays (other than 65-inch model) introduce simple, slim front bezel design. Control buttons and the Power button are set on the bottom surface. This gives the panels a smooth, clean look while also helping prevent accidental operation and tampering.

Enhanced Screen Saver Functions³

A variety of screen saver functions help minimise the risk of uneven phosphor aging. You can also use the timer to set the screen saver operating cycles, operating time, and start and stop times. This lets you make settings that match your application.

- White Bar Scroll: White bars move across the screen from left to right at regular intervals. Good for ordinary still-image displays.
- Screen Reversal: Displays images with the black and white reversed. Good for text displays
- Side Panel Adjustment: Brightens the black bands on the sides of the screen when displaying images in the 4:3 format. • Wobbling: Shifts the image's position by several pixels at fixed time intervals.
- Peak Limit Mode: Lowers the peak brightness level (image contrast) by 30%.

Energy-Saving Functions

A broad range of environment-friendly functions help minimise energy consumption.

• DPMS (Display Power Management Signaling)

Power is automatically turned on or off in response to a sync signal from the PC connected to the built-in PC input terminal

Auto Power Off

When you're using a device connected to the multi-function slots, the display panel goes into standby mode after about 10 minutes if no sync signal is received.

 Power Save Mode Reduces the display's brightness.

• Standby Power Save Mode

Reduces power consumption when on standby. (Start-up may take a few moments once the display is in this mode.)

Sound Menu³

The Sound Menu gives you a choice of three sound settings (Standard/Dynamic/Clear) to best match the kind of input source.

Fan-Less Quiet Operation³

Our "silence engineering" has eliminated the need for a fan — and fan noise giving you the kind of quiet operation that makes for a more pleasant viewing

(TH-65PHD8, 50PHD8 and 42PHD8 series feature a noise-suppressing silence design.)

^{*3:} These features found on only plasma models.

^{*3:} These features found on only plasma models.

Industry's Best Expandability

Multi-Function Slots

In addition to the fixed input interface, the Panasonic flat panel display has three (or two) interchangeable slots that let you add different combinations of optional terminal boards. This gives you the flexibility to add digital or analogue capabilities, as necessary, and to customise your system for specific needs.

Multi-Function Slots on 65", 50" and 42" Models

These models come equipped with the standard terminal board mounted in slot 1. You can mount optional terminal boards in slots 2 and 3. Or, you can remove the standard terminal board and mount up to three optional boards.

TH-65PHD8/50PHD8/42PHD8/42PWD8 series



Multi-Function Slots on 37" and 32" Models

37" models come equipped with the standard terminal board mounted in slot 1, and you can mount optional terminal board in slot 2, 32" models come with the standard terminal boards mounted in slots 1 and 2. You can remove the standard boards and mount one or two optional boards.





Optional Terminal Boards

RGB Active Through Terminal Board (mounts in slots 1 & 2)

TY-42TM6G



 Sends the signal that's input via the PC IN terminal to a second display connected to the PC OUT terminal. This connectability adds convenience when configuring a multi-screen system.

RGB (Digital) Terminal Board (DVI-D w/HDCP) (mounts in slot 1 or 2)

TY-42TM6D



- · Lets you connect a PC or other compatible digital equipment that outputs digital RGB signals (DVI-D compliant).
- Adding this board permits you to display images with the equivalent of 4,096 gradation

*1: For plasma display models only.

HDMI Terminal Board (mounts in slot 1 or 2; for plasma models only)

TY-FB8HM HDMI



- · Enables fully digital connection of signals from HDMIcompatible DVD players and other digital equipment for blur-free images with no colour bleeding.
- Adding this board permits you to display images with the equivalent of 4.096 gradation levels*1

Standards compliance	HDMI ver.1.1
	525/60p, 625/50p, 750/60p, 750/50p, 1125/60i, 1125/50i, VGA60
High Definition Multimed	is Interface and HDMI are trademarks of

HDMI Licensing LLC

The characters in red are added for explanation

BNC Component Video Terminal Board (mounts in any slot)

TY-42TM6A



RCA Component Video Terminal Board (mounts in any slot)

TY-42TM6Z



BNC Composite Video Terminal Board (mounts in slot 1 or 2)

TY-42TM6B



RCA Composite Video Terminal Board (mounts in slot 1 or 2)

TY-42TM6V



Composite/Component Video Terminal Board (mounts in slots 1 & 2, or slots 2 & 3)

TY-42TM6Y



PC Input Terminal Board (mounts in any slot)

TY-42TM6P



Lets you display images from two or more PCs.

TY-FB8SC

SCART Terminal Board

(mounts in slot 1 or 2: for plasma models only)

• Supports the serial digital interface (SDI) used in broadcasting.

• Provides fully digital transmission for clear, clean image displays. TY-FB7HD supports HDTV.

· Lets you receive analogue TV broadcasting.

equipment such as a VCR or DVD.

-61	•	rne	ΙY	•
8.5				S
				S
			Ī	C

	TY-FB7SD	TY-FB7HD
Standards compliance	SMPTE259M-C	SMPTE292M, SMPTE259M-C
Compatible video	525/59.94i	525/59.94i, 625/50i, 750/60p: 59.94p, 1125/30p, 1125/24p,
format	625/50i	1125/60i: 59.94i, 1125/50i, 1125/24sF: 23.98sF

Tuner Board (mounts in slot 1 or 2)





Note: This board is available in limited countries only.

Wireless Presentation Board (mounts in slot 1)

SDI/HD-SDI Terminal Board (mounts in slot 1 or 2)

SDI Terminal Board TY-FB7SD

HD-SDI Terminal Board TY-FB7HD

TY-FB7WPE

Note: This board cannot be used in some countries due to their laws and regulations



- Allows wireless connection (IEEE 802.11b compliant) of the flat panel display and a PC
- The Multi Live Mode displays up to four PC screens
- The Live Mode projects the screen from one PC onto the entire flat panel display
- · Lets you control flat panel displays with a Web browser

4-Screen Style PC1

Video input/output terminals allow you to connect various kind of video

Supplied remote control offers fingertip command over virtually all major

functions. There is even an IR OUT (remote control signal output) terminal.







Options

Touch Panel



* The photo above shows the TY-TP65P8-S and may differ slightly from the actual final product appearance of TY-TP50P8-S and TY-TP42P8-S.



TY-TP65P8-S (for TH-65PHD8 series) TY-TP50P8-S (for TH-50PHD8 series)

TY-TP42P8-S (for TH-42PHD8/42PWD8 series)

This add-on touch panel lets you write directly onto the screen with a light touch. Ideal for adding written comments during a presentation or meeting.

- Highly reliable optical sensor system
- Outstanding resolution, easy operation
- Thin design makes a precise fit with display screen
- Lets vou use display as a "whiteboard"

	TY-TP65P8-S							
Applicable display devices	Panasonic 65" plasma display							
Power supply (voltage)	DC + 5V ±10% (Through USB)							
Electric current	DC + 5V, Max 400mA							
Detection system	Infrared ray interruption							
Panel aperture (W x H)	1455 x 826 mm							
Detection range (W x H)	1440 x 812 mm							
Effective detection range	Above detection range + 1.0 mm top, bottom, right, and left							
Operating modes	Input point, Continuous, Moving end point detection*							
Resolution (W x H)	2881 x 1625*							
Detection pitch	2.0 x 2.0 mm							
Output system	Coordinate output							
Optical elements	361 (H) x 204 (V)							
Optical element pitch	4.0 x 4.0 mm							
Minimum stylus	6.0 x 6.0 mm							
Scan speed	First touch: 45 msec/frame max.							
	Moving: 10 msec/frame max.							
Interface	USB1.1 compliant; Signal: +DATA, -DATA, VCC, GND; I/F connector: TYPE B							
Panel shape	Integrated flat panel controller							
Dimensions (W x H x D)	1598 x 951 x 72 mm							
Depth when mounted	170 mm							
Weight (excluding brackets)	5.0 kg							
Escutcheon (frame)	Aluminum							
USB driver/Applicable OS	Microsoft Windows® 98SE/2000/ME/XP							
* When using the energific driver activers								

^{*} When using the specific driver software.

Detachable Stereo Speakers



Photo shows Photo shows TY-SP42P8W-K. TY-SP42P8W-S. TY-SP65P7W-K (for TH-65PHD8WK) Configuration: 2-way, 3-speaker

Dimensions (W x H x D): 100 x 925 x 90 mm Weight: 2.2 kg/each

TY-SP50P8W-K (for TH-50PHD8WK) TY-SP50P8W-S (for TH-50PHD8WS)

Configuration: 2-way, 3-speaker Dimensions (W x H x D): 107 x 724 x 88 mm Weight: 2.0 kg/each

TY-SP42P8W-K

TY-SP42P8W-S (for TH-42PHD8WS, 42PWD8WS)

Configuration: 2-way, 3-speaker Dimensions (W x H x D): 107 x 610 x 88 mm Weight: 2.0 kg/each

TY-SP37P8W-K (for TH-37PWD8WK) TY-SP37P8W-S (for TH-37PWD8WS) Configuration: 2-way, 3-speaker

Dimensions (W x H x D): 107 x 550 x 88 mm Weight: 2.0 kg/each

TY-SP32L7W-K (for TH-32LHD7WK) TY-SP32L7W-S (for TH-32LHD7WS)

Configuration: 2-way, 3-speaker Dimensions (W x H x D): 102 x 500 x 102 mm Weight: 1.9 kg/each

Plasma System Solutions

Digital Signage/Narrowcasting System Complete with Touch Panel

Easy, interactive content distribution system for retail chains and public spaces such as shopping malls, office buildings and hotels

• Constructing a Multi-Language Environment

In contrast with conventional methods, in which several information panels are prepared in different languages, this digital system allows visitors to simply touch the panel itself to switch to the language they want. It is a highly effective and efficient way to offer people the content that they want to see.

• Flexible Content Control

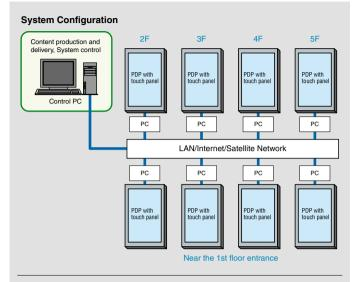
Each PC connected to the Plasma has a unique IP address, allowing content to be streamed to the Plasma on any LAN, modem, Internet or Satellite network. It speeds up the process of updating information, and any combination of Plasmas can be controlled locally or from a central location.

Universal System Design

Since the entire system can be configured in a Windows environment, it requires no special software for content production or operation.







- * You can configure a 50-inch display and control system by simply combining the TH-50PHD8 series Plasma Display and TY-TP50P8-S Touch Panel, then connecting the PC to the plasma display.
- * Content is distributed by a centralized control PC in an office and stored in the hard disk of each PC, ready to be displayed by touch panel operation.

Information System Using Twisted-Pair-Cable Receivers

Displaying up-to-date information such as transportation schedule changes, stock market conditions, and countless other possible subjects.

• Real-Time Information Bulletins

The use of the CAT5e twisted-pair cable allows content to be sent from the server in real-time, for instant response to events such as sudden changes in transportation schedules or accident information as it becomes available.

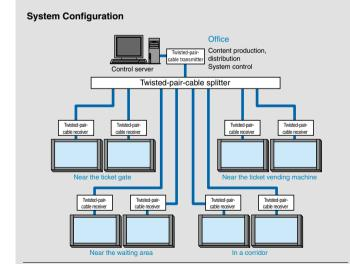
• Long-Distance Transmission of High-Quality Video Signals

High-resolution XGA images, sound and RS232C control signal are transmitted approximately 150 m over a single cable. PDP control signals can also be sent over the same cable to allow remote operation of power ON/OFF and other functions.

• Higher Signal Quality, Lower Costs, and Easier Installation Thin, lightweight CAT5e twisted-pair cables do a better job of preventing signal degradation than coaxial cables. They also reduce costs and shorten the time needed for installation.







- *The use of twisted-pair-cable receiver allows images to be sent to the plasma display from an office up to 150 meters away.
- *Using the twisted-pair-cable splitter, several plasma displays can be connected in a cascade configuration.

HD-SDI/SD-SDI System for Broadcast Use

Displays crisp, clear images in a studio or control room.

• Adapts Easily to HD-SDI/SD-SDI Systems

The PDP adapts easily to HD-SDI and SD-SDI, the digital interfaces used in broadcasting and video production. Simply plug the SDI or HD-SDI terminal board into the function slot.

• Larger Screen with Wider Viewing Angle


Large PDP screens range from 42 to 50 inches — a big advantage over the maximum 32-inch screen available with conventional HD-CRT monitor displays for broadcast use. PDP screens also offer a wider viewing angle and easier, more comfortable monitoring.

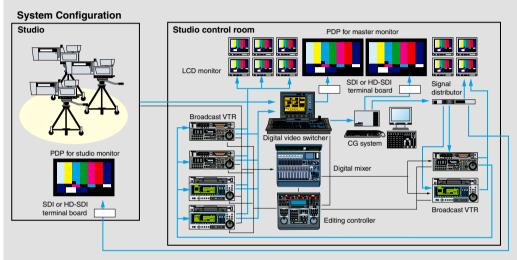
Saves Rack Space

With its thin profile, a PDP takes up less rack space than a CRT monitor.

• Ideal as a Studio Monitor

When the PDP is used as a studio monitor display, its large screen and wide viewing angle provide superior viewing for performers and production crew. The PDP also requires little installation space and is easy to move. When a 65-inch PDP is used for recording a programme with a live audience, it helps create a livelier, upbeat atmosphere.





Multi-Screen System Using RGB Active Through Terminal Board

Eye-catching huge display system at shopping malls and event sites

Easy-to-Configure Multi-Screen System at a Low Cost

This system shows DVD video and PC data on a giant 9-screen (3 x 3) display. This system, which requires no image enlargement device, makes it possible to have a multi-screen system at a low cost.

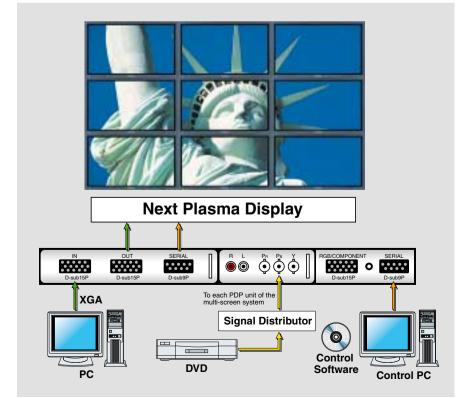
• Easy-to-See Information

The system displays enlarged XGA images with excellent quality.

Various Display Patterns and Powerful Impact

A "control PC" connected through a serial interface lets you switch the input sources and control various display patterns.







11


An Endless Array of Applications















High Definition Plasma Display

Specifications

High Definition Plasma Display

Model Number	TH-65PHD8WK	TH-50PHD8WK/WS	TH-42PHD8WK/WS	TH-42PWD8WK/WS	TH-37PWD8WK/WS			
Power Source	220 - 240 V AC, 50/60 Hz	220 - 240 V AC, 50/60 Hz	220 - 240 V AC, 50/60 Hz	220 - 240 V AC, 50/60 Hz	220 - 240 V AC, 50/60 Hz			
Power Consumption	615 W	395 W	295 W	240 W	215 W			
Power off condition	0.35 W	0.3 W	0.3 W	0.1 W	0.1 W			
Stand-by condition	Save On: 0.7 W	Save On: 0.6 W	Save On: 0.6 W	Save On: 0.9 W	Save On: 0.9 W			
	Save Off: 0.9 W	Save Off: 0.8 W	Save Off: 0.8 W	Save Off: 1.2 W	Save Off: 1.2 W			
Plasma Display Panel	Drive method: AC type	Drive method: AC type	Drive method: AC type	Drive method: AC type	Drive method: AC type			
	65-inch, 16:9 aspect ratio	50-inch, 16:9 aspect ratio	42-inch, 16:9 aspect ratio	42-inch, 16:9 aspect ratio	37-inch, 16:9 aspect ratio			
Contrast Ratio	3000:1	3000:1	3000:1	4000:1	4000:1			
Screen Size W x H	1,434 x 806 mm	1,106 x 622 mm	920 x 518 mm	920 x 518 mm	818 x 461 mm			
Diagonal	65" (1,645 mm)	50" (1,269 mm)	42" (1,056 mm)	42" (1,056 mm)	37" (939 mm)			
Number of Pixels	1,049,088	1,049,088	786,432	408,960	408,960			
	(1,366 [W] x 768 [H])	(1,366 [W] x 768 [H])	(1,024 [W] x 768 [H])	(852 [W] x 480 [H])	(852 [W] x 480 [H])			
Audio Output (10% THD)	20 W (10 W + 10 W)	16 W (8 W + 8 W)	16 W (8 W + 8 W)	16 W (8 W + 8 W)	16 W (8 W + 8 W)			
Operating Conditions	Temperature: 0°C — 40°C; Humidity: 20 % — 80 % (Non condensation)							
Dimensions (W x H x D)	1,554 x 925 x 99 mm	1,210 x 724 x 95 mm	1,020 x 610 x 89 mm	1,020 x 610 x 89 mm	920 x 550 x 89 mm			
Weight	78.0 kg	43.0 kg	31.5 kg	29.5 kg	25.0 kg			
EMC			CISPR22 Class-B		,			
Safety Standards		AS/NZS	60065, GOST12.2.006-87, SASO, I	EC60065				
Colour System		NTSO	C, PAL, PAL 60, SECAM, Modified I	NTSC				
Applicable PC Signals	XGA (Signals	exceeding XGA are compressed ar	nd displayed.)	VGA (Signals exceeding VGA a	re compressed and displayed.)			
Terminals AV		VIDEO IN/OU	T (BNC): 1.0 Vp-p (75-ohms or hig	h-impedance)				
(Slot-type)		S-VIDEO (Mini DIN 4	1-pin): Y: 1.0 Vp-p (75-ohms), C: 0.	286 Vp-p (75 ohms)				
		AUDIO IN L/F	R (RCA pin jack x 2): 0.5 Vrms (high	h impedance)				
(Fixed) PC			(Mini D-sub 15-pin)					
		f	fH: 15 — 110 kHz; fV: 48 — 120 H:	Z				
			R,G,B: 0.7 Vp-p (75-ohms)					
		Y:	1.0 Vp-p (75-ohms; including syn	c)				
		Рв, Pr/Св, Cr: ± 0.7 Vp	o-p (75-ohms); HD, VD/1.0 — 5.0 \	/p-p (high impedance)				
		Audio	In (M3 jack): 0.5 Vrms (high imper	dance)				
SERIAL		External cont	rol terminal (D-sub 9-pin), RS-232	C compatible				

High Definition Plasma Display

Model Numb	per	TH-32LHD7WK/WS						
Power Source	ce	220 - 240 V AC, 50/60 Hz						
Power Consi	umption	165 W						
	Power off condition	0.4 W						
	Stand-by condition	Save On: 0.8 W						
		Save Off: 1.0 W						
LCD Display	Panel	a-Si TFT active matrix						
		32-inch, 16:9 aspect ratio						
Viewing Ang	le	Horizontal: 170°, Vertical: 170°						
Contrast Rat	tio	800:1						
Screen Size	WxH	697.7 x 392.3 mm						
	Diagonal	32" (800.4 mm)						
Number of P	Pixels	1,049,088 (1,366 [W] x 768 [H])						
Audio Outpu	it (10% THD)	16 W (8 W + 8 W)						
Operating Co	onditions	Temperature: 0°C — 40°C; Humidity: 20 % — 80 % (Non condensation)						
Dimensions	(W x H x D)	805.0 x 499.6 x 102.0 mm						
Weight		17.0 kg						
EMC		CISPR22 Class-B						
Safety Stand	lards	AS/NZS60065, GOST12.2.006-87, SASO, IEC60065						
Colour Syste	em	NTSC, PAL, PAL 60, SECAM, Modified NTSC						
Applicable P	C Signals	XGA (Signals exceeding XGA are compressed and displayed.)						
Terminals	AV	VIDEO IN/OUT (BNC): 1.0 Vp-p (75-ohms or high-impedance)						
(Slot-type)		S-VIDEO (Mini DIN 4-pin): Y: 1.0 Vp-p (75-ohms), C: 0.286 Vp-p (75 ohms)						
		AUDIO IN L/R (RCA pin jack x 2): 0.5 Vrms (high impedance)						
	COMPONENT/RGB	Y/G (BNC): 1.0 Vp-p/composite (75-ohms); 0.7 Vp-p/non-composite (75 ohms)						
		Рв, Рг/Св, Сг (BNC): 0.7 Vp-p (75 ohms); R/B (BNC): 0.7 Vp-p (75 ohms)						
		AUDIO IN L/R (RCA pin jack x 2): 0.5 Vrms (high impedance)						
(Fixed)	PC	(Mini D-sub 15-pin)						
		fH: 15 — 110 kHz; fV: 48 — 120 Hz						
		R,G,B: 0.7 Vp-p (75-ohms)						
		Y: 1.0 Vp-p (75-ohms; including sync)						
		P_B , P_R/C_B , C_R : ± 0.7 $Vp-p$ (75-ohms); HD, $VD/1.0$ - 5.0 $Vp-p$ (high impedance)						
		Audio In (M3 jack): 0.5 Vrms (high impedance)						
	SERIAL	External control terminal (D-sub 9-pin), RS-232C compatible						

Wide Plasma Display

Remote Control



Supplied Remote Control for PHD8/PWD8 series (Comes with every Panasonic Plasma Display model.)

Remote Control Functions

Dual Picture (MULTI PIP/SWAP/SELECT/MOVE) Power On Power Off Direct Input Selection Picture (1/2/3/PC) Input Selection Set Up

High Definition LCD Display

Picture Position/Size Status Surround On/Off Aspect Sound Mute On/Off PC Mode Selection Volume Up/Down

Off Timer Normalization (N) Normal/ID Remote Selection

Exit (R) ID Number Set Position/Action ID All Digital Zoom



Supplied Remote Control for TH-32LHD7WK/WS

Remote Control Functions

Digital Zoom

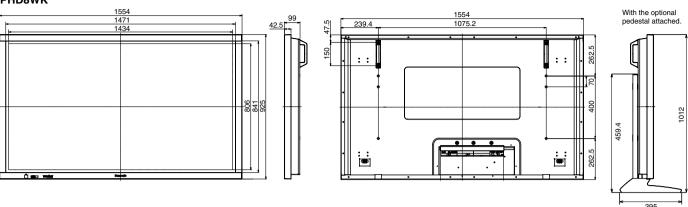
Stand-by (On/Off) (MULTI PIP/SWAP/SELECT/MOVE) Input Selection Status Picture Surround On/Off Sound Set Up Picture Position/Size Sound Mute On/Off Volume Up/Down Normalization (N) Aspect PC Mode Selection Exit (R) Position/Action

14 15 Download from Www.Somanuals.com. All Manuals Search And Download.

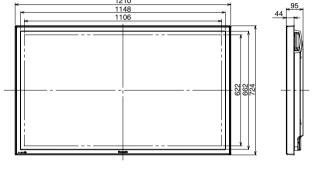
Dimensions

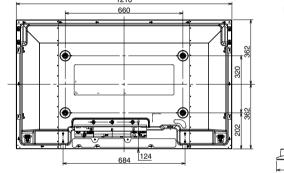
(Unit: mm

TH-65PHD8WK

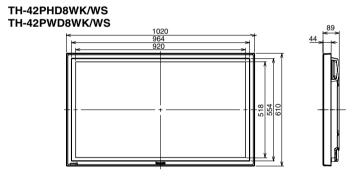


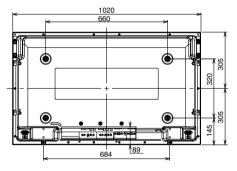
TH-50PHD8WK/WS



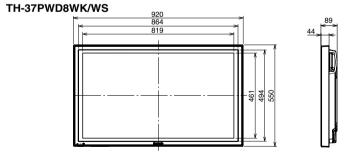


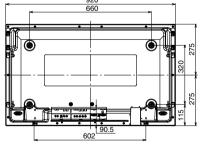


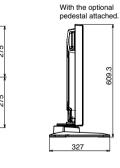


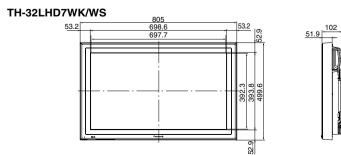


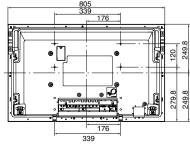














Preset Input Signals

				eq	Optional Board									
		Horizontal Frequency (kHz)	Vertical Frequency (Hz)	Standard-Equipped Terminals	TY-42TM6Y	TY-42TM6B/V	TY-42TM6A/Z	TY-42TM6P	TY-42TM6D	TY-42TM6G	TY-FB7SD	ТҮ-ҒВ7НО	TY-FB8HM	< TY-FB8SC
Si	gnal name													7
	NTSC	15.73	59.94	Υ	Υ	Υ								
Composite	PAL	15.63	50.00	Υ	Υ	Υ								Υ
npo	PAL60	15.73	59.94	Υ	Υ	Υ								Υ
Cor	SECAM	15.63	50.00	Υ	Υ	Υ								Υ
	Modified NTSC	15.73	59.94	Υ	Υ	Υ								Υ
	525 (480)/60i	15.73	59.94	Υ	Υ		Υ	Υ		Υ	Υ	Υ		
	525 (480)/60p	31.47	59.94	Υ	Υ		Υ	Υ	Υ	Υ			Υ	
	625 (575)/50i	15.63	50.00	Υ	Υ		Υ	Υ		Υ	Υ	Υ		
	625 (575)/50p	31.25	50.00	Υ	Υ		Υ	Υ	Υ	Υ			Υ	
Ħ	750 (720)/60p	45.00	60.00	Υ	Υ		Υ	Υ	Υ	Υ		Υ	Υ	
Component	750 (720)/50p	37.50	50.00	Υ	Υ		Υ	Υ	Y*1	Υ			Υ	
npo	1125 (1080)/60i	33.75	60.00	Υ	Υ		Υ	Υ	Υ	Υ		Υ	Υ	
Con	1125 (1080)/50i	28.13	50.00	Υ	Υ		Υ	Υ	Y*1	Υ		Υ	Υ	
	1125 (1080)/24p	27.00	24.00	Υ	Υ		Υ	Υ		Υ		Υ		
	1125 (1080)/24sf	27.00	48.00	Υ	Υ		Υ	Υ		Υ		Υ		
	1125 (1080)/25p	28.13	25.00	Υ	Υ		Υ	Υ		Υ		Υ		
	1125 (1080)/30p	33.75	30.00	Υ	Υ		Υ	Υ		Υ		Υ		
	1250 (1080)/50i	31.25	50.00	Υ	Υ		Υ	Υ		Υ				
	640 x 400 @70Hz	31.46	70.07	Υ	Υ		Υ	Υ		Υ				
	640 x 480 @60Hz	31.47	59.94	Υ	Υ		Υ	Υ	Υ	Υ			Υ	
	640 x 480 @72Hz	37.86	72.81	Υ	Υ		Υ	Υ		Υ				
	640 x 480 @75Hz	37.50	75.00	Υ	Υ		Υ	Υ		Υ				
	640 x 480 @85Hz	43.27	85.01	Υ	Υ		Υ	Υ	.,	Υ				
	852 x 480 @60Hz	31.47	59.94	Υ	Υ		Υ	Υ	Υ	Υ				
	800 x 600 @56Hz	35.16	56.25	Υ	Y		Y	Y	V	Y				
	800 x 600 @60Hz	37.88	60.32	Υ					Υ					
	800 x 600 @72Hz	48.08	72.19	Y	Y		Y	Y		Y				
	800 x 600 @75Hz	46.88	75.00											
	800 x 600 @85Hz	53.67	85.06	Y	Y		Y	Y	Υ	Y				
	1024 x 768 @60Hz	48.36	60.00		Y		Y		Y	Y				
	1024 x 768 @70Hz 1024 x 768 @75Hz	56.48 60.02	70.07 75.03	Y	Y		Y	Y		Y				
RGB	1024 x 768 @85Hz	68.68	85.00	Y	Y		Y	Y		Y				
	1152 x 864 @75Hz	67.50	75.00	Y	Y		Y	Y		Y				
	1280 x 960 @60Hz	60.00	60.00	Y	Y		Y	Y		Y				
	1280 x 960 @85Hz	85.94	85.00	Y	Y		Y	Y		Y				
	1280 x 1024 @60Hz	63.98	60.02	Y	Y		Y	Y		Υ				
	1280 x 1024 @0011Z	79.98	75.03	Y	Y		Y	Y		Y				
	1280 x 1024 @75Hz	91.15	85.02	Y	Y		Y	Y		Y				
	1600 x 1200 @60Hz	75.00	60.00	Y	Y		Y	Y		Y				
	1600 x 1200 @65Hz	81.25	65.00	Y	Y		Y	Y		Y				
	1066 x 600 @60Hz	37.88	60.32	Y	Y		Y	Y	Υ	Y				
	1366 x 768 @60Hz	48.36	60.00	Y	Y		Y	Y	Y	Y				
	Mac 13" (640 x 480)	35.00	66.67	Y	Y		Y	Y	'	Y				
	Mac 16" (832 x 624)	49.72	74.54	Y	Y		Y	Y		Y				
	Mac 21" (1152 x 870)	68.68	75.06	Y	Y		Y	Y		Y				
	The TH-32LHD7WK/						-	-	I		I			L

^{*1:} The TH-32LHD7WK/WS does not accept these signal formats.

Note: When a signal having a resolution that exceeds the panel resolution is input, a simplified display will be produced.

ais


S	erial RS	S232C: D-Sub	9-Pin (Female)
		6 7 (1 1 2 3	11
	Pin Assigi	nment and Signal N	lame
	Pin No.	Signal name	Descriptions

Pin No.	Signal name	Descriptions
1	CD	NC
2	RXD	Receive Data
3	TXD	Transmit Data
4	DTR	Not used
5	GND	Ground
6	DSR	Not used
7	RTS	Short Circuit
8	CTS	Gilori Gilcuit
9	RI	NC

Transmitting Conditions

Signal Level	Complied with RS232C
Synchronous System	Start/Stop Synchronous
	Communication
Baud Rate	9600 bps
Parity	Nil
Character Length	8 bits
Stop Bit	1 bit
X Parameter	Nil

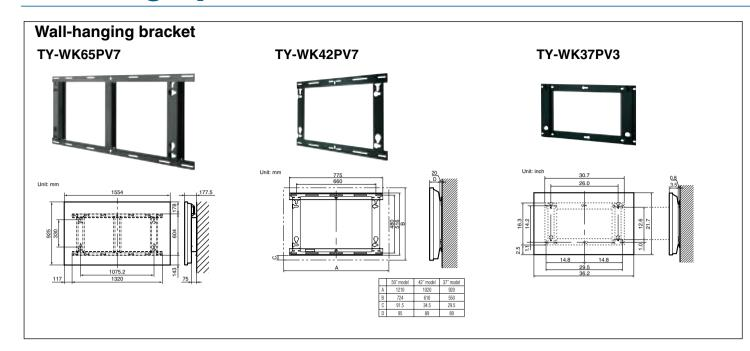
PC Input: D-Sub 15-Pin (Female)

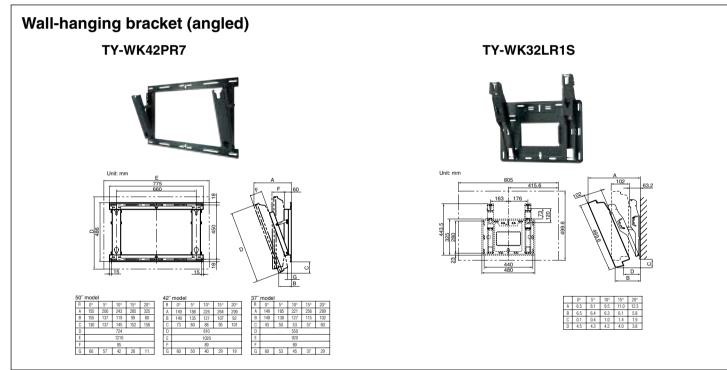


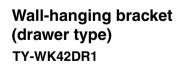
Signal Name

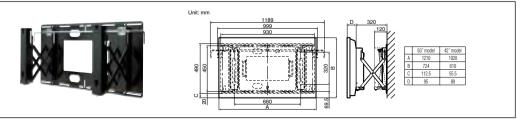
Pin No.	Signal name
1	R (PR/Cr)
2	G (Y)
3	B (PB/CB)
4	GND (Ground)
5	GND (Ground)
6	GND (Ground)
7	GND (Ground)
8	GND (Ground)
9	NC (Not connected)
10	GND (Ground)
11	GND (Ground)
12	SDA
13	HD/SYNC
14	VD
15	SCL

Mounting Options

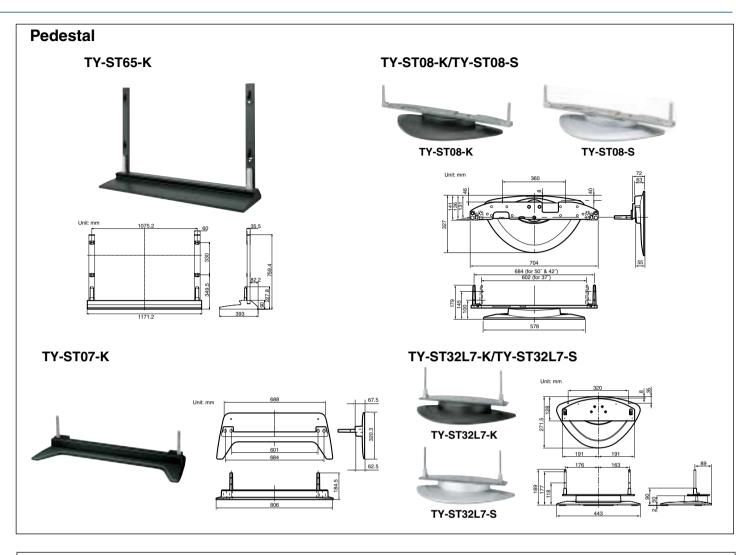


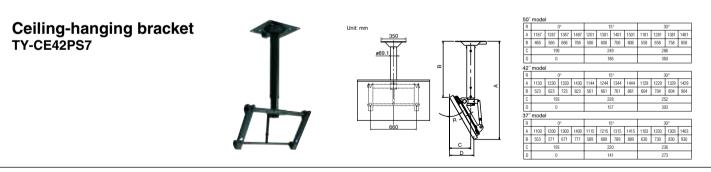


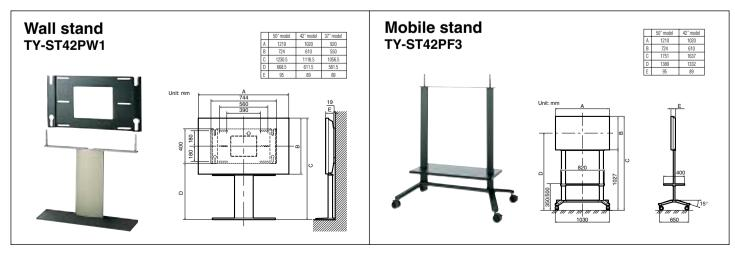




Compatible Models at a Glance ●: Compatible; —: Not compatible												compatible	
	TY-ST65-K	TY-ST08-K/S	TY-ST07-K	TY-ST32L7-K/S	TY-WK42DR1	TY-WK65PV7	TY-WK42PV7	TY-WK37PV3	TY-WK42PR7	TY-WK32LR1S	TY-ST42PW1	TY-ST42PF3	TY-CE42PS7
TH-65PHD8 series	•	_	_	_	_	•	_	_	_	_	_	_	_
TH-50PHD8 series	_	•	● (WK)	_	•	_	•	_	•	_	•	•	•
TH-42PHD/42PWD8 series	_	•	● (WK)	_	•	_	•	_	•	_	•	•	•
TH-37PWD8 series	_	•	● (WK)	_	_	_	•	•	•	_	•	_	•
TH-32LHD7 series	_	_	_	•	_	_	_	_	_	•	_	_	_







Free Manuals Download Website

http://myh66.com

http://usermanuals.us

http://www.somanuals.com

http://www.4manuals.cc

http://www.manual-lib.com

http://www.404manual.com

http://www.luxmanual.com

http://aubethermostatmanual.com

Golf course search by state

http://golfingnear.com

Email search by domain

http://emailbydomain.com

Auto manuals search

http://auto.somanuals.com

TV manuals search

http://tv.somanuals.com