

3500 Pelco Way, Clovis, CA 93612-5699 USA

In North America & Canada: Tel (800) 289-9100 FAX (800) 289-9150

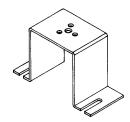
International Customers: Tel (1-559) 292-1981 FAX (1-559) 348-1120

www.pelco.com



NOTE: The two fasteners to secure the mount to the mounting surface (minimum 1/4" diameter recommended) and the three fasteners to secure a scanner (10-32 x 1.00") to the mount are **not supplied**. The three 1/4-20 x .625 Hex head bolts, flat washers and split lock washers for a pan/tilt are supplied.

C224M-C (6/99) PM200C Light Duty Ceiling/Pedestal Mount



IMPORTANT SAFEGUARDS AND WARNINGS

Prior to installation and use of this product, the following warnings should be observed.

- 1. Installation and servicing should only be done by qualified service personnel and conform to all local codes.
- 2. Installation shall be done in accordance with all local and national electrical and mechanical codes utilizing only approved materials.
- 3. Use only installation methods and materials capable of supporting four times the maximum specified load.
- 4. Use stainless steel hardware to fasten the mount to outdoor surfaces.
- 5. To prevent damage from water leakage when installing a mount outdoors on a roof or wall, apply sealant around the bolt holes between the mount and mounting surface.

The product and/or manual may bear the following marks:



This symbol indicates that dangerous voltage constituting a risk of electric shock is present within this unit.



This symbol indicates that there are important operating and maintenance instructions in the literature accompanying this unit.



Please thoroughly familiarize yourself with the information in this manual prior to installation and operation.

DESCRIPTION

The PM200C is a light duty ceiling/pedestal mount designed for mounting light duty scanners and pan/tilts and is capable of handling loads up to 25 pounds (11.25 cm). The PM200C is designed for easy installation or removal and mounts to any horizontal surface.

INSTALLATION

When mounting the PM200C ceiling/pedestal mount make certain that the mounting surface is capable of supporting the full load of the mount, scanner, or pan/tilt and camera.

1. Drill holes in the mounting surface using the mount as a template and attach the mount securely with the recommended fasteners. (Refer to Figure 1 for mounting dimensions.)

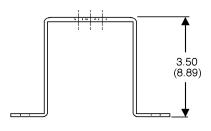
If you install the mount outdoors, rain water could leak through the holes for the mounting bolts and damage the roof. This could be a problem only if the mounting bolts go completely through the roof.

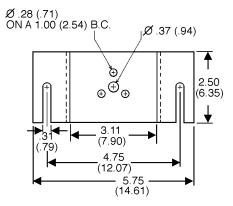
To prevent water damage, seal the bolt holes with an appropriate sealant. Apply the sealant around the bolt holes between the mount and the mounting surface.

2. Attach the scanner or pan/tilt to the mount with the recommended fasteners.

HARDWARE KIT

<u>Qty</u>	Description	Part Number
3	1/4-20 x 5/8, Hex head bolts	ZH1/420X.625CH
5	3/16 special size, flat washer	ZH260X562X65C
5	1/4" washer, split lock	ZH1/4LWSSL
2	1/4-20 nut	ZH1/4-20NUTCH





NOTE: VALUES IN PARENTHESES ARE CENTIMETERS; ALL OTHERS ARE INCHES.



WARRANTY AND RETURN INFORMATION

WARRANTY

Pelco will repair or replace, without charge, any merchandise proved defective in material or workmanship for a period of one year after the date of shipment. Exceptions to this warranty are as noted below:

- Five years on FT/FR8000 Series fiber optic products.

 Three years on Genex[®] Series products (multiplexers, server, and keyboard).
 Three years on Camclosure[®] and fixed camera models, except the CC3701H-2,
 CC3701H-2X, CC3751H-2, CC3651H-2X, MC3651H-2, and MC3651H-2X camera Two years on Legacy[®], CM6700/CM6800/CM9700 Series matrix, and DF5/DF8 Series

- fixed dome products.
- fixed dome products. Two years on Spectra[®], Expiti[®], ExSite[™], and PS20 scanners, including when used in continuous motion applications. Two years on Esprit[®] and WW5700 Series window wiper (excluding wiper blades). Eighteen months on DX Series digital video recorders, NVR300 Series network video recorders, and Endura[™] Series distributed network-based video products.months on DX Series digital video recorders, NVR300 Series network video recorders, Endura[™] Series distributed network-based video products, and TW3000 Series twisted pair transmission nroducts

One year (except video heads) on video cassette recorders (VCRs). Video heads will be covered for a period of six months.
 Six months on all pan and tilts, scanners or preset lenses used in continuous motion

applications (that is, preset scan, tour and auto scan modes).

Pelco will warrant all replacement parts and repairs for 90 days from the date of Pelco shipment. All goods requiring warranty repair shall be sent freight prepaid to Pelco, Clovis, California. Repairs made necessary by reason of misuse, alteration, normal wear, or accident are not covered under this warranty.

Pelco assumes no risk and shall be subject to no liability for damages or loss resulting Pelco assumes no risk and shall be subject to no liability for damages or loss resulting from the specific use or application made of the Products. Pelco's liability for any claim, whether based on breach of contract, negligence, infringement of any rights of any party or product liability, relating to the Products shall not exceed the price paid by the Dealer to Pelco for such Products. In on event will Pelco be liable for any special, incidental or consequential damages (including loss of use, loss of profit and claims of third parties) however caused, whether by the negligence of Pelco or otherwise.

The above warranty provides the Dealer with specific legal rights. The Dealer may also have additional rights, which are subject to variation from state to state

If a warranty repair is required, the Dealer must contact Pelco at (800) 289-9100 or (559) 292-1981 to obtain a Repair Authorization number (RA), and provide the following information:

- 1. Model and serial number
- Date of shipment, P.O. number, Sales Order number, or Pelco invoice number
 Details of the defect or problem

If there is a dispute regarding the warranty of a product which does not fall under the warranty conditions stated above, please include a written explanation with the product when returned.

Method of return shipment shall be the same or equal to the method by which the item was received by Pelco.

RETURNS

In order to expedite parts returned to the factory for repair or credit, please call the factory at (800) 289-9100 or (559) 292-1981 to obtain an authorization number (CA number if returned for credit, and RA number if returned for repair).

All merchandise returned for credit may be subject to a 20% restocking and refurbishing charge.

Goods returned for repair or credit should be clearly identified with the assigned CA or RA number and freight should be prepaid. Ship to the appropriate address below If you are located within the continental U.S., Alaska, Hawaii or Puerto Rico, send goods

to:	
	Service Department
	Pelco
	3500 Pelco Way
	Clovis, CA 93612-5699
instructed to	cated outside the continental U.S., Alaska, Hawaii or Puerto Rico and are o return goods to the USA, you may do one of the following:
If the goods	are to be sent by a COURIER SERVICE, send the goods to:

Pelco

3500 Pelco Way Clovis, CA 93612-5699 USA

If the goods are to be sent by a FREIGHT FORWARDER, send the goods to: Pelco c/o Expeditors

473 Eccles Avenue South San Francisco, CA 94080 USA Phone: 650-737-1700

Fax: 650-737-0933

REVISION HISTORY

Manual # Date Comments

C224M-C 8/95 6/99

Revised outdoor mounting instructions and hardware kit. Revised to new style.

® Pelco, the Pelco logo, Spectra, Esprit, Genex, Legacy, and Camclosure are registered trademarks of Pelco.

[™] Endura and ExSite are trademarks of Pelco.

© Copyright 1999, Pelco. All rights reserved.

Free Manuals Download Website <u>http://myh66.com</u> <u>http://usermanuals.us</u> <u>http://www.somanuals.com</u> <u>http://www.4manuals.cc</u> <u>http://www.4manuals.cc</u> <u>http://www.4manuals.cc</u> <u>http://www.4manuals.com</u> <u>http://www.404manual.com</u> <u>http://www.luxmanual.com</u> <u>http://aubethermostatmanual.com</u> Golf course search by state

http://golfingnear.com Email search by domain

http://emailbydomain.com Auto manuals search

http://auto.somanuals.com TV manuals search

http://tv.somanuals.com