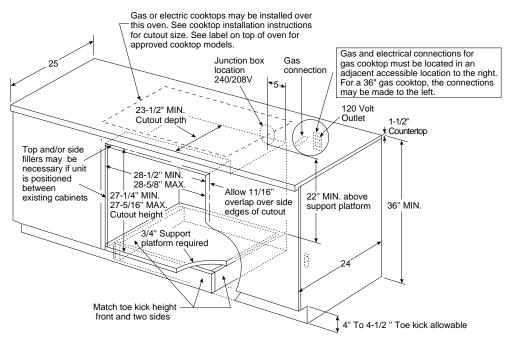


JTP18BABB - GE Profile™ 30" Single Wall Oven

Undercounter Installation (in inches)



Note: Oven is rated for use only under the following cooktops:

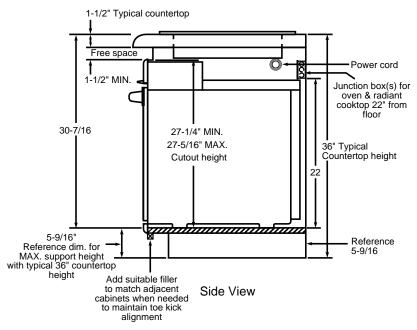
- GE 30" and 36" electric coil and CleanDesign cooktops (Excluding Induction)
- GE 30" and 36" gas standard and sealed burner cooktops

Note: Gas or electric cooktops may be installed over this oven. See cooktop installation instructions for cutout size. See label on back of oven for approved cooktop models.

Installation Information: Before installing, consult installation instructions [Pub. No. 31-10125] packed with product for current dimensional data and for alternate installation options.

Specification Revised 6/99

Optional Custom Installation for 30" CleanDesign (Excluding Induction) or Sealed Burner Gas Cooktop (in inches)



This installation is to achieve minimum gap between bottom of countertop and control panel.

Note: For this installation, the bottom trim will not be flush with a typical 4" toe kick.

Note: Cabinats installed adjacent to wall evens must have an adhesion spec

Note: Cabinets installed adjacent to wall ovens must have an adhesion spec of at least 194°

For answers to your Monogram,[®]
GE Profile Performance Series,[™]
GE Profile[™] or GE appliance questions, call
GE Answer Center[®] service, 800.626.2000.

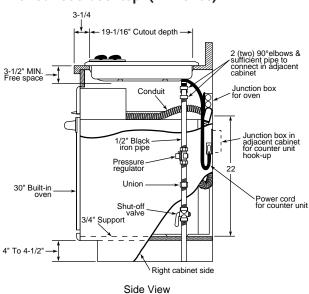




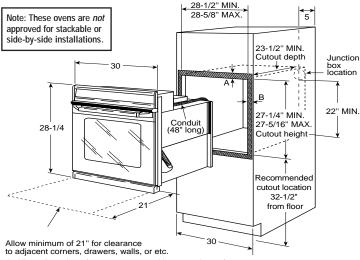
JTP18BABB - GE Profile™ 30" Single Wall Oven

Most 30" Wall Cabinets can be used with this unit.

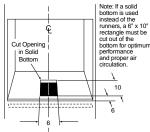
Optional Undercounter Installation with 36" Gas Cooktop (in inches)



Single Oven Wall-Mount or Cabinet Installation Dimensions (in inches)



A=Allow 1" overlap of oven over top and bottom edges of cutout. B=Allow 11/16"-3/4" for overlap of oven over side edges of cutout.



(Must Support 275 lbs.)

Specification Revised 6/99

KW Rating	
240V	3.6
208V	2.7
Breaker Size	
20 Amps [†]	

[†]Note: Check local codes for required breaker size

Note: Oven is rated for use only under the following cooktops:

- GE 30" and 36" electric coil and CleanDesign cooktops (Excluding Induction)
- GE 30" and 36" gas standard and sealed burner cooktops

Note: Gas or electric cooktops may be installed over this oven. See cooktop installation instructions for cutout size. See label on back of oven for approved cooktop models.


Installation Information: Before installing, consult installation instructions [Pub. No. 31-10125] packed with product for current dimensional data and for alternate installation options.

For answers to your Monogram,[®]
GE Profile Performance Series,[™]
GE Profile[™] or GE appliance questions, call
GE Answer Center[®] service, 800.626.2000.





JTP18BABB - GE Profile™ 30" Single Wall Oven



Features and Benefits

- TrueTemp™ System
- Convection Oven Convection Bake and Convection Roast
- Extra Large Capacity Self-Clean Oven with Delay Clean Option
- SmartSet Electronic Oven Controls with Digipad
- Electronic Clock and Kitchen Timer
- Automatic Meat Thermometer
- Hidden Bake Element
- 3 Oven Racks (Additional Rack Kit Available at Additional Cost)
- 7 Embossed Rack Positions
- Variable Broil / Six-Pass Broil Element
- Broiler Pan with Grid and Roasting Rack
- Up-Front Oven Light
- Frameless Glass Oven Door with Big-View Window
- Integrated Designer-Style Handle
- 30" Oven Cabinet Width Required
- Undercounter Installation Option
- Model JTP18WAWW White on white
- Model JTP18BABB Black on black
- Model JTP18AAAA Almond on almond

Specification Revised 6/99

Free Manuals Download Website

http://myh66.com

http://usermanuals.us

http://www.somanuals.com

http://www.4manuals.cc

http://www.manual-lib.com

http://www.404manual.com

http://www.luxmanual.com

http://aubethermostatmanual.com

Golf course search by state

http://golfingnear.com

Email search by domain

http://emailbydomain.com

Auto manuals search

http://auto.somanuals.com

TV manuals search

http://tv.somanuals.com