# CM500i | In-Ceiling Speaker Technical Information for System Engineers





#### Specifications: CM500i

#### Tile bridge included

System Type	5.25" Coax, in-ceiling, ported (33 Watt transformer for 25/70.7/100 Volt or voice coil/8 Ohm direct)		
Frequency Response (- 3 dB) <sup>1</sup>	78 Hz - 22 kHz		
Low Frequency (-10 dB) <sup>1</sup>	55 Hz - 22 kHz		
Max. Program Power	150 Watts		
Max. Continuous Power RMS <sup>2</sup>	75 Watts		
Max. UL Power Rating <sup>3</sup>	50 Watts		
Max. SPL dB @ 1 M	107.5 dB		
Sensitivity dB @ 1W/1M <sup>4</sup>	88.5 dB		
Impedance (nominal)	8 Ohm (nominal value)		
Coverage Angle (-6 dB @ 2 kHz)	140°		
Coverage Angle (-6 dB @ 10 kHz)	105°		
Directivity Factor (Q)	4.82 (Averaged 100 Hz - 10 kHz); 5.78 @ 2 kHz		
Directivity Index (DI)	6.21 dB (Averaged 100 Hz - 10 kHz); 7.62 dB @ 2 kHz		
Tap Selector	6-Position rotary switch with voice coil/8 Ohm direct		

#### **Transformer Taps**

70.7 V	Output	100 V	Output	25 V	Output
33 W	105.5 dB	33 W	105.5 dB	5 W	97.5 dB
17 W	103.0 dB	17 W	103.0 dB	2.5 W	94.5 dB
9 W	100.0 dB	9 W	100.0 dB	1.3 W	91.5 dB
6 W	98.5 dB	6 W	98.5 dB	0.63 W	88.5 dB
3 W	95.5 dB				

Transducers			
Low Frequency Driver	1 x 133 mm (5.25 in) Polypropylene cone, butyl rubber surround		
High Frequency Driver	25 mm (1.0 in) Convex aluminum tweeter with waveguide		
Low Frequency Voice Coil	25 mm (1.0 in)		
Crossover Frequency	3 kHz		
Network Type			
Low Pass	12 dB per octave, 2nd order		
High Pass	12 dB per octave, 2nd order		
Enclosure Material	Drawn aluminum backcan with ABS baffle		
Motor Board	Cast aluminum		
Grille	Iridite-plated steel with powder-coat finish		
Inputs	4 Pin, 5 mm Euroblock for individual or daisy chain connection		
Colors	Black or white		
Backcan Diameter	219.2 mm / 8.63 in		
Backcan Height	197 mm / 7.75 in		
Visible Diameter	271.9 mm / 10.71 in		
Visible Height	24.5 mm / .96 in		
Weight	3.4 kG / 7.5 lbs		
Shipping Weight	10.7 kG / 23.5 lbs (2 per box, includes tile bridges)		
Accessories			
Included	Tile bridge, Euroblock connector & installation aid		
Optional	Pre-Construction Bracket (AC-CM5-PCB),		
	Junction Box (AC-CM-JBOX)		
Packaging	2 Per box		

- <sup>1</sup> Frequency response is measured in half space and includes a low-frequency peak > + 3 dB.
- Continuous power rating, EIA-426-B test.
   UL testing specifies band-limited pink noise over the indicated frequency spectrum.
   2.83 Volts at a distance of 1 meter.

SoundTube continually develops new product innovations and improvements. Updates to existing products without prior notice are an example of SoundTube's drive for constant improvement.

#### **Key Features**

- BroadBeam® waveguide technology delivers a consistent dispersion pattern up to 10 kHz for maximum coverage area per speaker (EASE™ documented).
- One 133 mm (5.25 in) polypropylene woofer and one 25 mm (1.0 in) convex aluminum tweeter with FerroFluid™ cooling mounted to a proprietary castaluminum M5<sup>™</sup> baffle and heat sink.
- Rapid installation blind-mount, fixedwing mounting mechanism with constant tension design affixing to ceiling thickness tolerances ranging from 6.4 mm (0.25 in) to 42.9 mm (1.69 in).
- Separate tool-free magnetic grille & bezel assembly for ease of install & in-field painting.
- Iridite-plated steel grille with protective powder-coated finish for lasting durability.
- Easy access 6-position selectable tap switch for 25, 70.7 and 100 Volt applications with voice coil/8 Ohm direct simplifies ordering & inventory tracking.
- 88.5 dB average sensitivity offers highoutput capabilities & reduced amplification costs.
- UL 1480 rev. 5 & 2043, CE (EMC Directive 89/366/EEC, EN55020, EN55013 & IEC529 approval pending. Milspec 810 approved.
- Included accessories: Tile bridge, Euroblock connector & paint mask.
- Optional accessories: Pre-Construction Bracket, Junction Box and Square Grille for architectural specifications.
- High-quality black or white paint finish. Custom paint colors optional.

#### Description

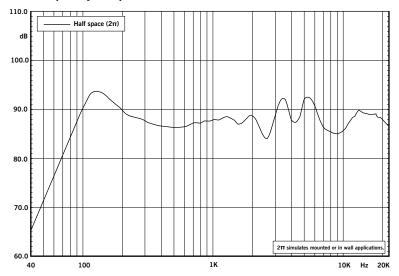
The CM500i is a 5.25" 2-way blind-mount in-ceiling speaker that delivers effective low-end response (55 Hz) and optimal offaxis performance (up to 10 kHz, EASE™ documented). SoundTube's proprietary BroadBeam® waveguide tweeter system delivers consistent high-performance audio across the operating bandwidth. The CM500i speaker design incorporates a low-profile grille, proprietary M5<sup>™</sup> motorboard, 6-position tap switch with voice coil/8 Ohm direct. Mounting hardware is included & features a fast & secure constant-tension fixed-wing mounting system.

## **CM500i**

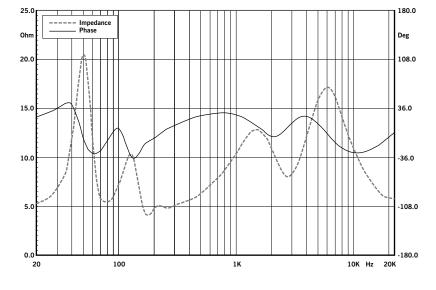
In-Ceiling Speaker
Preliminary Technical Information for System Engineers



#### Frequency Response



#### Phase/Impedance Reponse



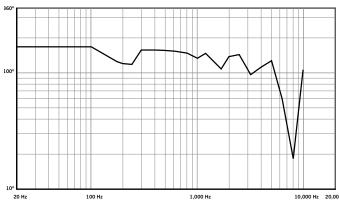
#### **Applications**

Designed for in-ceiling background to mid-level SPL applications, the CM500i is ideal for music & paging in courthouses, schools, retail stores, grocery, restaurants, hotels, casinos, museums, conference rooms & churches. For applications where additional bass is required, SoundTube's CM801i 8" subwoofer provides low-end response down to 43 Hz.

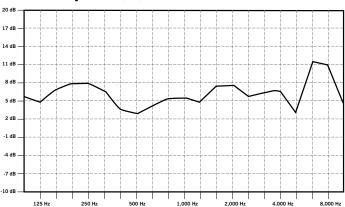
## BroadBeam® Wide **Dispersion Technology**

More than 3 years in development, SoundTube's proprietary BroadBeam® technology incorporates a high-frequency waveguide mated to a 1" convex aluminum tweeter. The BroadBeam® high-frequency waveguide delivers a consistent dispersion pattern across the upper registers of the frequency spectrum (up to 10 kHz, EASE™ documented). The result is an audio system with fewer speakers, reduced power needs, shorter installation time and cost savings on shipping & labor.

#### Beamwidth (-6dB)



#### **Directivity Index (DI)**





## Patented SoundTube **Technologies**

SoundTube Entertainment is constantly developing new technologies that enhance audio product performance. SoundTube Entertainment innovations are protected by multiple U.S. & international patents, which explicitly cover SoundTube dome, enclosure and dispersion technologies. SoundTube Entertainment actively defends its patents in order to protect SoundTube resellers and end users.

### Technical Data and **Specification Tools**

#### **Technical Data**

SoundTube Entertainment strives to provide complete and effective technical information and data to dealers, engineers and designers. All data are available from SoundTube Entertainment or at www.soundtube.com.

#### **Data Acquisition**

All performance data acquired at SoundTube's Technical Measurement Center (TMC) are analyzed using a

variety of standard measurement techniques, including Measured Length Sequence (MLS) and Time Delay Spectrometry (TDS). Performance, development and data acquisition tools include: Gold Line TEF 20, CLIO, LMS, LEAP, and proprietary modeling software. EASE™ data are acquired through an automated TEF 20/Outline/EASE<sup>™</sup> interface.

**EASE™ Data** – 3-D polar plots.

SoundTubeSPEC™ – Proprietary SoundTube speaker placement software.

#### Architectural Specifications

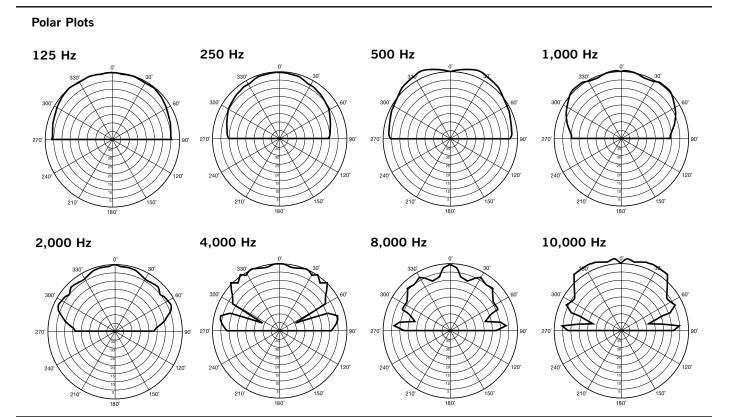
The loudspeaker shall consist of a 133 mm (5.25 in) low-frequency transducer and a 25 mm (1.0 in) high-frequency transducer with a crossover network installed in the enclosure. The low-frequency voice coil diameter shall be 25 mm (1.0 in).

Performance specifications of a typical production unit shall be as follows: Useable frequency response shall extend from 55 Hz - 22 kHz (-10 dB, half space, no external equalization). Measured sensitivity (2.83 Volt input, 1 meter) shall be at least 88.5 dB. The speaker

shall have a nominal impedance of 8 Ohms and be available for 25, 70.7 & 100 Volt modes with voice coil/8 Ohm direct. The frequency-dividing network shall have a crossover frequency of 3 kHz with slopes of 12 dB per octave (2nd order) for both low & high pass filters. Rated power capacity shall be at least 75 Watts continuous power (RMS) and conform to EIA-426-B testing. Maximum continuous output at 1 meter shall be 107.5 dB.

The low-frequency transducer shall have a polypropylene cone with rubber surround. The high-frequency transducer shall be constructed of aluminum with a proprietary BroadBeam® waveguide.

Installation for the CM500i shall be by 2-screw, blind-mount, constant tension winged assembly and shall attach to ceiling thickness tolerances ranging from 6.4 mm (0.25 in) to 42.9 mm (1.69 in). The fixed-wing assembly shall be constructed of glass-filled ABS material. The external wiring input connector shall be a 4-pin, 5 mm Euroblock for 8 Ohm or distributed systems and shall accept from 10 – 22 gauge wire.



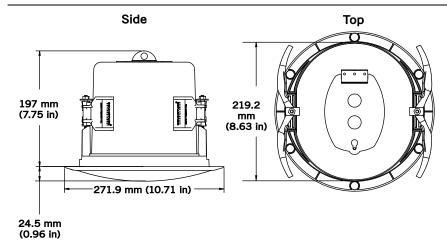
Technical data, EASE™ plots, SoundTubeSPEC™ software & product downloads available at www.soundtube.com

## CM500i In-Ceiling Speaker

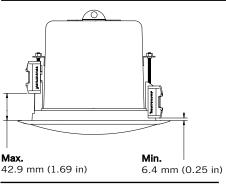
Preliminary Technical Information for System Engineers

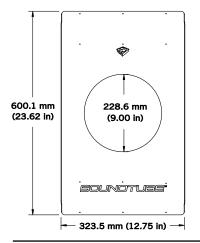


#### Mechanical Drawings




#### **Included Accessories**





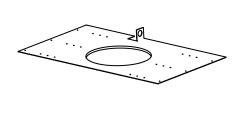
**Fixed Wing Mounting System** 

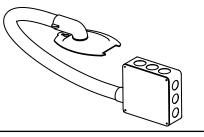


Tile Bridge

Paint Mask

#### Optional Accesories





Pre-Construction Bracket (AC-CM5-PCB)

Junction Box (AC-CM-JBOX)

The maximum backcan dimensions shall be no more than 197 mm (7.75 in) in height by 219.2 mm (8.63 in) in diameter. The maximum visible dimensions shall be no more than 24.5 mm (0.96 in) in height by 271.9 mm (10.71 in) in diameter. The backcan shall be constructed of aluminum.

The system shall include a 16-gauge galvanized steel support backing plate (tile bridge) to reinforce the ceiling material and tile support rails. The maximum tile bridge dimensions shall be no more than 600.1 mm (23.62 in) in length by 323.9 mm (12.75 in) in width and 11 mm (0.41 in) in thickness with a 228.6 mm (9.0 in) cutout for speaker mounting.

The grille shall be constructed of an ABS bezel and iridite-plated, powdercoated steel for lasting performance in the elements. The affixed grille and bezel shall be mounted to the speaker enclosure (backcan) via magnetic strip and include safety wire. Also included are a paint mask for in-field painting and an installation aid that serves as a handhold during mounting.

The CM500i has an optional Pre-Construction Bracket (AC-CM5-PCB) that shall be compatible with an optional Junction Box (AC-CM-JBOX). An 18gauge wire whip and Euroblock connector shall be included with the junction box. The maximum dimensions of the Pre-Construction Bracket shall be no more than 635 mm (25.0 in) in length by 381 mm (15.0 in) in width and 128 mm (5.0 in) (includes affixed junction box) in thickness with a 228.6 mm (9.0 in) cutout for speaker mounting.

The system shall be the SoundTube CM500i for both low & high impedance applications.

#### SoundTube Entertainment

6430 North Business Park Loop Park City, Utah 84098 Phone 435.647.9555

435.647.9666 Toll Free 800.647.TUBE www.soundtube.com

All SoundTube products come with a 5-year limited warranty.

SoundTube Entertainment manufactures a complete line of speakers for:

Open-Ceiling • In-Ceiling • Surface-Mount • Outdoor • Sound-Focusing

Free Manuals Download Website

http://myh66.com

http://usermanuals.us

http://www.somanuals.com

http://www.4manuals.cc

http://www.manual-lib.com

http://www.404manual.com

http://www.luxmanual.com

http://aubethermostatmanual.com

Golf course search by state

http://golfingnear.com

Email search by domain

http://emailbydomain.com

Auto manuals search

http://auto.somanuals.com

TV manuals search

http://tv.somanuals.com