

High-Power In-Ceiling Speaker

Technical Information for System Engineers



Specifications: HPCF8-T64 HPCF8-8

System Type		
		8" 2-way high-power in-ceiling (voice coil/8 Ohm direct
		or 64 Watt transformer for 70.7/100 Volt applications)
Frequency Response (-3 dB) ¹		75 Hz – 16.6 kHz
Frequency Response (-6 dB) ¹		70 Hz – 17.3 kHz
Low Frequency (-10 dB) ¹		52 Hz
Max. Program Power		250 W
Max. Continuous Power RMS ²		125 W
Max. SPL dB @ 1M		116 dB
Sensitivity dB @ 1W/1M ³		95 dB (half space)
Impedance		8 Ohm (nominal value)
Tap Selector		Selectable via tap wires.
Transformer Taps		
70.7 V Output	100 V	Output
64 W 113 dB	n/a	n/a
32 W 110 dB	64 W	113 dB
16 W 107 dB	32 W	110 dB
8 W 104 dB	16 W	107 dB
	I	
Coverage Angle (-6 dB @ 2 kHz)		115°
Coverage Angle (-6 dB @ 8 kHz)		90°
Directivity Factor (Q)		5.24 (100 Hz to 10 kHz averaged) 5.85 @ 2 kHz
Directivity Index (DI)		5.37 dB (100 Hz to 10 kHz averaged) 7.67 dB @ 2 kHz
Transducers		
Low Frequency Driver		1 x 203 mm (8.0 in) concentric coaxial coated fiber driver
High Frequency Driver		1 x 25 mm (1.0 in) compression driver with
		a 50 mm (2.0 in) titanium diaphragm
Crossover Frequency		1.8 kHz
Network Type		
Low Pass		12 dB per octave, 2nd order
High Pass		18 dB per octave 3rd order with protection circuitry
Inputs		Selectable tap wire
Enclosure Material		Steel backcan
Colors		Black or white
Backcan Diameter		305 mm (12.0 in)
Backcan Height		254 mm (10.0 in)
Visible Diameter		368 mm (14.5 in)
Visible Height		44 mm (1.75 in)
Net Weight		9.53 kG (21.0 lbs)
Accessories		
Included Accessories		Tile bridge, backcan & safety cable

¹ Frequency response is measured in half space.

² Continuous power rating, EIA-426-B test.

³ 2.83 Volts at a distance of 1 meter.

SoundTube continually develops new product innovations and improvements. Updates to existing products without prior notice are an example of SoundTube's drive for constant improvement.

© 2004 SoundTube Entertainment, Inc. All rights reserved. REV 07.21.05



ENTERTAINMENT

Key Features

- High-SPL, high-efficiency system for the sound reinforcement and PA markets.
- BroadBeamHP[®] wide dispersion pattern provides smooth off-axis coverage and reduces overall system costs.
- One 203 mm (8.0 in) concentric coaxial coated fiber driver, 25 mm (1.0 in) compression driver with a 50 mm (2.0 in) titanium diaphragm.
- Voice coil/8 Ohm direct & 70.7/100 Volt model options.
- Includes tile bridge, safety cable and backcan for ease of ordering and installation.
- Low-profile design for clean appearance.
- Dual-concentric driver design provides uniform horizontal coverage.
- Black & white color options.

Applications

The HPCF8 is a high-SPL flush-mount speaker with BroadBeamHP[®] dispersion technology providing a wide coverage pattern for in-ceiling applications. The HPCF8 is engineered for installations requiring full-range background and foreground music plus paging. A smooth and even coverage pattern makes the HPCF8 an ideal choice for use in gyms, aerobic rooms, convention centers, stadiums and other high-power in-ceiling applications.

Backcan

HPCF8 in-ceiling speakers are packaged with grille, tile bridges and backcan. HPCF8 backcan is UL listed for plenum spaces and houses the electrical sub-assembly and all connection hardware.

Crossover Network

An advanced crossover network with low-phase shift and impedance equalization generates a coherent wave front. The HPCF8 crossover incorporates UL-listed, military grade glass-epoxy board material for long-term reliability.

Technical Data

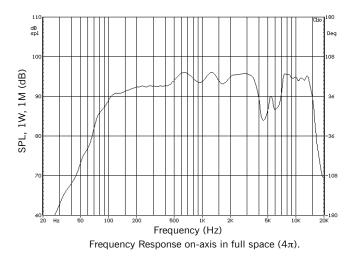
SoundTube Entertainment strives to provide complete and effective technical information and data to dealers, engineers and

designers. All data are available from SoundTube Entertainment or at www. soundtube.com.

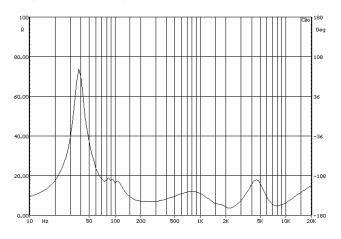


High-Power In-Ceiling Speaker Technical Information for System Engineers

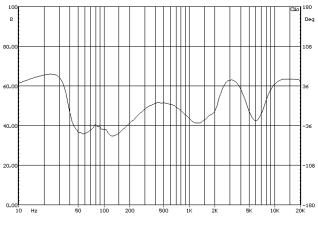
Frequency Response (unequalized)



Impedance Response



Phase Response



Technical data and downloads include:

Tech Sheets – Technical information and architectural specs for system engineers.

Data Acquisition

All performance data acquired at SoundTube's Technical Measurement Center (TMC) are analyzed using standardized measurement techniques, including Measured Length Sequence (MLS) and Time Delay Spectrometry (TDS). Performance, development, and data acquisition tools include: Gold Line TEF 20 Suite, CLIO, LMS, LEAP, and proprietary modeling software.

Data for Other SoundTube Products

Also available: sales & installation information for all SoundTube speaker systems, including open-ceiling, in-ceiling, surfacemount, in-ground and sound-focusing speakers.

Architectural Specifications

The loudspeaker shall be of in-ceiling design consisting of one 203 mm (8.0 in) concentric coaxial coated fiber driver, 25 mm (1.0 in) compression driver with a 50 mm (2.0 in) titanium diaphragm. The low frequency voice coil diameter shall be 50 mm (2.0 in).

Performance specifications of a typical production unit shall be as follows: Usable frequency response shall extend from 52 Hz – 17.3 kHz. The loudspeaker shall be available in separate 64 W transformer and 8 Ohm models. Taps shall be nominally 4 W @ 70.7 V (8 W @ 100 V), 8 W @ 70.7 V (16 W @ 100 V), 16 W @ 70.7 V (32 W @ 100 V), 32 W @ 70.7 V (64 W @ 100 V), 64 W @ 70.7 V (tap position not used @ 100 V). The frequency-dividing network shall have a crossover frequency of 1.8 kHz. Rated power capacity of the components and network shall be at least 125 Watts continuous RMS power.

The HPCF8 backcan shall be constructed of formed steel and the baffle of heat-resistant ABS material. The external wiring shall be accomplished via hardwire leads.

The system shall include a steel support backing plate (tile bridge) to reinforce the ceiling material and tile support rails. The

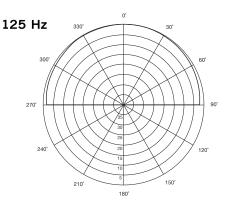
Technical data, EASE™ plots, SoundTubeSPEC™ software & product downloads available at www.soundtube.com

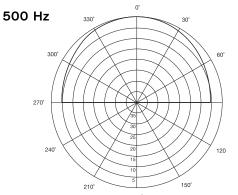


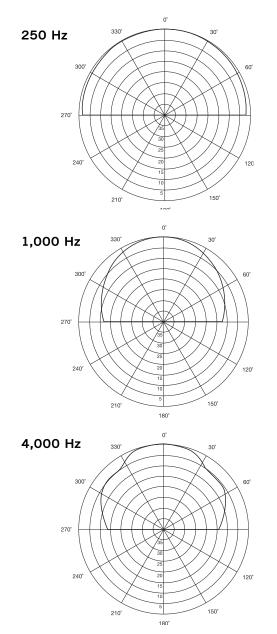
High-Power In-Ceiling Speaker Technical Information for System Engineers

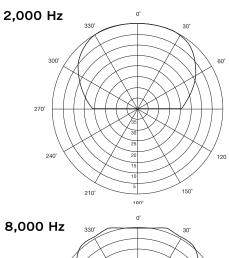


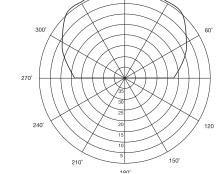
Horizontal One Octave Polars









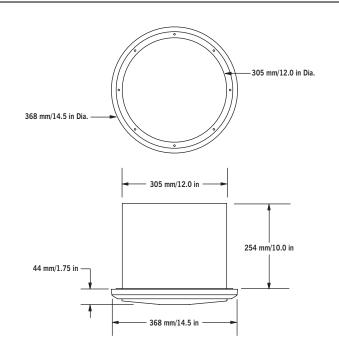


HPCF8

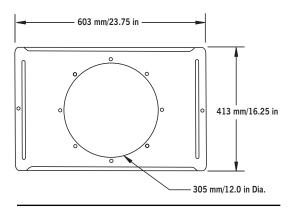
High-Power In-Ceiling Speaker

Technical Information for System Engineers

Mechanical Drawings



Included Accessories



Tile Bridge



rectangular tile bridge [603 mm (23.75 in) x 413 mm (16.25 in)] which is constructed of 23-gauge steel that drops into standard drop-tile ceiling systems.

Overall front face diameter shall not exceed 368 mm (14.5 in); overall depth from the bottom of the ceiling shall not exceed 44 mm (1.75 in) and shall weight no more than 9.53 kG (21.0 lbs).

The low-frequency transducer shall have a treated fiber cone and treated fabric surround that is formulated to resist weather elements and insects. The high-frequency transducer shall be constructed of one 25 mm (1.0 in) compression driver with a 50 mm (2.0 in) titanium diaphragm.

The systems shall be the SoundTube HPCF8-8 for low impedance and HPCF8-T64 for high impedance.

SoundTube Entertainment

6430 North Business Park Loop Park City, Utah 84098 Phone 435.647.9555 Fax 435.647.9666 Toll Free 800.647.TUBE www.soundtube.com

All SoundTube products come with a 5-year limited warranty.

Free Manuals Download Website <u>http://myh66.com</u> <u>http://usermanuals.us</u> <u>http://www.somanuals.com</u> <u>http://www.4manuals.cc</u> <u>http://www.4manuals.cc</u> <u>http://www.4manuals.cc</u> <u>http://www.4manuals.com</u> <u>http://www.404manual.com</u> <u>http://www.luxmanual.com</u> <u>http://aubethermostatmanual.com</u> Golf course search by state

http://golfingnear.com Email search by domain

http://emailbydomain.com Auto manuals search

http://auto.somanuals.com TV manuals search

http://tv.somanuals.com