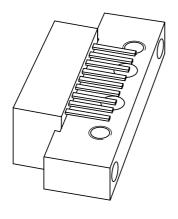
DISCRETE SEMICONDUCTORS

DATA SHEET



BGX885N 860 MHz, 17 dB gain push-pull amplifier

Product specification Supersedes data of 1997 Mar 26 2001 Nov 14





860 MHz, 17 dB gain push-pull amplifier

BGX885N

FEATURES

- · Excellent linearity
- · Extremely low noise
- · Silicon nitride passivation
- Rugged construction
- Gold metallization ensures excellent reliability.

DESCRIPTION

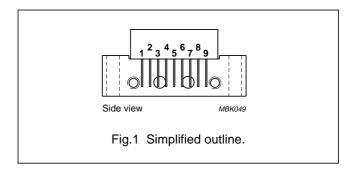
The BGX885N is a hybrid amplifier module designed for CATV/MATV systems operating over a frequency range of 40 to 860 MHz at a voltage supply of 24 V (DC).

PINNING - SOT115D

PIN	DESCRIPTION	
1	input; note 1	
2, 3	common	
4	60 mA supply terminal	
5, 6, 7	common	
8	+V _B	
9	output; note 1	

Note

1. Pins 1 and 9 carry DC voltages.



QUICK REFERENCE DATA

SYMBOL	PARAMETER	CONDITIONS	MIN.	MAX.	UNIT
G _p	power gain	f = 50 MHz	16.5	17.5	dB
		f = 750 MHz	17.3	_	dB
I _{tot}	total current consumption (DC)	V _B = 24 V	_	240	mA

LIMITING VALUES

In accordance with the Absolute Maximum Rating System (IEC 60134).

SYMBOL	PARAMETER	MIN.	MAX.	UNIT
V _B	DC supply voltage	_	26	V
Vi	RF input voltage	_	65	dBmV
T _{stg}	storage temperature	-40	+100	°C
T _{mb}	operating mounting base temperature	-20	+100	°C

860 MHz, 17 dB gain push-pull amplifier

BGX885N

CHARACTERISTICS

Table 1 Bandwidth 40 to 860 MHz; $V_B = 24 \text{ V}$; $T_{mb} = 30 \,^{\circ}\text{C}$; $Z_S = Z_L = 75 \,^{\circ}\Omega$

SYMBOL	PARAMETER	CONDITIONS	MIN.	MAX.	UNIT
Gp	power gain	f = 50 MHz	16.5	17.5	dB
		f = 750 MHz	17.3	_	dB
SL	slope cable equivalent	f = 40 to 860 MHz	0.2	1.4	dB
FL	flatness of frequency response	f = 40 to 860 MHz	_	±0.3	dB
S ₁₁	input return losses	f = 40 MHz; note 1	20	_	dB
		f = 800 to 860 MHz	10	_	dB
S ₂₂	output return losses	f = 40 MHz; note 1	20	_	dB
		f = 640 to 860 MHz	15	_	dB
d ₂	second order distortion	note 2	_	-53	dB
Vo	output voltage	$d_{im} = -60 \text{ dB}$; note 3	61	_	dBmV
		$d_{im} = -60 \text{ dB}$; note 4	60	_	dBmV
NF	noise figure	f = 50 MHz	_	7.5	dB
		f = 350 MHz	_	7.5	dB
		f = 550 MHz	_	7.5	dB
		f = 650 MHz	_	7.5	dB
		f = 750 MHz	_	8	dB
		f = 860 MHz	_	8	dB
I _{tot}	total current consumption (DC)	note 5	_	240	mA

Notes

1. Decrease per octave of 1.5 dB.

```
2. f_p = 349.25 \text{ MHz}; V_p = V_o = 59 \text{ dBmV}; f_q = 403.25 \text{ MHz}; V_q = V_o; measured at f_p + f_q = 752.5 \text{ MHz}.
```

3. Measured according to DIN45004B:

```
\begin{array}{l} f_p = 341.25 \text{ MHz; } V_p = V_o; \\ f_q = 348.25 \text{ MHz; } V_q = V_o - 6 \text{ dB;} \\ f_r = 350.25 \text{ MHz; } V_r = V_o - 6 \text{ dB;} \\ \text{measured at } f_p + f_q - f_r = 339.25 \text{ MHz.} \end{array}
```

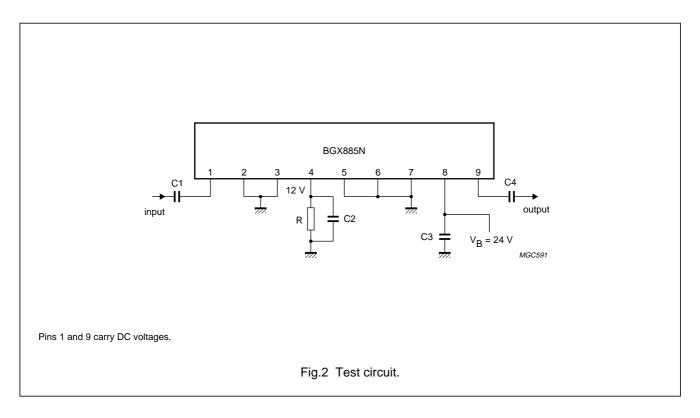
4. Measured according to DIN45004B:

```
\begin{split} f_p &= 851.25 \text{ MHz; } V_p = V_o; \\ f_q &= 858.25 \text{ MHz; } V_q = V_o - 6 \text{ dB;} \\ f_r &= 860.25 \text{ MHz; } V_r = V_o - 6 \text{ dB;} \\ \text{measured at } f_p + f_q - f_r = 849.25 \text{ MHz.} \end{split}
```

5. The module normally operates at $V_B = 24 \text{ V}$, but is able to withstand supply transients up to 30 V.

860 MHz, 17 dB gain push-pull amplifier

BGX885N



List of components (see Fig.2)

COMPONENT	DESCRIPTION	VALUE
C1, C3, C4	ceramic multilayer capacitor	1 nF (max.)
C2	ceramic multilayer capacitor	1 nF
R	resistor	200 Ω, 1 W

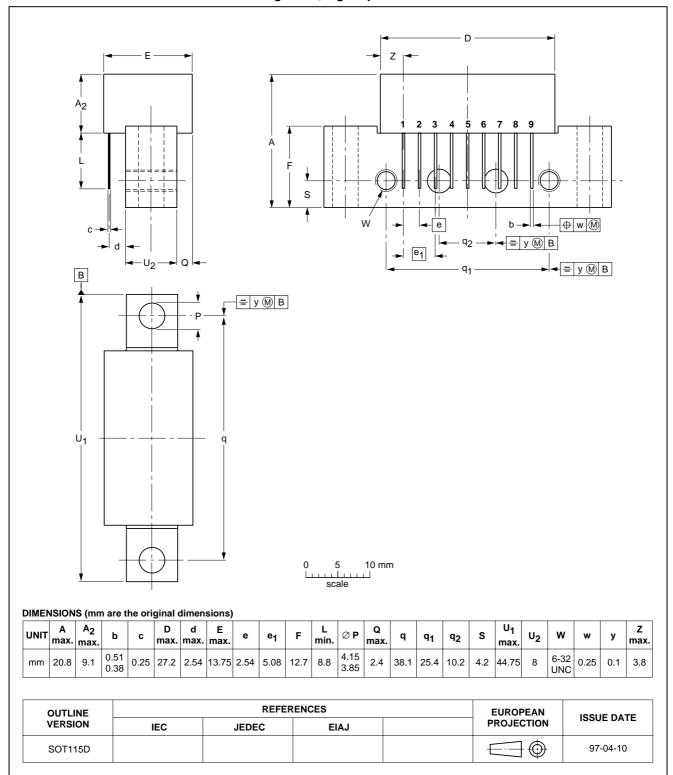
860 MHz, 17 dB gain push-pull amplifier

BGX885N

PACKAGE OUTLINE

Rectangular single-ended package; aluminium flange; 2 vertical mounting holes; 2 x 6-32 UNC and 2 extra horizontal mounting holes; 9 gold-plated in-line leads

SOT115D



2001 Nov 14 5

Download from Www.Somanuals.com. All Manuals Search And Download.

860 MHz, 17 dB gain push-pull amplifier

BGX885N

DATA SHEET STATUS

DATA SHEET STATUS(1)	PRODUCT STATUS ⁽²⁾	DEFINITIONS
Objective data	Development	This data sheet contains data from the objective specification for product development. Philips Semiconductors reserves the right to change the specification in any manner without notice.
Preliminary data	Qualification	This data sheet contains data from the preliminary specification. Supplementary data will be published at a later date. Philips Semiconductors reserves the right to change the specification without notice, in order to improve the design and supply the best possible product.
Product data	Production	This data sheet contains data from the product specification. Philips Semiconductors reserves the right to make changes at any time in order to improve the design, manufacturing and supply. Changes will be communicated according to the Customer Product/Process Change Notification (CPCN) procedure SNW-SQ-650A.

Notes

- 1. Please consult the most recently issued data sheet before initiating or completing a design.
- 2. The product status of the device(s) described in this data sheet may have changed since this data sheet was published. The latest information is available on the Internet at URL http://www.semiconductors.philips.com.

DEFINITIONS

Short-form specification — The data in a short-form specification is extracted from a full data sheet with the same type number and title. For detailed information see the relevant data sheet or data handbook.

Limiting values definition — Limiting values given are in accordance with the Absolute Maximum Rating System (IEC 60134). Stress above one or more of the limiting values may cause permanent damage to the device. These are stress ratings only and operation of the device at these or at any other conditions above those given in the Characteristics sections of the specification is not implied. Exposure to limiting values for extended periods may affect device reliability.

Application information — Applications that are described herein for any of these products are for illustrative purposes only. Philips Semiconductors make no representation or warranty that such applications will be suitable for the specified use without further testing or modification.

DISCLAIMERS

Life support applications — These products are not designed for use in life support appliances, devices, or systems where malfunction of these products can reasonably be expected to result in personal injury. Philips Semiconductors customers using or selling these products for use in such applications do so at their own risk and agree to fully indemnify Philips Semiconductors for any damages resulting from such application.

Right to make changes — Philips Semiconductors reserves the right to make changes, without notice, in the products, including circuits, standard cells, and/or software, described or contained herein in order to improve design and/or performance. Philips Semiconductors assumes no responsibility or liability for the use of any of these products, conveys no licence or title under any patent, copyright, or mask work right to these products, and makes no representations or warranties that these products are free from patent, copyright, or mask work right infringement, unless otherwise specified.

860 MHz, 17 dB gain push-pull amplifier

BGX885N

NOTES

Philips Semiconductors – a worldwide company

Contact information

For additional information please visit http://www.semiconductors.philips.com. Fax: +31 40 27 24825 For sales offices addresses send e-mail to: sales.addresses@www.semiconductors.philips.com.

© Koninklijke Philips Electronics N.V. 2001

SCA73

All rights are reserved. Reproduction in whole or in part is prohibited without the prior written consent of the copyright owner.

The information presented in this document does not form part of any quotation or contract, is believed to be accurate and reliable and may be changed without notice. No liability will be accepted by the publisher for any consequence of its use. Publication thereof does not convey nor imply any license under patent- or other industrial or intellectual property rights.

Printed in The Netherlands

613518/05/pp8

Date of release: 2001 Nov 14

Document order number: 9397 750 08814

Let's make things better.

Philips
Semiconductors





Free Manuals Download Website

http://myh66.com

http://usermanuals.us

http://www.somanuals.com

http://www.4manuals.cc

http://www.manual-lib.com

http://www.404manual.com

http://www.luxmanual.com

http://aubethermostatmanual.com

Golf course search by state

http://golfingnear.com

Email search by domain

http://emailbydomain.com

Auto manuals search

http://auto.somanuals.com

TV manuals search

http://tv.somanuals.com