

In-Car Entertainment Guide 2005




# Go for the extreme sensation

You go to extremes. Push the limits. Always ready for a challenge. Pioneer as well: constantly stretching the barrier of design, technology, and performance. Like you, Pioneer demands uncompromising perfection. An individualistic philosophy, apparent in each and every Pioneer product. A strong-minded attitude that we share with you.

# CONTENTS

NAVIGATION AND AV ENTERTAINMENT	→ 4
HEADUNITS	→ 14
PRS – PIONEER REFERENCE SERIES	→ 34
AMPS 'N SUBS	→ 40
SPEAKERS	→ 54
ACCESSORIES	→ 74
FEATURES AND SPECIFICATIONS	→ 76
GLOSSARY	-> 85



#### PIONEER HOT PRODUCTS



# One for all, all-in-one

Top-of-the-list for top-of-the-line navigation: Pioneer, of course. But if you want more, much more, this unique all-in-one navigation and entertainment unit is for you. The AVIC-X1R gets you direct to your destination using the latest navigation technology and the most extensive European map database, while keeping the back seat happy with simultaneous entertainment – be it a MP3/CD-RW compilation of their favourite road tunes or the latest DVD movie. A total-control touch panel makes road tripping better than ever.

# Totally tuned

Want to know more about your car? The AVG-VDP1 Vehicle Dynamics Processor is the answer. All your vital vehicle stats are displayed GPS-fashion on the touch panel display. With several display modes that will really get you charged up. Highly addictive with the AVH-P5700DVD audio visual headunit, for an integrated sound and entertainment extravaganza with play-it-all CD and DVD-Video. After this, you'll never go back to a standard headunit.



AVH-P5700DVD AV Headunit with AVG-VDP1 on display





# Talk trouble-free

The new buzz is **Bluetooth** wireless technology. Cool and convenient, now here for your car. All you need is the DEH-P70BT: it will automatically communicate with almost any **Bluetooth** wireless technology enabled mobile phone. You'll be making and taking those important calls right through your headunit – hands-free – even if your phone is in your pocket or briefcase.



# Tap into the power of portable digital music

iPod<sup>®</sup> addicts can't get enough of their little 'jukebox'. That's why Pioneer has developed this nifty optional adapter, the CD-IB100, to plug your iPod into most Pioneer IP-Bus headunits. Your digi-music collection blasting over your in-car sound system, it doesn't get more

personal than this. Perfect for livening up a weekend road trip or commute to work. And when you reach your destination, just pocket your iPod.





iPod® Mini



**EXTREME SPI** 

# Supersonic SPL

If you are a sonic cowboy, you'll need to rustle up some of these wild SPL amps and subs. This year, Pioneer has bred two new competition-level class-D amplifiers to handle the power streak of the world-class SPL subwoofers. Whether you decide to ride the champion TS-W5000SPL or another SPL sub, make sure that you drive it home with a class-D SPL amplifier. Power you don't want to tame.

## Urban warriors

You beef up your car; we'll beef up your sound with our new enhanced a-Ccelerate series of tough, street-smart coaxial speakers and subwoofers. Defend your turf with the aggressive output power, packed to pump out maxi-decibels. Stealth black-on-black or slick silver gives extra punch to any tuned up car cabin. You'll not only look the part of an urban warrior, you'll be one – the loudest on the block. We guarantee it.



TS-A2511 Speaker

# Supersonis CDI

Download from Www.Somanuals.com. All Manuals Search And Download.

PIONEER HOT PRODUCTS

5

**DVD NAVIGATION AV HEADUNIT** 



### FUN FOR ALL

With the multi-tasking AVIC-XIR, the navi directions keep right on coming while the music or a DVD film – on an optional rear screen – keeps right on playing.

#### HOOK 'EM UP

Have no fear if integration is your motto. The AVIC-XIR has a vast capacity. So go ahead and hook up a TV tuner, multi-DVD player, game console...

With TMC Traffic Information, you'll never be stuck again. The AVIC-X1R warns you

well ahead of time and automatically offers alternative routes.

#### CONTROL AT A TOUCH

The high-tech touch panel display is the perfect control centre. Every aspect is superfast for smooth access to all guidance, map and display options.







TRAFFIC JAM? NO PROBLEM



The key features are indicated by means of coloured icons. Step-up features versus a lower model are highlighted in red. For an explanation on icons, see pages 85 – 91. For full features, please see pages 76 – 79.

# The one and only all-in-one

Like you, the new AVIC-X1R really is unique: the only single unit of its kind to navigate and entertain simultaneously. From the world leader in car navigation, Pioneer's AVIC-X1R will get you anywhere in Europe - thanks to its comprehensive DVD map database. Both on-screen maps and voice instructions guide you step-by-step to your destination, whether through the urban jungle or cross-country. The touch panel display puts you in total control. Meanwhile, you can jam to an MP3 or CD, or the gang in the back can even watch a favourite DVD movie - while navigation continues uninterrupted. You like to travel first class? Expand further with a TV tuner, multi-DVD player, even hook up games, and passengers can enjoy their entertainment of choice. Whether navigating or entertaining, or both at once, with the AVIC-X1R you can have it all. 4 MAA/PALL MALL (LOI 180 in inin 🕁 🌒 📠 CNDV-50MT AVIC-X1R NEW SFEQ **DVD NAVIGATION AV HEADUNIT** HI-Va CYBER Ready for iPod ALWAYS ON THE RIGHT TRACK The superfast AVIC-X1R guides you to the destination of your choice using clear voice commands and accurate maps displayed on the touch panel. CUSTOMISE YOUR NAVIGATION

Everyone likes to receive navigation information in different ways. This is why the AVIC-X1R offers a choice of 6 advanced view modes.

This catalogue only features highlights of Pioneer's Navigation and AV Entertainment line-up. For more information, visit the Pioneer website at <u>www.pioneer-eur.com</u> or your local car navigation/AV dealer.

NAVIGATION

AND

A

ENTERTAINMENT

# The most practical and logical co-pilot

If you're on the hunt for navigation then the AVIC-800DVD has your name on it. It's the most capable co-pilot you'll ever find, one that listens when you talk. All you need to do is add a Pioneer touch panel display and you'll be well on your way – with sophisticated guidance graphics, including the original Driver's View mode, to take you directly to your destination's doorstep. Control of your car is at its max with hands on the wheel at all times. Leave the maps at home, sit back and enjoy the ride.





Standard



AVIC-800DVD

**DVD NAVIGATION UNIT** 

CYBER

TMIS

#### THE CHOICE TO DISPLAY

Just add a Pioneer touch panel display for a pure high-end navigation system. Or better yet, slide a Pioneer AV headunit in the dash, tuck the AVIC-800DVD away, and you'll have full-blown navi-entertainment.

#### YOUR INTELLIGENT NAVIGATOR

Navigation doesn't get any smarter than this. The high-performance searching, routing and guidance make getting to your destination a breeze. AVIC-800DVD also takes voice commands, so you have total hands-on-the-wheel control.



### EUROPE HASSLE-FREE ON ONE DVD DISC

No more hassles with changing discs when you cross borders. Now you only need one DVD Navigation Map Disc for all of Europe: that's 22 countries. Tailored to our easy-to-navigate GUI, it's the most comprehensive map disc available: over 6.6 million kilometres of European roads; 31 detailed city maps and 1.65 million points of interest. You can select from 65 different POI categories – from preferred cuisine to a particular gas station.



\* Traffic Information feature subject to governmental or private service and/or license if applicable.

The key features are indicated by means of coloured icons. Step-up features versus a lower model are highlighted in red. For an explanation on icons, see pages 85 – 91. For full features, please see pages 76 – 79.

# Perfect navi pair-up: touch panel displays

Pioneer's super swift touch panel displays are the ideal companion for the AVIC-800DVD navigation unit. Touch panel operation is superfast, just scroll and tap on the screen to confirm your choice.



# AVD-W6210

# 6.5-INCH WIDE-SCREEN TOUCH PANEL COLOUR DISPLAY

mounts to your dashboard. When you leave your car, just click it off and stow it away.



## AVX-7600 7-INCH WIDE-SCREEN IN-DASH TOUCH PANEL COLOUR DISPLAY



NAVIGATION AND AV ENTERTAINMENT

Nothing so smooth as this 7-inch motorised touch panel display, as it slides in and out of its dash position. It handles navigation and AV entertainment with cool versatility.

### NAVI TOUCH PANELS THAT DOUBLE AS ENTERTAINMENT DISPLAYS

Both touch panel displays work with additional video sources, so go ahead and get creative. Let them be the centre of your whole entertainment system, and enjoy TV and movies on the go.

### A SOLUTION THAT SUITS YOU

We've come up with a few ideas to make sure your AV navigation system suits your style. All Pioneer combo packages have full functionality; Europe-on-one-disc DVD map navigation with touch panel operation; and voice recognition for hands-on-the-wheel safety. Just pair up the **AVIC-800DVD** with one of the following:



AVIC991HVT

AVH-P7500DVDII – maximise your navigation system with premium in-car cinema entertainment including DVD-Video playback and 5.1-channel surround sound. (AVIC991HVT DVD Navigation/AV Package)

AVH-P5700DVD – adds AV entertainment to the navigation mix, including DVD-Video playback. (AVIC810HVT DVD Navigation/AV Package) AVD-W6210 – the simple solution for straightforward navigation, with an on-dash touch panel display. (AVIC610T DVD Navigation Package)

This catalogue only features highlights of Pioneer's Navigation and AV Entertainment line-up. For more information, visit the Pioneer website at www.pioneer-eur.com or your local car navigation/AV dealer.



NEW

# Take entertainment centre stage

AVH-P7500DVDII

MULTI-CHANNEL DVD AV HEADUNIT

		MP	3 🐺	Dual			dts
SLA	6 RCA PRE-OUTS	Hi-Volt	IP-Bus CONTROL	TV CONTROL	Full DAB SOURCE CONTROL	DVD SOURCT CONTROL	Aux-In
83	Radio	D4Q	Disc Title MEMGR3	5 2 CHANNEL SURROUWD SCOWD	MOSFET 50wx5	Built-In DSP	EEG! Gr/HPF

.

Si Cesh

10

Ready for

iPod

Fast forward to your entertainment future with the AVH-P7500DVDII. This AV headunit has got it all: maximum in-car entertainment complete with a high-fidelity stereo, AV master and DVD player, finished off by a total-control 7-inch touch panel display. It's ready to take on DVD-Audio and most other digital discs - indulging your ears in truly exceptional sound. Dual Zone is a neat bit of technology that doubles the entertainment satisfaction. While the front listens to their music of choice - built-in AM/FM tuner, an optional DAB tuner,

a multi-CD player or even the whole collection of iPod®\* tunes – the rear can view a DVD or TV show. The cinematic experience is full-blown with 5.1 channels of surround sound blasting from the built-in DSP and multi-channel decoders.



The key features are indicated by means of coloured icons. Step-up features versus a lower model are highlighted in red.

For an explanation on icons, see pages 85 - 91. For full features, please see pages 76 - 79.



The concept is pure and simple. All the top audio features of a Pioneer headunit, visualised to perfection on the motorised 6.5-inch touch panel display. Step up to the AVH-P5700DVD. The slim AV headunit slots smoothly in your dash, and contains all the essentials and more: a prime D4Q digital AM/FM tuner, solid DVD player and AV master. An audio powerhouse, it's up on the latest formats like WMA and MP3 for sonic



perfection. But the best part? It's expandable. You can hook up a Vehicle Dynamics Processor, DAB tuner, multi-CD player or the AVIC-800DVD for in-car navigation. So if you want a straightforward AV headunit with future-ready functionality, then this is the option for you.



iPod® Mini

If you're hooked on your iPod®, you'll want to hook up the optional CD-IB100 iPod® adapter. It doesn't get any better than your digital music mix playing over your car system.



#### CROWD PLEASING VISUALS

Slip a DVD film into the built-in player or consider the new Pioneer GEX-P5700TVP for TV on the move. Either way, there's no end to your viewing pleasure.



TUNED-UP SURROUND SOUND

Impress your mates with the tuning brilliance of Dolby Digital/DTS/Dolby Pro Logic II surround sound, perfectly matched to your car's acoustics. Just hook up the DEQ-P6600 multi-channel digital signal processor to the AVH-P5700DVD.



KNOW YOUR CAR'S STATS: THE VEHICLE DYNAMICS PROCESSOR

All the car stats and specs you can imagine, tuning types will love the GPS-like experience behind the new AVG-VDP1 Vehicle Dynamics Processor.

> This catalogue only features highlights of Pioneer's Navigation and AV Entertainment line-up. For more information, visit the Pioneer website at www.pioneer-eur.com or your local car navigation/AV dealer.



# Add a dash of DVD to the system

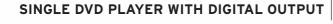


DVD is the way you want to go, but so is powerful headunit control. The **DVH-P5000MP**, a 1-DIN MP3/CD headunit integrated with a DVD-Video player, is the clear-cut winner. With the Dual Zone feature, you enjoy your music while the back seat watches their favourite DVD movie – on an optional Pioneer display. Complete the cinematic experience by adding the **DEQ-P6600** Digital Signal Processor for intense Dolby Digital and DTS 5.1-channel surround sound.

When you can add the 6-disc **XDV-P9-II** multi-DVD player. It also handles CD and VideoCD discs. Connect to the **DEQ-P6600** Digital Surround Processor for striking Dolby Digital/DTS surround sound. For a simpler DVD solution, there is also the **SDV-P7** single 1-DIN DVD unit with the same wide range of playback possibilities.

SDV-P7







XDV-P9-II MULTI-DVD PLAYER WITH DOLBY DIGITAL/ DTS DIGITAL OUTPUT

The key features are indicated by means of coloured icons. Step-up features versus a lower model are highlighted in red. For an explanation on icons, see pages 85 – 91. For full features, please see pages 76 – 79.

# How to be a crowd pleaser

There are so many different ways to entertain the crowd: TV, DVD, games... If your passengers can't agree, let them each make their own choice of entertainment. Then multiple displays are the answer. Where to put them? The choice is yours.

13



### AVR-W6100 6.5-INCH WIDE-SCREEN LCD COLOUR DISPLAY FOR ROOF MOUNT

The **AVR-W6100** is a 6.5-inch roof-mounted screen that flips down and swivels for ideal viewing. Made to match the **GEX-6100TVP** TV tuner for TV on the go. The **SE-IRM250** cordless headphones make sure the pleasure is all yours.



# AVD-W8000

## 8-INCH WIDE-SCREEN LCD COLOUR DISPLAY

AVD-W6200

## 6.5-INCH WIDE-SCREEN LCD COLOUR DISPLAY

The **AVD-W6200**, an all-around 6.5-inch display, mounts right in the front headrest, between the 2 front seats, or from the roof – practically wherever it suits you. No matter where, you get superb, bright pictures. Or enlarge your image with the **AVD-W8000**, the 8-inch wide-screen version.



## HIDE-AWAY TV TUNER



Here's a TV tuner that gives you even more choices. Hook it up to a Pioneer source unit, or directly to a Pioneer display. You won't miss a favourite programme on the road again.



AVD-W8000





The gang in the back can each select their own source with the **CD-VS33** AV Selector: a DVD movie, TV show, home movies from a camcorder, or a game. Eliminate back seat bickering once and for all.

This catalogue only features highlights of Pioneer's Navigation and AV Entertainment line-up. For more information, visit the Pioneer website at www.pioneer-eur.com or your local car navigation/AV dealer.

NEW



# Aerodynamic in design. Pole position in Car audio.

Colourful classic combinations or futuristic top-tech designs – whatever revs you up, you're sure to find a Pioneer headunit to get your adrenaline pumping. Techno-functionality freaks will yearn for **Bluetooth** wireless technology while iPod<sup>®</sup> fans will insist on an iPod<sup>®</sup> adapter-ready model – just a few elements of Pioneer's famous pedal-to-the-metal integration. Take the fast track to an exhilarating Pioneer headunit with tuned-up technology, tuned in to the latest media. You're sure to beat the clock.





Rev up for a revolution in design and entertainment with this stunning conceptual headunit. The motorised silver front panel slides in and out to reveal a dynamic 3-D multi-language Colour Organic EL display. Completely control every dimension of your listening experience with the advanced built-in DSP, the Auto Time Alignment and Auto EQ features.

For information on the iPod® adapter, please see page 19.




A SYSTEM THAT SPEAKS YOUR LANGUAGE

View essential information, even when the silver-finish front panel is closed.

Slide ope menu is r

Slide open the motorised display to reveal the large Colour Organic EL screen, with its 3-D animated graphics. The display menu is navigable in your favourite language – English, French, German, Italian, Spanish or Dutch.



The key features are indicated by means of coloured icons. Step-up features versus a lower model are highlighted in red. For an explanation on icons, see pages 85 – 91.



Download from Www.Somanuals.com. All Manuals Search And Download.

For full features, please see page 80.

HEADUNITS

17



Be first in line for this Pioneer premiere: the DEH-P70BT. This must-have tuner with **Bluetooth** wireless technology seamlessly integrates your **Bluetooth** wireless technology enabled mobile phone right into your in-car entertainment system. Complete with the microphone, you'll be ready to start your day straightaway, without taking your hands off the wheel. An enticing pure blue OEL perfectly balanced by the stylised rotary commander gives this CD RDS tuner a cutting edge. Pioneer knows technology matters most, which is why you'll find MP3/WMA/WAV and AAC playback, and an improved D4Q+ tuner for razor-sharp clarity. Create a full-blown multimedia system and add up a DVD player, DAB tuner, or even your iPod<sup>®</sup>, using the optional iPod<sup>®</sup> adapter\*.

\* For more information on the iPod® adapter, please see page 19.



# Bluetooth CHANGING THE WAY YOU COMMUNICATE

Time to talk true integration. With revolutionary **Bluetooth** wireless technology, Pioneer's DEH-P70BT communicates automatically with most **Bluetooth** wireless technology enabled mobile phones. No connection required; simply put the phone within range of the headunit and they recognise each other. Even when the phone is stowed away, incoming calls can be received through the car audio system. Use voice-recognition dialling\* to place calls via the headunit, to any of your 500 numbers in the primary phone book. Create up to five phone books and separate call lists. For easy confirmation, contact names or numbers from the phone book are shown on the OEL display. The microphone means you no longer need an additional hands-free installation kit. The DEH-P70BT: truly the answer to stress-free calling and safer driving.



The key features are indicated by means of coloured icons. Step-up features versus a lower model are highlighted in red. For an explanation on icons, see pages 85 – 91.



Tap into the power of portable digital music with the  $iPod^{(B)}$  adapter. Start with almost any Pioneer headunit equipped with an IP-Bus connection and use the optional adapter CD-IB100 to link your  $iPod^{(B)}$  to your sound system for – literally – days of your favourite digital music. Pepping up a cross-country trip or spicing up your daily commute, the Pioneer  $iPod^{(B)}$  adapter also does double duty as an iPod charger.



### SMART MOVE: YOUR iPod<sup>®</sup> IN YOUR CAR

#### Free to drive:

Connect your iPod<sup>®</sup> to the Pioneer iPod<sup>®</sup> adapter for distraction-free, safe driving. Your iPod completely integrates into your sound system. Control it: from your headunit, from the remote, or, from the steering wheel remote control.

#### Free to choose:

Decide on the in-car positioning of your iPod<sup>®</sup>, once you've hooked up: the console, the passenger seat, or safely tucked away in the glove compartment – in fact, almost anywhere.

#### Free to listen:

Just a quick glance at your headunit says it all: song, artist, album and more. Via the headunit or remote, you scan the music you want by playlist, genre, artist, album or simply search for a specific song.

Indulge your digital lifestyle and enjoy thousands of songs on your iPod® - in your car - all thanks to your Pioneer iPod® adapter.

Note: iPod is for legal or rightholder-authorized copying only. Don't steal music. iPod is a trademark of Apple Computer, Inc., registered in the U.S. and other countries. iPod® capacity depends on model type and compression format. For more information, please consult our website at <u>www.pioneer-eur.com</u>.



> 20

HIGH POWER CD RDS TUNERS <

The key features are indicated by means of coloured icons. Step-up features versus a lower model are highlighted in red. For an explanation on icons, see pages 85 – 91.

HIGH POWER CD RDS TUNERS	(	<i>[</i>	1 11	> 21
	DEH-P77MP P3/CD RDS TUNER			NSFET CCG* Auto DW/vt DF/NPF Sound LDF/NPF Sound LDF/NPF Sound LDF/NPF Auto-In OKTRON Remate Aux-In

D/A converters, it will enhance every element of your listening pleasure. Pair this high-fidelity attitude with its high-tech D4Q tuner and precision-engineered equaliser system, and it has no choice but to make your sonic dreams come true.

For information on the iPod® adapter, please see page 19.



iPod

Optional CD-SR100



#### PERFECTION IN FORM AND FUNCTION

The DEH-P77MP's elegant real aluminium front panel is complemented by a bright white dot-matrix display for superb visibility. Its straightforward user interface and minimalist buttons offer superior functionality. The Hard-Wired Remote Input allows the DEH-P77MP to be used with the original remote control of many cars – when connected via an optional interface kit\*.

\* For more information, please see page 33.



Practical dual rotary design: Simply push and turn for access to all functions.



Real aluminium front panel with bright white dot-matrix display

#### PRO-LEVEL 1-BIT BURR-BROWN D/A CONVERTERS

With 24-bit resolution 1-bit Burr-Brown D/A converters built into the DEH-P77MP, you'll be overcome by superbly smooth, high-fidelity sound. Responsible for a very wide dynamic range as well as an excellent signal-to-noise ratio, these components contain sound-enhancing elements that set a quality standard.



For full features, please see page 80.



Download from Www.Somanuals.com. All Manuals Search And Download.



\* White, sky blue, ocean blue, deep blue, pink, red, amber, orange, green, pure green.



The key features are indicated by means of coloured icons. Step-up features versus a lower model are highlighted in red. For an explanation on icons, see pages 85 – 91.

## **GEX-P700DAB**



### **HIDE-AWAY DAB TUNER**

The GEX-P700DAB allows you to take your current headunit down the digital path. This hide-away DAB tuner delivers crystal-clear radio like never before. You will require the optional AN-70/75DAB DAB antenna\* for DAB reception.



**Optional: AN-70DAB** (drill mount) / AN-75DAB\* (surface mount) type antenna

\* AN-75DAB is not available in the UK.

Atmospheric conditions and large physical obstructions can interfere with analogue signal reception. The DAB receiver simply does not recognise interference. Digital transmission is consistenly pure and clean. In short, CD-quality sound



Analogue Signa

#### THE CLEAR PATH TO DIGITAL RADIO

ioneei GEX-P700DAB

The DAB digital radio system uses the latest digital radio techniques, offering excellent reception and superb sound quality. In addition, the digital technology used allows a larger number of stations into the frequency band, creating the potential for many more listening options than on FM. DAB has several advantageous features, among them, improved text features and announcement support for Traffic, News, Weather, Sport and Finance. In the future this list of features may even include data services - allowing for transmission of images, audio services and even web pages.

Pioneer headunits with IP-Bus offer a wide range of impressive connection possibilities. The IP-Bus connection lets you control multiple sources, like a multi-CD changer, DAB tuner or an  $\mathsf{iPod}^{\circledast*},$  from your headunit. Even view basic info on your car's built-in digital display with the sub-display output.\*\* Hook up four speakers for premium audio performance, thanks to the MOSFET 50 W x 4 amplifier, or alternatively use the RCA pre-outs to connect external amplifiers for even more powerful sound.

\* Requires an optional adapter. For more information, please see page 19.

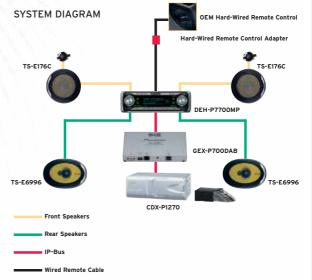
HOOK UP EXACTLY WHAT YOU WANT

\*\* Requires an optional interface. For more information, please see page 33. Not available on all models.

ADAPT TO BUILT-IN CONTROL

With the Hard-Wired Remote input, you can control your headunit by using the car's integrated steering wheel remote control\*.

\* Requires an optional hard-wired remote control adapter (see page 33).



HEADUNITS

> 25

# HIGH POWER CD RDS TUNERS <

# NEW

# DEH-4700MP

## WMA/MP3/WAV/CD RDS TUNER

This savvy, play-it-all CD RDS tuner with a crystal-clear digital D4Q AM/FM tuner lets you lock right into your favourite station. This system comes complete with EEQ, with 5 preset equalisation curves, to adjust the sound to your taste. You'll love the power-rumble of the MOSFET 50 W x 4 amplifier, while BMX technology takes all the digitised flatness out of favourite MP3 and WMA files for a pure and natural listening experience.



DAG



> 26

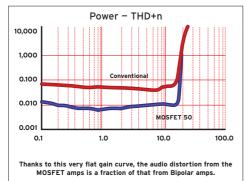
eea

ANO DE

Optional CD-SR100

Optional CD-R300







Also available as DEH-4700MPB

### UNRIVALLED SOUND QUALITY

MOSFET amplifiers are recognised by audiophiles as offering unsurpassed audio quality. MOSFET amplifiers offer extremely high linearity and practically eliminate distortion, resulting in a second-to-none performance. Pioneer's MOSFET 50 offers this unrivalled level of performance, while pumping out an impressive 4 x 50 W of power.

<image>

Download from Www.Somanuals.com. All Manuals Search And Download.

				IEAD
DEH-3700MP	/ DEH-3730MP	🍪 D4Q 🥰	at CO-R BMX 45W	HEADUNITS
WMA/MP3/W	AV/CD RDS TUNER	BTB SL	A Prover a Mole	
MP3, WMA and WAV. Even flat-sounding compressed a	these digital tunes will impr audio files. The 45 W x 4 o	ess your ears thanks to utput power will satisfy	BMX	
-		and the second se	-	
	WMA/MP3/W ng, you'll love the fully-load MP3, WMA and WAV. Even flat-sounding compressed a	MP3, WMA and WAV. Even these digital tunes will impr flat-sounding compressed audio files. The 45 W x 4 o	WMA/MP3/WAV/CD RDS TUNER	WMA/MP3/WAV/CD RDS TUNER

#### WIN-WIN AUDIO WITH WMA (Windows Media™ Audio)

WMA, Microsoft's music compression format, minimises the file size of your original audio track while maintaining great audio quality. WMA allows you to put more files of a certain sound quality on a CD, or to put the same number of files, but of a higher sound quality compared to MP3. Pioneer's WMA products support all standard compression rates (48 Kbps ~ 192 Kbps) as well as the WMA text format\*.

Note: CD-R and CD-RW discs should be finalised before use. \* Pioneer WMA/MP3 players do not support files written in Packet mode (UDF format).

# MORE MUSIC WITH MP3

The highly-compressed MP3 file format makes music portable – without the hassle of many discs. In fact, one disc equals up to 10 music CDs, and you can even organise your favourite songs into subfolders. MP3 plays the tracks in a more logical order, folder-by-folder, and makes it easier to find a specific track.

DEH-3700MP

DEH-3730MP

Note: CD-R and CD-RW discs should be finalised before use.

### SAVE YOUR CAR'S BATTERY POWER

When you turn off your car stereo and even your engine, every headunit still consumes a small amount of power. Now, some of Pioneer's new headunits\* automatically switch into Power Save Mode one minute after turning them off, ensuring that the power consumption in standby mode is lower than 2 mA.

\* DEH-4700MP, DEH-4700MPB, DEH-3700MP, DEH-3730MP, DEH-2700R, DEH-2700RB, DEH-1700R and DEH-1730R.



Modern looks with a technological slant, this CD RDS tuner with D4Q digital AM/FM receives radio signals loud and clear on even the most crowded metropolitan airwaves. The built-in MOSFET 50 W x 4 power amplifier pumps up your sound to solid urban levels while EEQ lets you personalise your sound curves. An added convenience is the Hard-Wired Remote\* so you can control your headunit from your existing steering wheel remote control.

\* Requires an optional adapter. For more information, please see page 33.

### D4Q TUNE INTO CLEAR RECEPTION - D4Q DIGITAL AM/FM TUNER

Enjoy interference-free listening with D4Q. This Pioneer digital processing technique improves audio performance and receiver selectivity. **Highly sensitive**, D4Q widens your reception area making it ideal for driving outside cities. Additionally, D4Q is **resistant to multipath noise**. Its fast operation eliminates the effects of reflected radio signals. D4Q is also great in areas with numerous adjoining stations as its sophisticated digital control system **eliminates interference** from adjacent channels. **Smooth RDS network following** means you'll always be tuned to the best frequency. With D4Q, you can be sure of optimum tuner reception and a high level of audio performance for pure listening pleasure.



#### EEE YOUR SOUND AT THE TOUCH OF A BUTTON

EEQ is handy technology that helps you effortlessly customise your sound like never before. Just select the EQ button for the optimal sound setting in your car. EEQ includes a host of audio features: 5 factory preset equalisation curves, 3-band parametric or programmable equaliser, 3-mode loudness and/or 3-mode front image enhancer.





Download from Www.Somanuals.com. All Manuals Search And Download.



output power translates to strong, accurate audio. You can expand your sound system by connecting an additional amp to the RCA pre-out.



## DOUBLE-DIN CASSETTE/CD RDS TUNER

If you are looking for great sound combined with a perfect double-DIN fit, you will be stunned by the performance of Ready for

Pioneer's FH-P4100R Cassette/CD RDS tuner. This headunit has built-in full audio DSP with a 9-band graphic equaliser for truly optimum sound. The buttons on the unit are illuminated in red to match VW cars with a 2-DIN provision. Added benefit: a detachable front panel for anti-theft security.

Please note that special double-DIN mounting kits are available for several car models: ADT-OP150 for Opel, ADT-MB140 for Mercedes and ADT-VA132 for Volkswagen. For information on the iPod® adapter, please see page 19.





Optional CD-SR100



For full features, please see pages 80 - 81.

iPod

HEADUNITS





guarantees safe and comfortable driving.

Ready for

iPod

For information on the iPod® adapter, please see page 19.

Standard CD-SR100

This cassette tuner sets the trends. Its OEL display informs and entertains with a spectrum analyser and left/right channel level meter. It features EEQ+ and 3 RCA pre-outs so that you can really design your sound your way. Dolby B masks cassette background hiss. The ASL (Automatic Sound Leveliser) adjusts the volume to compensate for exterior noise so you can enjoy your favourite tunes at a constant volume. Its standard steering wheel remote control system

Fall

ARC/5

BAND/ESC

## CASSETTE RDS TUNER

KEH-P7020R

SOURCE

HIGH POWER CASSETTE RDS TUNERS 

The key features are indicated by means of coloured icons. Step-up features versus a lower model are highlighted in red. For an explanation on icons, see pages 85 – 91.









CDX-P1270

### CDX-P670

### 6-DISC MULTI-CD PLAYER

Both the 6-disc and 12-disc multi-CD players incorporate the latest technology – like Skip Play for CD-R/RW discs – to bring you superb performance wherever you drive. On top of that, you will enjoy visual confirmation of CD information on your headunit with the CD Text feature.



CDX-FM657

UNIVERSAL MULTI-CD PLAYER

For drivers who wish to enjoy the clarity of CD sound, adding the CDX-FM657 is an easy and economical way to create an instant 6-disc system in a car already equipped with a high-quality FM stereo tuner (preferably a Pioneer headunit). This multi-CD player is a

high-value, very affordable route to digital sound pleasure.



The key features are indicated by means of coloured icons. Step-up features versus a lower model are highlighted in red. For an explanation on icons, see pages 85 – 91. For full features, please see page 81.

The right accessory can upgrade your in-car entertainment system from 'nice' to 'genius'. Fit your headunit perfectly in your dash, integrate with your car's own display and remote control, or expand playback for your existing system. The wide selection of product and car-specific Pioneer accessories means your entire in-car entertainment will be exactly as you imagined.

#### STEERING WHEEL REMOTE CONTROL ADAPTERS



Your remote control ready Pioneer headunit can work with your car's existing built-in remote control unit, thanks to an adapter kit: infrared in the case of Pioneer's remote control ready headunits, and hard wired in the case of Pioneer headunits with a hardwired remote input (a rear mini-jack input). Several versions of adapters are also available, to suit original remote control units in most cars.\*





> 33

HEADUNITS

Does your car have an installation area larger than the headunit? Ensure a proper fit for a one-DIN radio into a non-DIN location, with a fascia plate or adapter.\*

#### SUB-DISPLAY OUTPUT

#### CD CHANGER INTERFACE



Add a multi-CD changer to your existing system, with an interface that connects it to your original headunit. Now you can search for tracks or select another disc using the headunit's existing buttons, and hear CD sound reproduced via the car's original sound system.\*



Connect your Pioneer CD tuner\*\* to your car's existing digital display, thanks to the sub-display output feature, and get basic tuner information – such as frequency and track numbers – via an optional interface through the IP-Bus connection.\*

\*\* DEH-P9600MP, DEH-P8600MP, DEH-P70BT, DEH-P80MP, DEH-P7700MP, DEH-P6700MP, DEH-P5700MP or DEH-P5730MP.

\* If you would like more information about which accessory fits your car needs, please contact your local dealer or visit the Pioneer website at




Download from Www.Somanuals.com. All Manuals Search And Download.



# Driven to perfection

Does it exist? Most certainly. It's called Pioneer, and in this particular case, the Pioneer Reference Series (PRS). An extraordinary rarity of the purest sound, the new PRS series has been engineered beyond perfection to continue the legacy of its award-winning predecessor. Built to stand the test of time, the PRS series is first choice with professional sound competitors. If you want the best, let it be the choice for you.



Download from Www.Somanuals.com. All Manuals Search And Download.



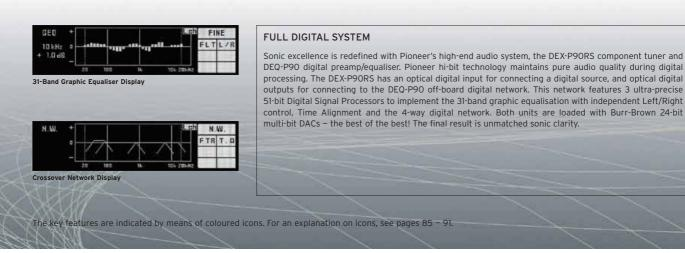
When prestigious design merges with technical élan, the DEX-P9ORS emerges on top – the ultimate in pure, natural sound. The strikingwhite OEL display and aluminium front make a certain style statement on the outside, while on the inside, 16-bit digital CD data is directly transferred by top-of-the-line 24-bit multi-bit D/A converters, with minimum distortion and the natural sound expression intact. Audiophiles will appreciate the high-quality parts, ultra-precise mechanisms and high-performance construction. Pair up optically with the DEQ-P90 for an unrivalled audio system, with DSP and network functions. Three RCA pre-outs allow you to expand your system further. An absolute ideal, this thoroughly engineered component will redefine sound perfection.



## DIGITAL PREAMP/EQUALISER



Designed to enhance the DEX-P9ORS to perfection with every sonic detail, this digital signal processor balances incoming and outgoing signals to match the interior acoustics of your particular automobile. With complete control of the signal processing and networking, you can optimise the parametric equaliser and Sound Field Control to create your own preferred sound field.



Engineered with excellence, PRS amps are designed to deliver the purest, most powerful, distortion-free sound possible. They're loaded with audiophile grade components and high-performance technologies – like separate left and right channels, independent left and right power supplies and gain control. This means that these amps operate with maximum separation and control, and minimum distortion. In short, the highest possible sound quality. These are the ultimate amps to drive a high-end system with utmost intensity and clarity. Choose PRS for an unparalleled listening experience.

NEW	PRS-A700	
4 x 100 W (2 x 300 W) Max.	4-CHANNEL BRIDGEABLE POWER AMPLIFIER	
		- in
	PRS-A500 2-CHANNEL BRIDGEA	N E W   2 x 200 W   (1 x 600 W) Mo
		0 ·· 000 W
	2-CHANNEL BRIDGEA POWER AMPLIFIER	
	2-CHANNEL BRIDGEA POWER AMPLIFIER FRONT 2-W	AY + SUBWOOFER SYSTEM SET-UP eakers eakers DEX-P90RS
	2-CHANNEL BRIDGEA POWER AMPLIFIER FRONT 2-W	AY + SUBWOOFER SYSTEM SET-UP eakers eakers DEX-P90RS
combination with the DEQ-P90 ar	RS, Pioneer strongly recommends using it in d the PRS amps and speakers, to create a	BLE 2 x 200 W (1 x 600 W) Ma AY + SUBWOOFER SYSTEM SET-UP reakers reakers DEX-P90RS DEQ-P90
To get the most from the DEX-P9C combination with the DEQ-P9O ar system set-up that suits your sound the configuration shown, the exte Hi-Volt outputs. These very hig	RS, Pioneer strongly recommends using it in d the PRS amps and speakers, to create a preference and in-car audio characteristics. In "nal amplifiers are driven by the DEC-P90's quality outputs use their own balanced nimise noise and distortion. Now you can truly	BLE 2 x 200 W (1 x 600 W) Ma

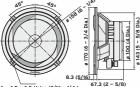
For full features and specifications, please see pages 82 - 83.

12PRS

PRS - SPEAKERS & PASSIVE CROSSOVER NETWORK <

200 W Max.

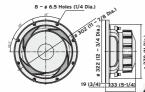
200 W Max.





1200 W Max.

For enclosure use







200 W Max.

1-1/4" (30 mm) FLUSH MOUNT SOFT DOME TWEETER

With an extended low-frequency response, this tweeter improves the overall imaging of your audio system. A large-sized Soft Dome

diaphragm ensures higher sound imaging without harshness and an ultra-strong Neodymium magnet makes transient response faster and more precise. The carefully tuned Sealed Performance Chamber extends the crossover frequency.



6-3/4" (17 cm) MID-BASS DRIVER

**TS-M7PRS** 

TS-W12PRS

0 🗖 🙆

UD-N2PRS

12" (30 cm) DUAL VOICE COIL SUBWOOFER

This Mid-Bass Driver was designed to reproduce real strings and vocals with less distortion. Thanks to the KEVLAR® brand Fibre Composite Cone and the Butyl Rubber Symmetrical Balanced Surround, you can expect smooth, accurate sound from mid-bass to upper midrange

frequencies.

This powerful subwoofer is equipped with a Voice Coil Cooling System (VCCS) and a giant magnetic circuit that keep the subwoofer cool,

so that the sound stays natural. There's also a dual-layer long voice coil (2 x 4 ohm) which, combined with the extremely light KEVLAR® brand Fibre Composite Cone, results in a very strong moving force.

2-WAY PASSIVE CROSSOVER NETWORK

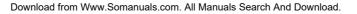
0

Pioneer

Pioneer has designed a 2-way, passive crossover network especially for use with the TS-T3PRS and TS-M7PRS. With its discriminating EMI (Electromagnetic Interference) shielding chassis, this

network provides simple, clear and precise sound solutions.

38



These super high-quality speaker systems contain precision-engineered woofers, tweeters and crossovers, all designed to bring you to new levels of sound perfection. The Soft Dome tweeter reproduces accurate high notes while the Passive Crossover Network guarantees an optimal distribution of low and high frequencies from the amplifier to the woofers and tweeters. A guaranteed unforgettable listening experience! PRS

> 39



160 W Max.







# DuPont<sup>™</sup>

**KEVLAR**<sup>®</sup>

DuPont

### KEVLAR® BRAND FIBRE COMPOSITE CONE

The woofer of the TS-W12PRS, TS-M7PRS, TS-C170OR and TS-C130OR was meticulously designed to reproduce real strings and vocals with less distortion. Thanks to the KEVLAR<sup>®</sup> brand Fibre composite cone, you can expect accurate, smooth sound from mid-bass to upper midrange frequencies.

For full features and specifications, please see pages 82 – 83. See pages 70 – 73 for universal speakers application chart.



Download from Www.Somanuals.com. All Manuals Search And Download.

### TS-C1300R

### 13 CM SEPARATE 2-WAY SPEAKER SYSTEM

- 13 cm Ø KEVLAR<sup>®</sup> brand Fibre composite cone woofer
- with butyl rubber edge
- 25 mm Ø Soft Dome tweeter with neodymium magnet
- VCCS (Voice Coil Cooling System)
- Aluminium die-cast woofer basket
- Gold-plated binding post-screw woofer terminals
- Tweeter fitting kit included: Surface mount slant spacer/Custom
- tweeter bracket for Renault
- $\cdot$  Passive Crossover Network with tweeter level control (O dB, -3 dB)
- Nominal input power: 40 W
- 35 32,000 Hz, 90 dB (1 W/1 m)

Free Manuals Download Website <u>http://myh66.com</u> <u>http://usermanuals.us</u> <u>http://www.somanuals.com</u> <u>http://www.4manuals.cc</u> <u>http://www.4manuals.cc</u> <u>http://www.4manuals.cc</u> <u>http://www.4manuals.com</u> <u>http://www.404manual.com</u> <u>http://www.luxmanual.com</u> <u>http://aubethermostatmanual.com</u> Golf course search by state

http://golfingnear.com Email search by domain

http://emailbydomain.com Auto manuals search

http://auto.somanuals.com TV manuals search

http://tv.somanuals.com