
**OVER 6 months** 06549



# **Crawl 'n Flutter Bee**<sup>™</sup>

# Thank you for choosing this PLAYSKOOL brand toy!

Includes 3 x I.5V "AA"/R6 batteries. Alkaline batteries recommended. Phillips/crosshead screwdriver (not included) required for battery installation.




Download from Www.Somanuals.com. All Manuals Search And Download.

#### To Use

- When baby bats the bee or pulls it forward and lets go, the fun starts! The bee wobbles as it rolls and its wings flutter, activating light-up antennae, silly sounds and happy music!
- Each time baby bats the bee, a different song plays 6 songs in all!


Note: After of brief period of inactivity, the toy will prompt baby to play again before shutting off.



Download from Www.Somanuals.com. All Manuals Search And Download.

#### **To Replace Batteries**

Using Phillips/crosshead screwdriver, loosen screw in battery compartment cover (screw stays attached to cover). Remove cover. Remove and discard old batteries. Replace with 3 fresh "AA"/LR6 (I.5V) alkaline batteries. Replace cover and tighten screw.



## CAUTION: TO AVOID BATTERY LEAKAGE

- 1) Be sure to insert the batteries correctly and always follow the toy and battery manufacturers' instructions;
- 2) Do not mix old and new batteries or alkaline, standard (carbon-zinc) or rechargeable (nickel-cadmium) batteries;
- 3) Always remove weak or dead batteries from the product.

## **IMPORTANT:** BATTERY INFORMATION

Please retain this information for future reference. Batteries should be replaced by an adult.

## ▲ CAUTION:

- 1. Always follow the instructions carefully. Use only batteries specified and be sure to insert item correctly by matching the + and polarity markings.
- 2. Do not mix old batteries and new batteries or standard (carbon-zinc) with alkaline batteries.
- 3. Remove exhausted or dead batteries from the product.
- 4. Remove batteries if product is not to be played with for a long time.
- 5. Do not short circuit the supply terminals.
- 6. Should this product cause, or be affected by, local electrical interference, move it away from other electrical equipment. Reset (switching off and back on again or removing and re-inserting batteries) if necessary.
- 7. RECHARGEABLE BATTERIES: Do not mix these with any other types of battery. Always remove from the product before recharging. Recharge batteries under adult supervision. DO NOT RECHARGE OTHER TYPES OF BATTERIES.

#### FCC STATEMENT

This equipment has been tested and found to comply with the limits for a Class B digital device, pursuant to part 15 of the FCC Rules. These limits are designed to provide reasonable protection against harmful interference in a residential installation. This equipment generates, uses and can radiate radio frequency energy, and, if not installed and used in accordance with the instructions, may cause harmful interference to radio communications. However, there is no guarantee that interference will not occur in a particular installation. If this equipment does cause harmful interference to radio or television reception, which can be determined by turning the equipment off and on, the user is encouraged to try to correct the interference by one or more of the following measures:

- Reorient or relocate the receiving antenna.
- Increase the separation between the equipment and the receiver.
- Consult the dealer or an experienced radio/TV technician for help.

At Playskool, we want to do all we can to help ensure that children thrive developmentally. That's why we have partnered with the National Campaign for Hearing Health to provide you with this Hearing Checklist for babies.

| Your Baby's Hearing Checklist  |    |  |
|--|----|--|
| Provided by<br>National Campaign for Hearing Health<br>1050 17th Street NW, Suite 701<br>Washington, DC 20036  |    |  |
| Talk to your doctor if you answer NO to any of these questions:  |    |  |
| YES  | NO | Birth to 3 Months<br>Reacts to loud sounds<br>Is soothed by your voice<br>Turns head to you when you speak<br>Seems to know your voice and quiets down if crying                               |
| YES  | NO | 3 to 6 Months<br>Looks upward or turns toward a new sound<br>Responds to "no" and changes in tone of voice<br>Enjoys rattles and other toys that make sounds<br>Becomes scared by a loud voice |
| The National Campaign for Hearing Health is sponsored by the Deafness Research<br>Foundation. It is a public outreach, professional education and government relations<br>initiative whose goal is to educate the public about hearing health. |    |  |
| Call the National Campaign for Hearing Health at 1.800.535.3323 or visit www.hearinghealth.net for more information.   |    |  |
| Based on NIDCD/NIH infant hearing checklist.   |    |  |

© 2002 Hasbro. All Rights Reserved. ® denotes Reg. U.S. Pat. & TM Office. 06549 P/N 6233420000





Free Manuals Download Website <u>http://myh66.com</u> <u>http://usermanuals.us</u> <u>http://www.somanuals.com</u> <u>http://www.4manuals.cc</u> <u>http://www.4manuals.cc</u> <u>http://www.4manuals.cc</u> <u>http://www.4manuals.com</u> <u>http://www.404manual.com</u> <u>http://www.luxmanual.com</u> <u>http://aubethermostatmanual.com</u> Golf course search by state

http://golfingnear.com Email search by domain

http://emailbydomain.com Auto manuals search

http://auto.somanuals.com TV manuals search

http://tv.somanuals.com