

Cutsheet for LC265*i*-IP/LC80*i*-IP

World's First Active High Performance IP Addressable Loudspeakers

Polk Audio LCi-IP Ultra High Performance In-Wall/ In-Ceiling Loudspeakers are the world's first active Internet Protocol-ready Loudspeakers. They were created for IP networked systems (such as the ground-breaking NetStreams™ DigiLinx™ system). Integrated digital amplifiers eliminate remote amplifiers connected via hundreds of feet of performance-robbing speaker wires. The built-in Digital Signal Processor (DSP) and supplied Room Correction Software (the Performance Optimization Wizard™) enable every LCi-IP speaker to be optimized for maximum performance in any room. While the LCi-IP Series provides the greatest functionality when used within an IP-based system, these speakers are also compatible with any analog distributed audio system.

LC265*i*-IP Hardware (included)

- One LC265*i*-IP speaker
- Performance Optimization Wizard CD-ROM
- Euro-style (Phoenix) power supply connector
- Mounting template
- Paint mask
- Weather-resistant aluminum grille and stainless steel hardware
- LCi-IP manual
- Laminated configuration setup card
- Registration card

Note: If you are setting up LC*i*-IP speakers to be controlled via an IP-network such as NetStreams[™] Digilinx[™], purchase a network card, which is sold separately, from NewStreams. The network card will control up to one pair of speakers.

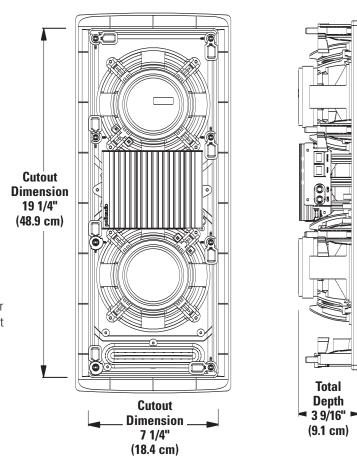
Important Note: If anything is missing or damaged, or if your LC*i*-IP speaker fails to operate, notify Polk Audio Installer Support Services immediately at 800-377-7655. Hours: Mon-Fri, 9am - 5:30pm EST.

Accessories (not included)

- Performance Enclosure for exact volume enclosure performance in pre-build installations. Improves bass performance and sound isolation. Model number: ENCL265.
- Speaker-level-to-line-level transformer, such as the PAC SNI-35. (For analog installations only. Powers up to 2 each LC265*i*-IP speakers.)
- SPS-1 Power Supply (a power supply is required).

LC265*i*-IP Performance Enclosure Dimensions

55 5/8" H x 14" W x 3 3/8" D (141.3cm x 35.6cm x 8.6cm)



LC265i-IP Dimensions

20 7/8" (55.5cm) Overall Height Overall Width 8 1/2" (30.4cm)

Available Finish: Paintable White

Total

Depth



LC80i-IP Hardware

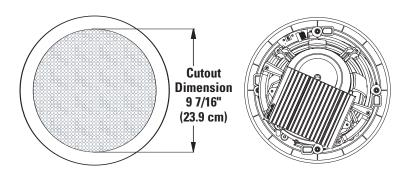
- One LC80i-IP speaker
- Performance Optimization Wizard CD-ROM
- Euro-style (Phoenix) power supply connector
- Mounting template
- Paint mask
- Weather-resistant aluminum grille and stainless steel hardware
- LCi-IP manual
- Laminated configuration setup card
- Registration card

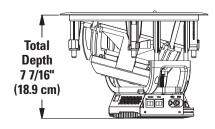
Note: If you are setting up LC*i*-IP speakers to be controlled via an IP-network such as NetStreams™ Digilinx™, purchase a network card, which is sold separately, from NewStreams. The network card will control up to one pair of speakers.

Important Note: If anything is missing or damaged, or if your LC*i*-IP speaker fails to operate, notify Polk Audio Installer Support Services immediately at 800-377-7655.

Accessories (not included)

- Performance Enclosure for exact volume enclosure performance in pre-build installations. Improves bass performance and sound isolation. Model number: ENCL 80IP.
- Speaker-level-to-line-level transformer, such as the PAC SNI-35. (For analog installations only. Powers up to 4 each LC80i-IP speakers.)
- SPS-1 Power Supply (a power supply is required).





LC80i-IP Dimension

Outer Diameter 10 3/4" (27.3cm)

Available Finish: Paintable White

LC80*i*-IP Performance Enclosure Dimensions

20 5/8" H x 13" W x 9" D (51.8cm x 33.0cm x 22.9cm)

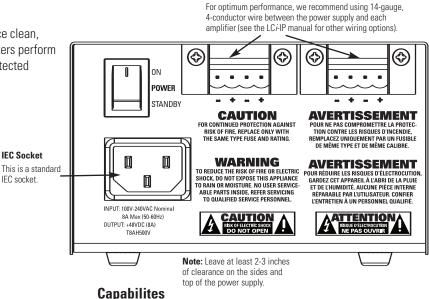
Power Connectors

Power Supply

The SPS-1 power supply was specifically designed to produce clean, reliable power to ensure that all Polk Audio LCi-IP loudspeakers perform to their maximum capabilities. All output connectors are protected against short circuit and over current.

Specifications

Output	
Voltage	48VDC
Current	8A (Max continuous)
Input	
Voltage Range	100-240 VAC Nominal Auto Switching
Frequency	50-60Hz
Current Draw	8A (120V)
	3.5A (240V)
Dimensions	
Width	4.9" (125mm)
Height	3.1" (79mm), 3 11/16"(93.6mm) with feet
Length	14" (358mm)
Shipping Weight	8.4lbs (4kgs)
Protection	Thermal, short circuit,current/power overdraw
Fuse Replacement	T8AH500V



SPS-1 will power 2 LC265*i*-IP speakers or 4 LC80*i*-IP speakers.

IEC Socket

IFC socket.



LC265i-IP Specifications

PERFORMANCE

OVERALL FREQ. RESPONSE	20Hz-27kHz
FREQ. RESPONSE -3DB LIMIT	35Hz-27kHz
ANALOG AUDIO SIGNAL	
VOLTAGE INPUT (LINE-LEVEL) FULL OUTPU	T 2V RMS
AMPLIFIER SNR	> 90DB
FIRMWARE UPGRADABLE	YES
MID-BASS DRIVER	1–6.5"(16.5CM) MINERAL POLYPROPYLENE
	CONE, RUBBER SURROUND;
WOOFER	1-6.5"(16.5CM) AERATED POLY-
	PROPYLENE CONE WITH 1.5" VOICE COIL
TWEETER	1" (2.5CM) RING RADIATOR IN SWIVEL MOUNT
OUTSIDE DIMENSIONS	8 1/2" X 20 7/8" (21.59CM X 53.04CM)
CUTOUT DIMENSIONS	7 1/4" X 19 1/4" (18.42CM X 48.90CM)
MOUNTING DEPTH (WITH 1/2" DRYWALL)	3 1/16" (7.78CM)
INSTALLED WEIGHT	8.7 LBS (3.9kg)
SHIPPING WEIGHT	11.6 LBS (5.3kg)

POWER CONTINUOUS RATINGS

200W speaker with < 0.5% THD+N (25W tweeter 4 0hms, 75W mid 8 0hms, 100W woofer 8 0hms)

POWER REQUIREMENTS PER SPEAKER

VOLTAGE INPUT	48VDC
CURRENT DRAW	4.5A MAXIMUM

LC80i-IP Specifications

PERFORMANCE

OVERALL FREQ. RESPONSE	25Hz-27kHz
FREQ. RESPONSE -3DB LIMIT	40Hz-27kHz
ANALOG AUDIO SIGNAL	
VOLTAGE INPUT (LINE-LEVEL) FULL OUTPU	JT 2V RMS
AMPLIFIER SNR	> 90DB
FIRMWARE UPGRADABLE	YES
MID-BASS DRIVER	1-8"(20.3CM) COMPOSITE POLYPROPYLENE
	CONE, RUBBER SURROUND
TWEETER	1"(2.5CM) RING RADIATOR IN SWIVEL MOUNT
OUTSIDE DIMENSIONS	10 3/4" DIA (27.3CM)
CUTOUT DIMENSIONS	7 3/8" DIA (18.7CM)
MOUNTING DEPTH (WITH 1/2" DRYWALL)	6 15/16" (17.6CM)
INSTALLED WEIGHT	4.8 LBS (2.2kg)
SHIPPING WEIGHT	6.8 LBS (3.1kg)

POWER CONTINUOUS RATINGS

100W speaker with < 0.5% THD+N (25W tweeter 4 0hms, 75W mid 4 0hms)

POWER REQUIREMENTS PER SPEAKER

VOLTAGE INPUT	48V OR 28VDC
CURRENT DRAW	2.3A @ 48V, OR
	3.8A @ 28V MAXIMUM

LC265i-IP and LC80i-IP Specifications

INHERENT DELAY

INHERENT DELAY FOR EACH SPEAKER IS:

A B

-2.5 MILLISECONDS



-4.4 MILLISECONDS

ANY OTHER DELAY IS FROM THE MULTI-ROOM AUDIO VISUAL (MRAV).

PROTECTION CIRCUITRY

Thermal, short-circuit, current overdraw, clipping compresser/limiter, reverse polarity

CONTROLS AND ADJUSTMENTS (Performance Optimization Wizard Program)

COMPUTER REQUIREMENTS

REQUIRED SPEAKER CONNECTIONS

OPERATING SYSTEM
USB PORT

WINDOWS XP 5-WIRE USB 1.1 CONNECTOR

5 MEGABYTES

HARD DRIVE

TO CONNECT YOUR COMPUTER TO THE SPEAKER, YOU HAVE TWO OPTIONS:

- 1. USB PORT (ANALOG USE ONLY)
- 2. ETHERNET JACK WITH NETWORK DECODER CARD (SOLD SEPARATELY).



LC265*i*-IP/LC80*i*-IP Specifications (continued)

Connections

Wire Recommendations

Network Line

Shielded Cat5e or Cat6 cable with RJ-45 connectors. Wiring termination convention should be the same at both ends of the cable.

COMM Line

Shielded Cat5e or Cat6 cable with RJ-45 connectors. Wiring termination convention should be the same at both ends of the cable.

Analog Line

Low capacitance multi-stranded RCA shielded cable, or speaker wire with speaker-level-to-line-level transformer (such as the PAC *SNI-35*).

USB Connection

USB 1.1, 5-wire, USB to mini-USB cable.

Power Lines

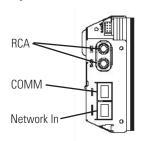
These recommendations are for all connections from the power supply to each speaker. 14/4 is recommended for all applications. If this is not possible, refer to this chart:

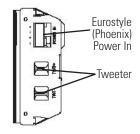
Wire length	Wire gauge/ # of Conductors	
<50'	16/2	
50-100'	16/4	
>100'	14/4	

Network Decoder Card

See Owner's Manual for installation instructions

Amplifier Connections





LCi-IP speakers are designed for use with analog and digital systems. The speakers perform equally well in either mode, though the digital mode offers greater control functionality. Speaker-level-to-line-level adapters are available for legacy analog systems where speaker wire is already run, allowing connection to RCA input of the speaker.

Recommended Configuration

LCi-IP Performance Optimization Wizard™ Program

Polk Audio provides the Performance Optimization WizardSM on CD-ROM. This program enables you to optimize the performance characteristics of Polk Audio LC*i*-IP speakers specifically to their location in a given room and to the physical characteristics of that room. You can also download the Performance Optimization Wizard from our website

(www.polkaudio.com/downloads/po-wizard.exe).

Walking Through the Room Optimization Choices

• This program can be used for installing and setting up in-wall or in-ceiling LC*i*-IP speakers and asks basic configuration and room environment questions (figure1).



Figure 1

Depending on the speaker you're installing, its location and the room, you may be asked for a series of measurements, including the height of the listening room's ceiling, distances from walls, ceiling and floor to the speaker(s), as well as vertical and horizontal angles of speakers relative to the listening area. You may also be asked to provide measurements for the height, width, depth and center of the listening area (see the LC*i*-IP Owner's Manual for more).

Factory Support

For product support visit our website at www.polkaudio.com or Polk Audio Customer Service: 1-800-377-7655 (Outside US & Canada: 410-358-3600) Monday-Friday, 9:00 AM-6:00 PM EST, polkcs@polkaudio.com

For more information on the LC*i*-265IP and LC*i*-80IP log onto http://www.polkaudio.com/downloads/manuals/home/LCi-265IP LCi-80IP Manual.pdf.

Free Manuals Download Website

http://myh66.com

http://usermanuals.us

http://www.somanuals.com

http://www.4manuals.cc

http://www.manual-lib.com

http://www.404manual.com

http://www.luxmanual.com

http://aubethermostatmanual.com

Golf course search by state

http://golfingnear.com

Email search by domain

http://emailbydomain.com

Auto manuals search

http://auto.somanuals.com

TV manuals search

http://tv.somanuals.com