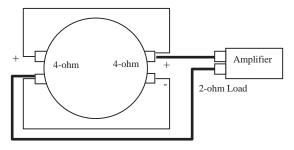
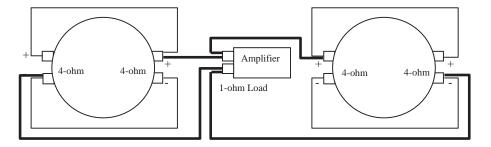
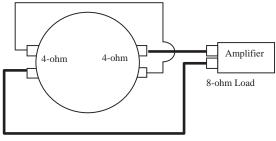
Parallel voice coil configuration

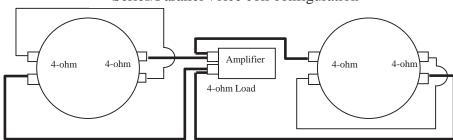




Series voice coil configuration



Series/Parallel voice coil configuration





STW-10 STW-12

Owner's manual

Power Acoustik STW Series Woofers

Congratulations on your purchase of one of the finest woofers available for your vehicle today.

If you are an enthusiast that plays your system loud and hard, the STW woofers will take you to the limit. Our small sealed enclosure, high excursion design will move enough air to part your hair. Let your woofers do all the talking to let everyone know you are "Serious about your sound".

Please take a few monents to fill out the warranty card and review this manual before installing this woofer for proper connections and box sizes.

Common Features:

Wide Foam Surround

One Piece Cone/Dust Cap Assembly

Large Diameter Poly-Cotton Spider

Integrated Tinsel Leads

Dual 4 ohm BASV Voice Coils

Reinforced Aluminum Voice Coil Former

Die Cast Aluminum Basket

1-Piece Rubber Gasket

Black Chrome Finish

Chrome Push Terminals

Vented Pole Piece

Specifications:

STW-10 STW-12

800 watts power handling 1000 watts power handling

400 watts RMS 500 watts RMS 100 oz. magnet 120 oz. magnet

2" BASV voice coil 2.5" BASV voice coil

 SPL 88 dB
 SPL 89 dB

 Fs:35 Hz
 Fs:32.8 Hz

 Vas:.8 cu.ft.
 Vas:1.7 cu.ft.

Qms: 8.133 Qes: .4778 Qts:.4513 Qms: 4.49 Qes: .737 Qts:.683

Xmax:.3" Xmax:.3"

Recommended box sizes

Model	Sealed Box Size	Ported Box Size	Tune Freq.	#of Ports	Port (dia x length)
STW-10	.7 cu. ft.	1 cu. ft.	38 Hz	1	3" x 10"
STW-12	1 cu. ft.	1.5 cu. ft.	35 Hz	1	3" x 7.75"

Building the Enclosure

Determine the dimensions of your enclosure.

Be certain the box dimensions that you have designed will fit in the location you have chosen in your vehicle. Sometimes making a cardboard box with the same outside dimensions is helpful.

It is recommended to use .75* inch thick MDF (medium density fiberboard) to build you speaker box.

Use a "T" square to verify precise right angle cuts before you assemble the box. Use high quality wood glue and screws to assemble the box to guarantee an airtight box that will not come apart due to excess vibrati on and pressure. It is recommended for sealed enclosures to stuff the interior of the box with approximately 50% Dacron or Polyester fiberfill for increased sound damping and woofer performance.

For ported enclosures, it is recommended to staple 1" thick Dacron or Polyestrer insulation to the interior walls of your box.

Use slide on connectors for spade style connectors or bare wire for push and screw terminals. Do not solder the wires to the factory connectors as this may cause damage to the voice coil or tinsel lead and may void your warranty.

Recommended wiring

The following page will give you a few different options to match the impedance of the woofers to the impedance capability of the amplifier. Please read and follow the diagrams closely to insure maximum woofer performance.

Free Manuals Download Website

http://myh66.com

http://usermanuals.us

http://www.somanuals.com

http://www.4manuals.cc

http://www.manual-lib.com

http://www.404manual.com

http://www.luxmanual.com

http://aubethermostatmanual.com

Golf course search by state

http://golfingnear.com

Email search by domain

http://emailbydomain.com

Auto manuals search

http://auto.somanuals.com

TV manuals search

http://tv.somanuals.com