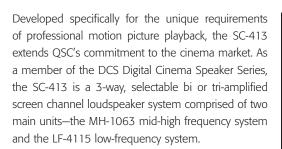


## Cinema Loudspeaker System



## **Features**

- · 3-way selectable, bi or tri-amplified screen channel system
- MH-1063 provides 90° horizontal by +20° to -30° vertical coverage
- · LF-4115 is constructed of MDF and is heavily braced
- · Low-distortion waveguides provide highly articulate dialogue
- · Shallow depth (20") facilitates installation
- THX™ approved for professional cinema applications



The MH-1063 mid-high system features a high output, horn loaded 10" midrange cone driver and a 2.5" (63mm) titanium diaphragm compression driver mounted to an adjustable pan and tilt bracket. The MH-1063 includes a driver protection network and a passive crossover for bi-amp operation. Power limiter circuitry protects the high-frequency driver from overpowering. The MH-1063 provides extended frequency coverage for the critical midrange band. A high power 10" cone driver allows operation as low as 250 Hz and the advanced phase plug coupling permits a crossover point of up to 1800 Hz to the high-frequency horn. This ensures that most of the dialog range is reproduced by a single element for unmatched intelligibility.

The LF-4115 single 15" (381 mm) low-frequency enclosure is designed specifically to address the extended low-frequency response required for cinema applications. The LF-4115 covers the frequency range from 35 Hz to 250 Hz.

The SC-413 is designed for ease of installation. The MH-1063 components come pre-assembled to reduce field assembly time. Three bolts are all that are required to secure the MH-1063 to the top of the LF-4115 enclosure.



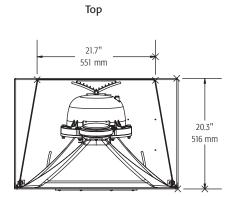
c	ecit	::	4:-	-
3H	ecn	III Ca	шо	1115

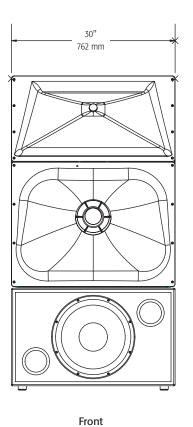
_	C 41	
- 3	C-41	

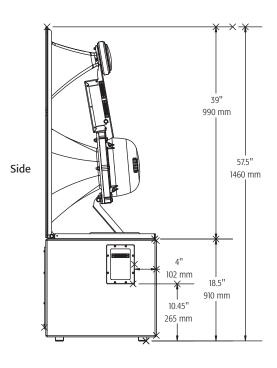
specifications	SC-413			
Nominal Coverage	90° horizontal x +20 to -30° vertica	ıl		
Frequency Range	33 – 16 kHz (-6 dB)			
Crossover Frequency	250 and 1700 Hz, 24 dB per octave			
	LF-4115	MH-1063		
Impedance	4Ω	8Ω		
Sensitivity 1 watt/1 meter, half space	93.5 dB	Bi-amp 105 dB	Tri-amp MF 105 dB HF 107.5 dB	
Maximum Input Power <sup>1</sup>				
8 hours of 6 db crest factor IEC 268 noise spectrum	400 W RMS	250 W RMS <sup>2</sup> passive mid-high	275 W RMS 60 W RMS	
2 hours of 6 db crest factor pink noise, 50 Hz – 20 kHz, AES method	500 W RMS	350 W RMS		
Recommended Amplifier Power	800 W RMS maximum	800 W RMS maximum		
Recommended Processing	Subsonic filter below 30 Hz, > 18 dB per octave	4th order LR crossover at 200 and 1700 Hz via QSC DCM or QSControl.net™		
Connectors	Barrier strip screw terminals accept up to #10 AWG stranded wire	Barrier strip screw terminals accept up to #10 AWG stranded wire		
Transducers	One 15" (381mm) high efficiency, extended bass woofer featuring a 4" copper voice coil	10" high efficiency mid range, 1.5" (38mm) exit, 2.5" titanium diaphragm compression driver		
Enclosure	Quasi B4 alignment, ported enclosure with fully flared ports, symmetrical port design, tuned to 36 Hz, constructed of MDF and heavily braced. Features vandal resistant woofer mounting bolts	Tilt/Pan Bracket ±10° vertical tilt ±10° horizontal pan		
Dimensions (HWD)	18.5" x 30" x 20.3" (470 mm x 762 mm x 516 mm)	39" x 30" x 20" (990 mm x 762 mm x 508 mm)		
Weight – Net	83 lb (38 kg)	85 lb (39 kg)		
System Weight	168 lb (77 kg)			
Baffle Cut-Out	58.75" x 32"			

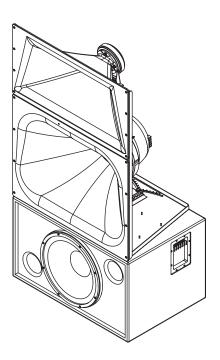
Maximum input power tested in accordance with IEC 268-5 recommendations, 50 Hz – 20 kHz band limiting, 6 dB signal crest factor.
Maximum input power tested in accordance with IEC 268-5 recommendations, 200 Hz – 2 kHz band limiting, 6 dB signal crest factor.

SC-413 Dimensions









Specifications subject to change without notice.



Free Manuals Download Website

http://myh66.com

http://usermanuals.us

http://www.somanuals.com

http://www.4manuals.cc

http://www.manual-lib.com

http://www.404manual.com

http://www.luxmanual.com

http://aubethermostatmanual.com

Golf course search by state

http://golfingnear.com

Email search by domain

http://emailbydomain.com

Auto manuals search

http://auto.somanuals.com

TV manuals search

http://tv.somanuals.com