# R RadioShack

# **Uni-Directional Dynamic Microphone**

33-3001 A

### Step One

#### Operation

- 1. Plug your microphone's 3-pin (XLR) plug into the corresponding end of the supplied cord. To prevent feedback, be sure the microphone is turned off before connecting it to a PA or recording system.
- 2. Plug the cord's other end (1/4-inch plug) into the microphone jack of your PA or recording system.
- 3. Turn on your PA or recording system.
- Set the microphone's ON/OFF switch to ON. When you finish using the microphone, set ON/OFF to OFF.

#### **Step Two**

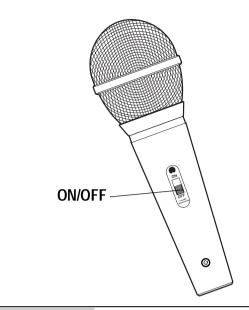
#### **Using the Microphone Holder**

To use the supplied microphone holder with your microphone, screw the holder down onto the top of a microphone stand. Then slide the microphone into the larger end of the holder until it is secure.

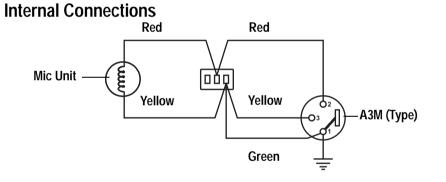
#### What's Included

Microphone

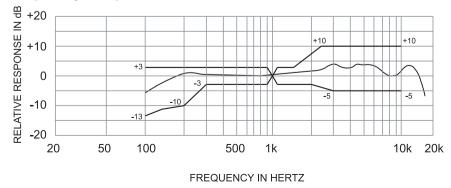
Microphone Holder



## **Step Three**



#### **Frequency Response Curve**



#### **Specifications**

| <i>Type</i>             | Dynamic  |
|-------------------------|--|
| Directivity             |  |
| Impedance               | 500 Ohms ± 30%                                 |
| Sensitivity (at 1 kHz)  | –72dB ± 3dB                                    |
| Frequency Response      | 50–16,000 Hz                                   |
| Cable (Length × Diame   | ter) 16 ft × 1/4 in                            |
|                         | $(4.87 \text{ m} \times 6.35 \text{ mm})$      |
| Plug                    | <sup>1</sup> / <sub>4</sub> -in (6.35mm) Phono |
| XLR Connec              | ctor (Cable Connection)                        |
| Included Accessory      | Microphone Holder                              |
| Weight (excluding cable | ) 9.8 oz                                       |
|                         | (280g)   |
|                         |  |

Specifications are typical; individual units might vary. Specifications are subject to change and improvement without notice.

#### **Limited 90-Day Warranty**

This product is warranted by RadioShack against manufacturing defects in material and workmanship under normal use for 90 days from the date of purchase from RadioShack company-owned stores and authorized RadioShack franchisees and dealers. EXCEPT AS PROVIDED HEREIN, RadioShack MAKES NO EXPRESS WARRANTIES AND ANY IMPLIED WARRANTIES, INCLUDING THOSE OF MERCHANTABILITY AND FITNESS FOR A PARTICULAR PURPOSE, ARE LIMITED IN DURATION TO THE DURATION OF THE WRITTEN LIMITED WARRANTIES CONTAINED HEREIN. EXCEPT AS PROVIDED HEREIN, RadioShack SHALL HAVE NO LUABILITY OR RESPONSIBILITY TO LUSTOMER OR ANY OTHER PERSON OR ENTITY WITH RESPECT TO ANY LIABILITY, LOSS OR DAMAGE CAUSED DIRECTLY OR INDIRECTLY BY USE OR PERFORMANCE OF THE PRODUCT OR ARISING OUT OF ANY BREACH OF THIS WARRANTY, INCLUDING, BUT NOT LIMITED TO, ANY DAMAGES RESULTING FROM INCONVENIENCE, LOSS OF TIME, DATA, PROPERTY, REVENUE, OR PROFIT OR ANY INDIRECT, SPECIAL, INCIDENTAL, OR CONSEQUENTIAL DAMAGES, EVEN IF RADIOSHACK

Some states do not allow limitations on how long an implied warranty lasts or the exclusion or limitation of inciden tall or consequential damages, so the above limitations or exclusions may not apply to you.

In the event of a product defect during the warranty period, take the product and the RadioShack sales receipt as proof of purchase date to any RadioShack store. RadioShack will, at its option, unless otherwise provided by Jaw. (a) correct the defect by product repair without charge for parts and labor; (b) replace the product with one of the same or similar design: or (c) refund the purchase price. All replaced parts and products, and products on which a refund is made, become the property of RadioShack. New or reconditioned parts and products may be used in the performance of warranty service. Repaired or replaced parts and products are warranted for the remainder of the original warranty period. You will be charged for repair or replacement of the product made after the expiration of the warranty period.

This warranty does not cover: (a) damage or failure caused by or attributable to acts of God, abuse, accident, misuse, improper or abnormal usage, failure to follow instructions, improper installation or maintenance, alteration, lighthing or other incidence of excess vollage or current; (b) any repairs other than those provided by a RadioShack Authorized Service Facility; (c) consumables such as fuses or batteries; (d) cosmetic damage; (e) transportation, shipping or insurance costs; or (f) costs of product removal, installation, set-up service adjustment or prinstallation.

This warranty gives you specific legal rights, and you may also have other rights which vary from state to state

RadioShack Customer Relations, 200 Taylor Street, 6th Floor, Fort Worth, TX 76102

12/

©2003. RadioShack Corporation.
All Rights Reserved.
RadioShack and RadioShack.com are trademarks used by RadioShack Corporation.

33-3001 Printed in Taiwan 06A03 Free Manuals Download Website

http://myh66.com

http://usermanuals.us

http://www.somanuals.com

http://www.4manuals.cc

http://www.manual-lib.com

http://www.404manual.com

http://www.luxmanual.com

http://aubethermostatmanual.com

Golf course search by state

http://golfingnear.com

Email search by domain

http://emailbydomain.com

Auto manuals search

http://auto.somanuals.com

TV manuals search

http://tv.somanuals.com