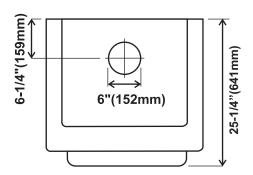
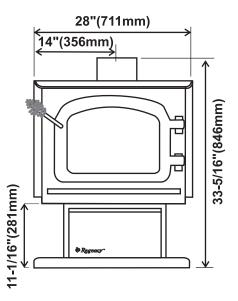
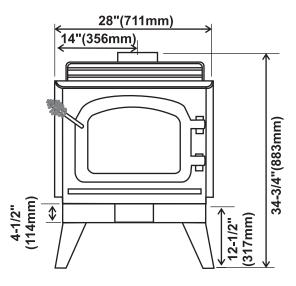


F3100 Large Stove





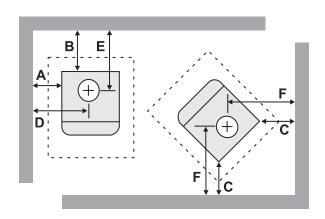




Minimum Clearance To Combustible Materials

Please read the section below carefully as clearances depend on whether the airmate or the rear heat deflector is installed on the stove.

Measurements "From Unit" are from the top plate of the stove to a side wall or to a corner, and from the rear heat shield to a back wall.



Residential Installation "C" Vent (Single Wall)								
Unit	From Unit		From Corner		From Vent centerline			
F3100	Α	В	С	D	E	F		
with Airmate	18"	12"	8.5"	32"	18.5"	22"		
with Rear Deflector	20"	14"	10.5"	34"	20.5"	24"		

F3100 Wood Stove

Wood Stoves

Residential Close Clearance (To be installed with required pipe components)
When the stove is installed as a close clearance residential unit, a listed double wall connector is required from the stove collar to the ceiling level.

Unit	From Unit		From C	orner	From Vent centerline		
F3100	Α	В	С	D	E	F	
with Airmate	16"	9.5"	8.5"	30"	16"	22"	
with Rear Deflector	20"	12"	8.5"	34"	18.5"	22"	

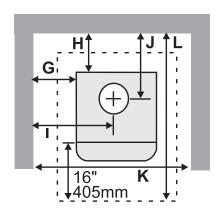
Mobile Home Close Clearance (To be installed with required pipe components)
"C" Vent single wall pipe is not approved for Mobile Home installations. (Refer to mobile home instructions.)

"C" Vent single wall pipe is not approved for Mobile Home Installations. (Refer to mobile nome Instructions.)								
Unit	From Unit		From Corner		From Vent centerline			
F3100	Α	В	С	D	E	F		
with Airmate	18"	9.5"	10"	32"	16"	23.5"		
with Rear Deflector	20"	12"	10"	34"	18.5"	23.5"		

Minimum Alcove Clearance To Combustible Materials

Regency Freestanding models have been alcove approved and must be installed with a listed double wall connector to the ceiling level.

Note: Minimum alcove ceiling height - 84" Maximum depth of alcove - 36"



Unit	From Unit		From cente		Min. Width	Min. Hearth to Rear Wall	
F3100	G	Н	- 1	J	K	L	
with Airmate	16"	9.5"	30"	16"	60"	46.5"	
with Rear Deflector	*	*	*	*	*	*	

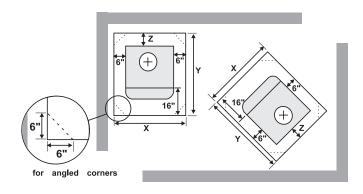
^{*} not approved for Alcove.

Floor Protection

A combustible floor must be protected by a non-combustible material (like tile, concrete board, or certified to UL-1618 or as defined by local codes) extending beneath the heater and a minimum of 6" from each side and minimum 16" from the front face of the stove and minimum 6" (or the rear clearance to combustibles whichever is smaller) from the rear of the stove.

Minimum Overall Width (X) of Floor Protector for all installations:

Large Stove F3100 40"



NOTE: In Canada, floor protection must extend 18" to the front and 8" to each side of the stove.

Minimum Overall Depth (Y) of Floor Protector									
Unit	Residential "C" Vent		Residential Close Clearance		Mobile Home Close Clearance		Alcove		
F3100	Y	Z	Υ	Z	Υ	Z	Υ	Z	
with Airmate	43"	6"	43"	6"	43"	6"	43"	6"	
with Rear Deflector	43"	6"	43"	6"	43"	6"	N/A	N/A	

Free Manuals Download Website

http://myh66.com

http://usermanuals.us

http://www.somanuals.com

http://www.4manuals.cc

http://www.manual-lib.com

http://www.404manual.com

http://www.luxmanual.com

http://aubethermostatmanual.com

Golf course search by state

http://golfingnear.com

Email search by domain

http://emailbydomain.com

Auto manuals search

http://auto.somanuals.com

TV manuals search

http://tv.somanuals.com