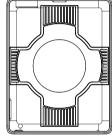
# **RF-CARMNT2** | iPad 2 Car Mount **Quick Setup Guide**



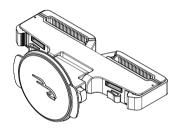
## **General description**

Congratulations on your purchase of the iPad 2 car mount. The iPad car mount securely holds your iPad 2 for use or display.

## **Package contents**



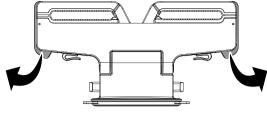




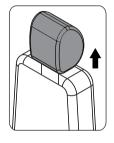
Stand with base pre-installed

## Setting up the car mount

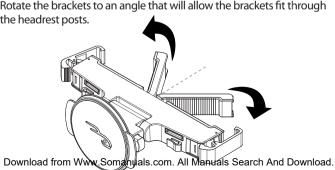
1 Open the stand locks.



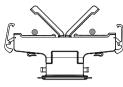
2 Lift the headrest on the front seat.

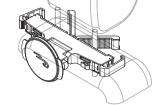


3 Rotate the brackets to an angle that will allow the brackets fit through the headrest posts.

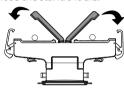


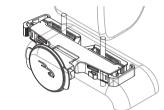
4 Slide the brackets through the headrest posts.



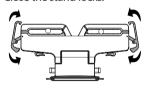


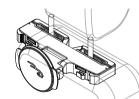
5 Close the stand's locks.



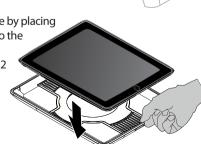


6 Close the stand locks.

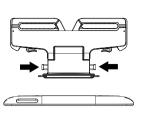


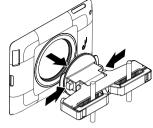


7 Put your iPad 2 into the sleeve by placing the bottom of your iPad 2 into the bottom of the sleeve, then pressing the top of your iPad 2 into the sleeve.



**8** While pressing the latches on the stand, slide the sleeve into the stand.



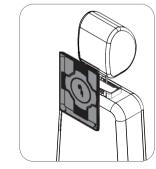


9 The stand rotates for 90° viewing your iPad 2 vertically or horizontally.
Caution: Be very careful and make sure the sleeve is securely mounted to the stand before releasing it.





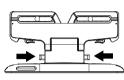


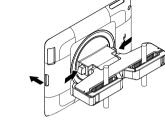


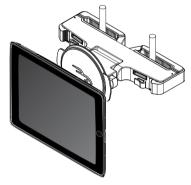
#### To release the sleeve:

 While pressing the latches on the stand, pull the sleeve away from the stand.

**Caution**: Be very careful and make sure the sleeve is securely mounted to the stand before releasing it.



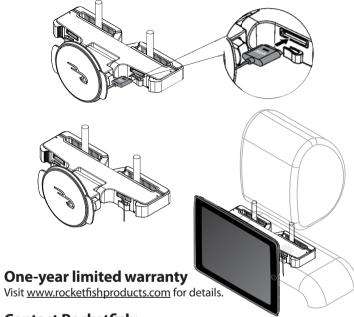




Download from Www.Somanuals.com. All Manuals Search And Download.

#### **Cable management:**

• Plug the charging cable into the 30-pin slot. Clips also help to hold charging cable and headphone cables in place while on the move.



### **Contact Rocketfish:**

For customer service please call 1-800-620-2790 www.rocketfishproducts.com

Distributed by Best Buy Purchasing, LLC 7601 Penn Avenue South, Richfield, Minnesota, 55423-3645 USA © 2011 BBY Solutions, Inc. All rights reserved. ROCKETFISH is a trademark of BBY Solutions, Inc. All other products and brand names are trademarks of their respective owners.

ENGLISH 11-0499

Free Manuals Download Website

http://myh66.com

http://usermanuals.us

http://www.somanuals.com

http://www.4manuals.cc

http://www.manual-lib.com

http://www.404manual.com

http://www.luxmanual.com

http://aubethermostatmanual.com

Golf course search by state

http://golfingnear.com

Email search by domain

http://emailbydomain.com

Auto manuals search

http://auto.somanuals.com

TV manuals search

http://tv.somanuals.com