

XM 610

SERIES

XM



6 CHANNEL 600W POWERED MIXER

CATEGORY POWERED MIXERS



The XM610 is a six channel, 600 Watt powered mixer with built-in 24 BIT DSP (Digital Signal Processor) effects. The XM610 will give you clean, clear sound reproduction thanks to the high quality, low noise microphone preamps, super clean mix bus, two on-board 7-band graphic equalizers and the high output/low distortion power amplifier. For studio quality processing, you can add one of the 100 dazzling digital effects including Delays, Chorus and lush Reverbs to your voice or instruments. The XM610's ingenius Kickback enclosure allows you to tilt the unit back to see and operate the controls with ease. The unit is easy to transport with its compact size and oversized, sure-grip handle. The super-tough ABS construction ensures reliable, high quality sound from venue-to-venue and performance-to-performance day in and night out. Optimized for live sound reinforcement and commercial installations, the XM610 is an ideal mixer and power amp solution offering big sound in a compact package.


FEATURES

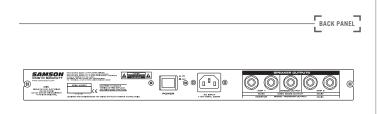
FRONT PANEL

- > Six channel powered mixer in ergonomically correct kickback enclosure allowing you to easily see and operate the front panel functions.
- > Six Mic / Line inputs with 1/4" phone and XLR connectors.
- > 2 x 300 Watts, or 300 Watt Main / 300 Watt Monitor, or 600 Watts Bridged power operating modes.
- > A built-in, 24-bit DSP (Digital Signal Processor) with 100 selectable presets including Reverb, Delay and Chorus, offers dazzling studio quality effects.
- > Dynamic or condenser microphones connect easily to the low noise mic pre-amps with available 48 Volt Phantom Power.
- > The 3-Band EQ on each channel enables you to tailor the tonal response for each input.
- > Two Auxiliary sends on each channel for building an independent mix to send to the DSP effects and monitors.
- > Dual 7-band Graphic Equalizer for operating in either Stereo, or Main / Monitor, allowing the system to be set-up for maximum gain before feedback.
- > A convenient Tape / CD Input is provided so you can connect a stereo device for accompaniment or background music.

continues»







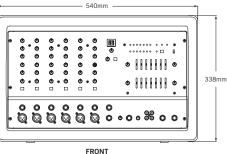
PRODUCT SPECIFICATION SHEET

SERIES XM

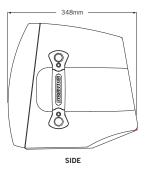
DESCRIPTIO **6 CHANNEL 600W POWERED MIXER**

FEATURES (continued)

- > Brilliant sound quality from the advanced circuit design, utilizing low noise operational amplifiers.
- > Durable ABS plastic enclosure is road tough insuring reliable performance from night to night and venue to venue.
- > Convenient oversize, sure grip handle make the unit easy to carry.
- > Three-year extended warranty.







ARCHITECT'S & ENGINEER'S SPECIFICATIONS

The Samson XM610 shall be a 6 channel powered mixer. There shall be 6 mic/line channels with 3 band EQ. Each channel shall have a 20dB pad. Each channel shall have 2 aux sends, 1 to the monitor output and 1 to the DSP. The DSP shall have 100 programs of digital effects with a level control to send the DSP signal to the main bus. In the Main section, there shall be an Aux input with volume control going directly to the main amplifier section. There shall be a tape in and a tape out with level control. There shall be an Aux 2 send that bypasses the DSP. There shall be a footswitch jack provided for muting the DSP. There shall be a main mixer output before the amplifier section. The unit shall supply phantom power to the mic inputs. There shall be a monitor output getting its signal from the aux 1 send. There shall be a 7 band EQ for the monitor output. There shall be a 7 band EQ deriving its signal from the main bus. There shall be a 3 position switch to feed the main and monitor bus to the 2 amplifiers as Main / Main in amp 1 and 2, Main / Monitor in amp 1 and 2, and Main signal / bridged to amp 1 and 2. There shall be output metering on LED's with clip indicators.

XM 610 SPECIFICATIONS

POWERED MIXERS

CATEGORY

Rated Output power	
	1KHz per amplifier
Frequency response	20Hz~20KHz+/-0.5dB@1W Output into 8Ω (AMP OUT); 20 Hz~20KHz+/- 0.4dB@+4dB Output into 10kΩ (MAIN OUT, MONITOR OUT, AUX 2 SEND)
Total Harmonic Distortion	Less than 0.06% @ 20Hz~ 20KHz, 75W output into 4Ω (AMP OUT); Less than 0.1%@20 Hz~20KHz +4dBu output into 10KΩ (MAIN OUT MON OUT, AUX 2 SEND)
HUM & Noise	121dB equivalent input noise
(Average, RS+150Ω)	(MAIN OUT, MONITOR OUT, AUX 2 OUT)
(with 22Hz~22KHz BPF)	79dB (MAIN OUT, MONITOR OUT) Master level control at maximum, all channel level controls at minimum; -79dB (AUX 2) Master level control at maximum, all channel level controls at minimum
Maximum Voltage Gain 48dB CH IN (MIC) to MAIN 54dB CH IN (MIC) to AUX 2 30dB CH IN (MIC) to REC 0 32dB CH IN (LINE) to MAIN 26dB AUX IN to MAIN OUT 24dB TAPE IN to MAIN OU	I OUT, MONITOR OUT 2 OUT DUT N OUT, MONITOR OUT
Crosstalk 1KHz	70dB adjacent input, 70dB input to output
Input Channel Equalization HIGH	12KHz shelving (+/- 15dB
MID	maximum)
	maximum) 2.5KHz peaking (+/- 12dB maximum)
LOW	2.5KHz peaking (+/- 12dB
LOW	2.5KHz peaking (+/- 12dB maximum) 80Hz shelving (+/- 15dB maximum)
	2.5KHz peaking (+/- 12dB maximum) 80Hz shelving (+/- 15dB maximum) 7 POINT LED METERS (-20, -10, -7, -4, 0, +3, +6dB)
Meters	2.5KHz peaking (+/- 12dB maximum) 80Hz shelving (+/- 15dB maximum) 7 POINT LED METERS (-20, -10, -7, -4, 0, +3, +6dB) 7 bands (63, 160, 400, 1K, 2.5K, 6.4K, 16KHz)
Meters Graphic Equalizer	 2.5KHz peaking (+/- 12dB maximum) 80Hz shelving (+/- 15dB maximum) 7 POINT LED METERS (-20, -10, -7, -4, 0, +3, +6dB) 7 bands (63, 160, 400, 1K, 2.5K, 6.4K, 16KHz) 24 BIT - 10 Presets each: 1 - Performance; 2 - Hall Reverb, 3 - Plate Reverb; 4 - Spring Reverb; 5 - Echo; 6 - Flange + Verb; 7 - Chorus + Verb; 8 - Echo + Verb; 9- Chorus; 10- Flange
Meters Graphic Equalizer Internal DSP Effects	2.5KHz peaking (+/- 12dB maximum) 80Hz shelving (+/- 15dB maximum) 7 POINT LED METERS (-20, -10, -7, -4, 0, +3, +6dB) 7 bands (63, 160, 400, 1K, 2.5K, 6.4K, 16KHz) 24 BIT - 10 Presets each: 1 - Performance; 2 - Hall Reverb, 3 - Plate Reverb; 4 - Spring Reverb; 5 - Echo; 6 - Flange + Verb; 7 - Chorus + Verb; 8 - Echo + Verb; 9- Chorus; 10- Flange +48V
Meters Graphic Equalizer Internal DSP Effects Phantom Power	2.5KHz peaking (+/- 12dB maximum) 80Hz shelving (+/- 15dB maximum) 7 POINT LED METERS (-20, -10, -7, -4, 0, +3, +6dB) 7 bands (63, 160, 400, 1K, 2.5K, 6.4K, 16KHz) 24 BIT - 10 Presets each: 1 - Performance; 2 - Hall Reverb, 3 - Plate Reverb; 4 - Spring Reverb; 5 - Echo; 6 - Flange + Verb; 7 - Chorus + Verb; 8 - Echo + Verb; 9- Chorus; 10- Flange +48V Turn on: THD> 0.1%
Meters Graphic Equalizer Internal DSP Effects Phantom Power CLIP Indicators	2.5KHz peaking (+/- 12dB maximum) 80Hz shelving (+/- 15dB maximum) 7 POINT LED METERS (-20, -10, -7, -4, 0, +3, +6dB) 7 bands (63, 160, 400, 1K, 2.5K, 6.4K, 16KHz) 24 BIT - 10 Presets each: 1 - Performance; 2 - Hall Reverb, 3 - Plate Reverb; 4 - Spring Reverb; 5 - Echo; 6 - Flange + Verb; 7 - Chorus + Verb; 8 - Echo + Verb; 9- Chorus; 10- Flange +48V Turn on: THD> 0.1% DIGITAL EFFECT MUTE: ON/OFF
Meters Graphic Equalizer Internal DSP Effects Phantom Power CLIP Indicators Foot Switch	2.5KHz peaking (+/- 12dB maximum) 80Hz shelving (+/- 15dB maximum) 7 POINT LED METERS (-20, -10, -7, -4, 0, +3, +6dB) 7 bands (63, 160, 400, 1K, 2.5K, 6.4K, 16KHz) 24 BIT - 10 Presets each: 1 - Performance; 2 - Hall Reverb, 3 - Plate Reverb; 4 - Spring Reverb; 5 - Echo; 6 - Flange + Verb; 7 - Chorus + Verb; 8 - Echo + Verb; 9- Chorus; 10- Flange +48V Turn on: THD> 0.1% DIGITAL EFFECT MUTE: ON/OFF 110V-240V, 50/60Hz
Meters Graphic Equalizer Internal DSP Effects Phantom Power CLIP Indicators Foot Switch Power Requirement	2.5KHz peaking (+/- 12dB maximum) 80Hz shelving (+/- 15dB maximum) 7 POINT LED METERS (-20, -10, -7, -4, 0, +3, +6dB) 7 bands (63, 160, 400, 1K, 2.5K, 6.4K, 16KHz) 24 BIT - 10 Presets each: 1 - Performance; 2 - Hall Reverb, 3 - Plate Reverb; 4 - Spring Reverb; 5 - Echo; 6 - Flange + Verb; 7 - Chorus + Verb; 8 - Echo + Verb; 9- Chorus; 10- Flange +48V Turn on: THD> 0.1% DIGITAL EFFECT MUTE: ON/OFF 110V-240V, 50/60Hz 350W 1/8 power, 900W MAX.
Meters Graphic Equalizer Internal DSP Effects Phantom Power CLIP Indicators Foot Switch Power Requirement Power Consumption	2.5KHz peaking (+/- 12dB maximum) 80Hz shelving (+/- 15dB maximum) 7 POINT LED METERS (-20, -10, -7, -4, 0, +3, +6dB) 7 bands (63, 160, 400, 1K, 2.5K, 6.4K, 16KHz) 24 BIT - 10 Presets each: 1 - Performance; 2 - Hall Reverb, 3 - Plate Reverb; 4 - Spring Reverb; 5 - Echo; 6 - Flange + Verb; 7 - Chorus + Verb; 8 - Echo + Verb; 9- Chorus; 10- Flange +48V Turn on: THD> 0.1% DIGITAL EFFECT MUTE: ON/OFF 110V-240V, 50/60Hz 350W 1/8 power, 900W MAX. 40 lbs. (18.2Kg)

XM 610

Free Manuals Download Website <u>http://myh66.com</u> <u>http://usermanuals.us</u> <u>http://www.somanuals.com</u> <u>http://www.4manuals.cc</u> <u>http://www.4manuals.cc</u> <u>http://www.4manuals.cc</u> <u>http://www.4manuals.com</u> <u>http://www.404manual.com</u> <u>http://www.luxmanual.com</u> <u>http://aubethermostatmanual.com</u> Golf course search by state

http://golfingnear.com Email search by domain

http://emailbydomain.com Auto manuals search

http://auto.somanuals.com TV manuals search

http://tv.somanuals.com