SENNHEISER

EM 3032 RF Wireless Systems | 3000 Series Receivers

EM 3032-U Cat. No. 009264 EM 3032-V Cat. No. 009290

General Description

The EM 3032 consists of two complete true diversity receivers in a single 19" 1 U rack housing. 32 programmable receiving frequencies per receiver ensure flexible channel selection and make this receiver an ideal choice for OB applications or for use in shows.



General Features

- Up to 32 programmable receiving frequencies per receiver
- Switching bandwidth max. 24 MHz (UHF) or 7 MHz (VHF)
- HiDyn *plus*[™] noise reduction system with 117 dB(A)_{rms} signal-to-noise ratio
- Multi-function LC display panel
- Indication of transmitter battery status (only with Sennheiser transmitters transmitting battery status information)
- 19" 1 U metal housing with built-in mains power supply unit
- Suitable for multi-channel applications

EM 3032

- Two true diversity receivers, 19" 1 U housing
- Integral antenna splitter, 2 x 1 : 2
- LC display for frequency, RF and AF level
- Two separate headphone outputs
- Delivery includes: 1 EM 3032 receiver, 2 telescopic antennas 1 mains cable, 19" rack mount ears

Technical Data EM 3032-U

Type of receiverTwo 32-channel RX
Receiving frequenciesmax. 32
Frequency range
Switching bandwidth
Modulation wideband FM
Nominal/peak deviation \pm 40 kHz / \pm 56 kHz
RF squelch0–100 μV, adjustable
Signal-to-noise ratio> 117 dB(A) _{rms}
Noise reduction system HiDyn plus [™]
AF frequency response 45–20,000 Hz (–3 dB)
THD (1 kHz)
RF inputs
AF output voltage,
balanced XLR:max. 18 dBU, adjustable
Headphone outputmax. 12 dBU, adjustable
Output impedance \geq 50 Ω
Power supply115 / 230 V AC (+10 % / -15 %)
Housing19", 1 U
Dimensions 436 x 43 x 215 mm
Weightapprox. 4 kg
In compliance with ETS 300 422

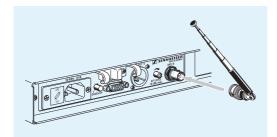
Technical Data EM 3031-V

Type of receiverTwo 32-channel RX
Receiving frequenciesmax. 32
Frequency range138–250 MHz
Switching bandwidth7 MHz
Modulationwideband FM
Nominal/peak deviation \pm 40 kHz / \pm 56 kHz
RF squelch0-100 µV, adjustable
Signal-to-noise ratio> 117 dB(A) _{rms}
Noise reduction system HiDyn plus
AF frequency response 45–20,000 Hz (–3 dB)
THD (1 kHz)
RF inputs
AF output voltage,
balanced XLR:max. 18 dBU, adjustable
Headphone outputmax. 12 dBU, adjustable
Output impedance \geq 50 Ω
Power supply115 / 230 V AC (+10 % / -15 %)
Housing
Dimensions 436 x 43 x 215 mm
Weightapprox. 4 kg
In compliance with ETS 300 422

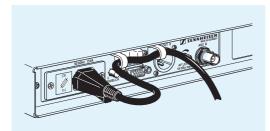
🗾 SENNHEISER

EM 3031/EM 3032

RF Wireless Systems | 3000 Series Receivers



Mounting the telescopic antennas

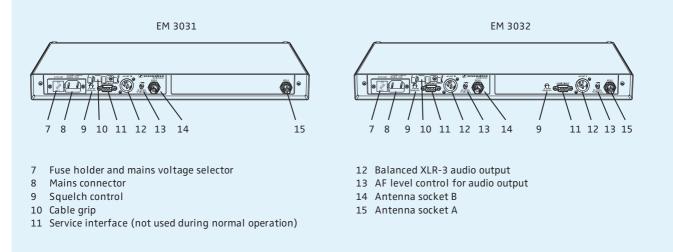


Using the cable grip for the mains cable

The EM 3031 and EM 3032 receivers are fitted with an adjustable RF squelch, which mutes the audio output when the antenna voltage drops below the chosen threshold. The squelch can be adjusted between 0 and approx. 100 μ V. When the squelch has been triggered, the "MUTE" warning will light up on the receiver display. The receivers are additionally equipped with an AMF advanced muting function. This muting function is triggered when the RF signal suddenly drops by approx. 50 dB. The receiver will then be muted for about 3 seconds to avoid the annoying crackling noise which is caused when a transmitter is switched off.

The EM 3031 and EM 3032 receivers have a headphone output for monitoring the incoming audio signal; the monitoring signal is mono. Sennheiser's closed HD 25 headphones are an ideal choice for monitoring purposes. In order to enable monitoring even in unfavourable conditions (e.g. low AF signal level from the transmitter) and with high ambient noise (on the stage, for example), the signal from the headphone output is up to 30 dB louder than the LINE output signal. However, this may lead to distortion if the level of the incoming signal is quite high and if the volume control is turned up. In this case, turn back the volume until the distortion disappears. If the sound remains distorted, the transmitter itself is overmodulated.

The Sennheiser transmitter range includes many models which transmit battery status information. The EM 3031 and EM 3032 receivers are able to receive this status information. They display the remaining battery or accupack capacity of the transmitter in %. When the battery is going flat and the remaining capacity lasts for only 20 to 30 minutes of operation, the "LOW BATT" warning on the display starts flashing. You should immediately replace the transmitter battery.

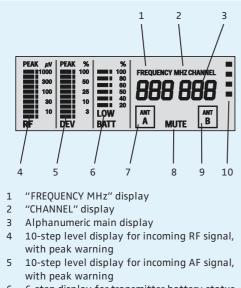


Operating controls of the EM 3031 and EM 3032 - back panel

🗾 SENNHEISER

EM 3031/EM 3032

RF Wireless Systems | 3000 Series Receivers



- 6 6-step display for transmitter battery status, with "Low Batt" warning
- 7 Diversity antenna A active
- 8 Squelch active (MUTE)
- 9 Diversity antenna B active
- 10 Frequency groups display

Reading off the LC display

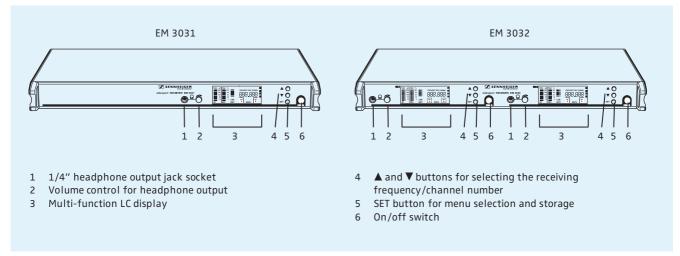
EM 3031 and EM 3032

With the EM 3031 single receiver and EM 3032 twin receiver, Sennheiser offers two 19" high-quality RF receivers which have excellent operational reliability and are extremely user-friendly. Combined with a suitable hand-held or bodypack transmitter, they form a studio-quality radio link. Both receivers use true diversity technology to reduce drop outs to an absolute minimum and ensure interference-free operation.

Due to the wide switching bandwidth of the EM 3031 and EM 3032 receivers (24 MHz for the UHF variant, 7 MHz for VHF) and due to their up to 32 receiving frequencies you can easily switch to unused frequencies in case of interference on a selected channel. The EM 3031 and EM 3032 receivers have been designed for demanding show and broadcasting applications and are ideally suited for large multi-channel systems.

With the GA 3030 AM antenna mount, the antenna sockets can be relocated at the receiver front, for example if the rear of the rack is closed. If you need to choose an antenna position away from the receivers, Sennheiser offers the A 12 AD UHF active directional antenna or the A 1031-U passive omni-directional antenna for the UHF range and the A 2 P passive omni-directional antenna for the VHF range. The EM 3031 and 3032 receivers output the audio signal via an XLR-3 socket at the rear. The level control serves to adjust the AF signal level and adapt it to the subsequent mixing console or amplifier.

The receiver display indicates the chosen receiving frequency or, optionally, the channel number which it has been assigned. You can also read off the field strength of the incoming RF signal in μ V and the deviation of the audio signal (i.e. the modulation level of the RF signal) in %. Both RF and AF display have a peak warning in case the signal strength becomes excessively high. Short peak periods are not critical. If, however, the audio signal is overmodulated very often and for quite some time, the sensitivity of the transmitter must be reduced. The AF display is additionally provided with a "peak-hold" function, i.e. peak values are displayed for some time so that it becomes easier to detect them.

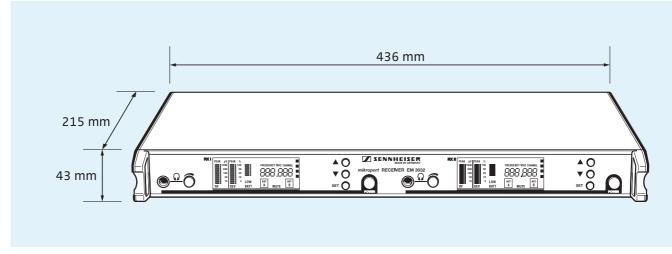


Operating controls of the EM 3031 and EM 3032 - front panel

SENNHEISER

EM 3031/EM 3032

RF Wireless Systems | 3000 Series Receivers



EM 3031 / EM 3032 dimensions

Accessories for EM 3031 and EM 3032	
GA 3030 AM antenna mount	Cat. No. 004368
A 12 AD UHF active directional antenna (for -U)	Cat. No. 004156
A 1031-U passive omni-directional antenna (for -U)	Cat. No. 004645
A 2 P passive omni-directional antenna (for -V)	Cat. No. 003533
GZA 1036-9 ground plane antenna	Cat. No. 002336
GZA 1036-TV ground plane antenna (for -U)	Cat. No. 002243
N/BNC adaptor	Cat. No. 033839
RG 58 co-axial antenna cable	
GZL 1019 A1 (1 m)	Cat. No. 002324
GZL 1019 A5 (5 m)	Cat. No. 002325
GZL 1019 A10 (10 m)	Cat. No. 002326
GZV 1019A BNC coupler	Cat. No. 002368
AS-X custom-built active antenna splitter	on request
ASA 3000-EU active antenna splitter	Cat. No. 009423
ASA 3000-UK	Cat. No. 008408
ASA 3000-US	Cat. No. 009407

Free Manuals Download Website <u>http://myh66.com</u> <u>http://usermanuals.us</u> <u>http://www.somanuals.com</u> <u>http://www.4manuals.cc</u> <u>http://www.4manuals.cc</u> <u>http://www.4manuals.cc</u> <u>http://www.4manuals.com</u> <u>http://www.404manual.com</u> <u>http://www.luxmanual.com</u> <u>http://aubethermostatmanual.com</u> Golf course search by state

http://golfingnear.com Email search by domain

http://emailbydomain.com Auto manuals search

http://auto.somanuals.com TV manuals search

http://tv.somanuals.com