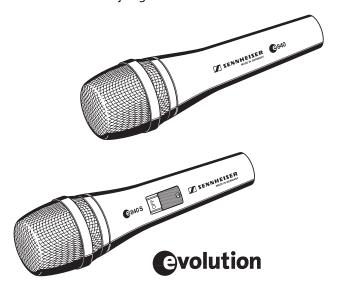




Bedienungsanleitung Instructions for use Notice d'emploi Istruzioni per l'uso Instrucciones para el uso Gebruiksaanwijzing



Download from Www.Somanuals.com. All Manuals Search And Download.

😑 840 / 🕒 840 S

The ©840 has been engineered for the vocalist that needs the vocals to cut through the band. Due to its excellent acoustic properties, the @840 delivers a high signal output to cut through high on-stage sound levels with ease. A gentle presence boost to even tonal response ensures vocal clarity and projection.

balanced frequency response maintains signal quality when moving on and off axis during performance. The minimal proximity effect provides for consistently clear bass-end performance when singing closer to, or further from the microphone.

The cardioid pick-up pattern provides excellent feedback rejection and good isolation from incidental rear noise. The rugged metal construction and internal damping isolates handling noise.

The ©840 S variant features a silent ON/OFF switch.

Features

- Rugged metal body
- Shock-mounted capsule
- · Frequency-independent directivity
- Exceptional feedback rejection
- Excellent vocal projection
- · Humbucking coil

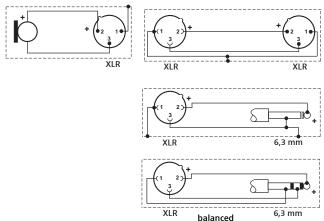
Delivery includes

- @840 / @840 S microphone
- MZQ 800 microphone clamp
- Pouch
- · Instructions for use
- Warranty Certificate

ON/OFF switch (©840 S only)

Use the screw to lock the switch in the ON position. With the switch set in the ON position, gently turn the screw head 90° to lock the switch in position.

Pin assignment of XLR-3 connector



Removing the sound inlet basket



Positioning the microphone

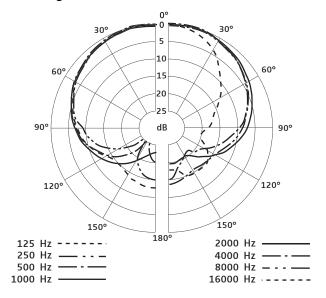
Position	Resulting sound	Commentary				
	High proximity effect (much bass/ fundamental)	Very little crosstalk from other sound sources				
1 - 3	Powerful, direct sound					
5-10 cm	Less proximity effect (less bass/fundamental) Some room ambience, natural, balanced sound	More crosstalk from other sound sources				
>10 cm	Very little proximity effect (little bass/ fundamental) More room ambience, indirect sound	Much crosstalk from other sound sources				

If sibilance or "popping" occurs, position the microphone not directly in front of the mouth but slightly to the side. In order to prevent feedback, position monitor loud-speakers so that they are located in the angle area of the highest cancellation of the microphone.

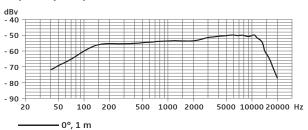
In order to prevent interference due to crosstalk between adjacent sound sources, try to position the microphone so that the interfering sound source is located in the angle area of the highest cancellation of the microphone (approx. 150°; see polar diagram).

6 Download from Www.Somanuals.com. All Manuals Search And Download.

Polar diagram



Frequency response curve



Specifications

Transducer principle dynamic

Frequency response 40.....18,000 Hz

Pick-up pattern cardioid

Sensitivity

(free field, no load at 1 kHz) $2 \text{ mV/Pa} \pm 3 \text{ dB}$

 $\begin{array}{ll} \mbox{Nominal impedance} & 350 \ \Omega \\ \mbox{Min. terminating impedance} & 1 \ k\Omega \end{array}$

Connector XLR-3 Weight 330 q

Dimensions Ø 47 x L 181 mm

Overview of microphone applications

Variant	e602-II	4	9(8	4.	ι.	5	52	으	75	55
Application)9ə	e604	e606)9ə	e614	e815	e825	e835	e840	e845	e865
Vocals						Х	Х	Х	Х	Х	х
Choirs					Х						
Studio, acoustic instruments					Х						
Orchestra					Х						
Brass / Saxophone		Х		Х							
Acoustic guitar					Х						
Acoustic bass					Х						
Guitar amplifiers			Х								
Bass amplifiers											
Leslie		Х	Х								
Piano, grand piano					Х						
Kick drums											
Snare drums		Х	Х	Х							
Rack toms		Х	Х	Х							
Floor toms		Х	Х								
Congas		Х	Х	Х							
Cymbals					Х						
Percussion		Х	Х	Х	Х						
Overheads					х						

Manufacturer declarations

Approval



Sennheiser electronic GmbH & Co. KG declare that this device is in compliance with the applicable CE standards and regulations.

WEEE Declaration



Please dispose of this product at the end of its operational lifetime by bringing it to your local collection point or recycling centre for such equipment.

Sennheiser electronic GmbH & Co. KG 30900 Wedemark, Germany Phone +49 (5130) 600 0 Fax +49 (5130) 600 300 www.sennheiser.com

Printed in Germany Publ. 04/07 511659/A01

Download from Www.Somanuals.com. All Manuals Search And Download.

Free Manuals Download Website

http://myh66.com

http://usermanuals.us

http://www.somanuals.com

http://www.4manuals.cc

http://www.manual-lib.com

http://www.404manual.com

http://www.luxmanual.com

http://aubethermostatmanual.com

Golf course search by state

http://golfingnear.com

Email search by domain

http://emailbydomain.com

Auto manuals search

http://auto.somanuals.com

TV manuals search

http://tv.somanuals.com