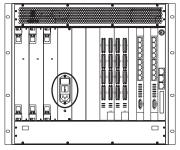
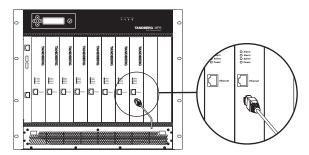
TANDBERG MPS 800 Gateway Kit Installation

1



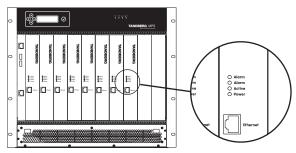
Use the rear panel power switch to switch off the MPS power.

3



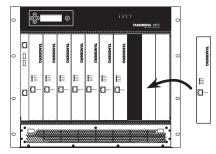
Connect a LAN cable from the Ethernet socket of the board just installed and to your network.

5



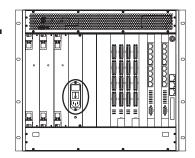
The system is ready for configuration once the Power and the Active LED are green and the initial configuration menu appears on the LCD.

2



Insert the new Gateway board into the first available slot in the front panel.

4




Turn the MPS power back on.

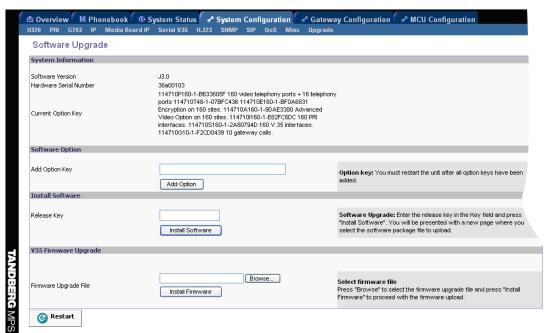
6

Send the MPS serial No. to your TANDBERG Representative. You will then receive the option key needed to activate the new boards.

Access the TANDBERG MPS by entering the IP-address of the Gateway Board in a standard web browser to complete the configuration of the new Gateway Board and upload the new Gateway option keys. See the below Fig. and the MPS User Manual for more information.

MPS Serial No. Label





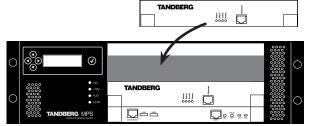
Click the **Restart** button.

TANDBERG MPS 200 Gateway Kit Installation



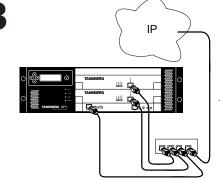


Use the rear panel power switch to switch off the MPS power.

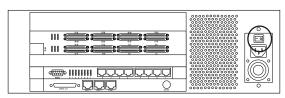


Insert the new Gateway board into the first available slot in the front panel.



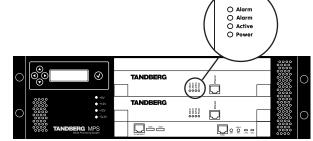


Connect a LAN cable from the Ethernet socket of the board just installed and to your network.



Turn the MPS power back on.





The system is ready for configuration once the Power and the Active LED are green and the initial configuration menu appears on the LCD.

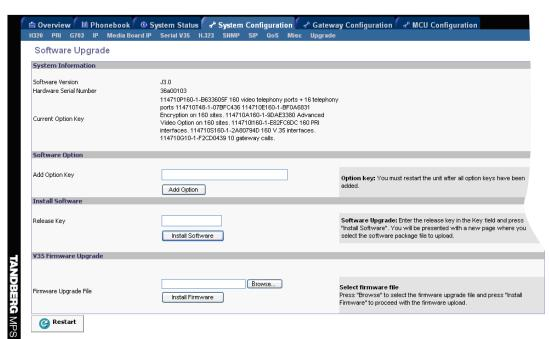
6

Send the MPS serial No. to your TANDBERG Representative. You will then receive the option key needed to activate the new boards.

Access the TANDBERG MPS by entering the IPaddress of the Gateway Board in a standard web browser to complete the configuration of the new Gateway Board and upload the new Gateway option keys. See the below Fig. and the MPS User Manual for more information.

Serial No. Label





Click the Restart button.

Free Manuals Download Website

http://myh66.com

http://usermanuals.us

http://www.somanuals.com

http://www.4manuals.cc

http://www.manual-lib.com

http://www.404manual.com

http://www.luxmanual.com

http://aubethermostatmanual.com

Golf course search by state

http://golfingnear.com

Email search by domain

http://emailbydomain.com

Auto manuals search

http://auto.somanuals.com

TV manuals search

http://tv.somanuals.com