

Shure Brothers Incorporated 222 Hartrey Avenue Evanston IL 60202-3696 U.S.A.

# **Model SM7 User Guide**

The exceptional performance and unique features of the SM7 make it the outstanding choice for such applications as:

- Recording Studio Instrumental and Vocal
- Location Recording
- Motion Picture and Television Scoring
- Television Talk Shows and News Desks
- Radio Announcing and Production
- Narration
- Fishpole

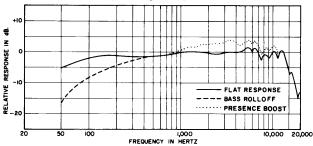
## **SPECIFICATIONS**

# Type

Dynamic

# **Frequency Response**

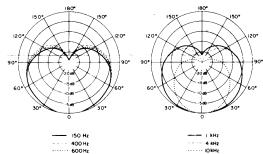
40 to 16,000 Hz (see Figure 1)



TYPICAL FREQUENCY RESPONSE FIGURE 1

## **Polar Pattern**

Cardioid (unidirectional)-uniform with frequency, symmetrical about axis (see Figure 2)



TYPICAL POLAR PATTERNS FIGURE 2

# **Impedance**

Microphone rating impedance is 150  $\Omega$  (150  $\Omega$  actual) for connection to microphone inputs rated at 19 to 300 ohms.

# Output Level (at 1,000 Hz)

Open Circuit Voltage\* ..... -79.0 dB (.11 mV)
\*0 dB = 1 volt per μbar
PowerLevel\*\* .... -57.0 dB
\*\*0 dB = 1 milliwatt per 10 μbars

# **MODEL SM7**

## UNIDIRECTIONAL DYNAMIC RECORDING MICROPHONE

The Model SM7 is a dynamic microphone with a very smooth, flat, wide-range frequency response. It is meticulously designed for the most exacting music and speech requirements in professional audio applications.

# **Microphone Features:**

- Flat, wide-range frequency response for exceptionally clean and natural reproduction of both music and speech
- Classic cardioid polar pattern, uniform with frequency and symmetrical about axis, to provide maximum rejection and minimum coloration of off-axis sound
- Internal "air suspension" shock isolation virtually eliminates mechanical noise transmission
- Highly effective pop filter eliminates need for any add-on protection against explosive breath sounds, even for close-up vocals or narration
- Extremely good rejection of electromagnetic hum due to built-in hum rejection system
- Bass rolloff and mid-range emphasis (presence boost) controls with graphic display of response setting. (See Figure 1)
- Yoke mounting with captive stand nut for easy mounting and dismounting provides precise control of microphone position
- Rugged construction and excellent cartridge protection for outstanding reliability

# **APPLICATIONS**

The Model SM7 was field-designed in major recording studios and scoring stages to be the finest dynamic microphone available for music recording and reproduction. Exacting laboratory development programs augmented the field-derived specifications and features to extend the advantages of the SM7 to a wide variety of critical professional audio applications.

#### **Hum Sensitivity (maximum)**

13 dB equivalent SPL/millioersted (1 mV/10 oersted)

#### **Switches**

Bass Rolloff and Mid-Range Emphasis: Slotted response selector switches. See Figure 1 for bass rolloff and mid-range emphasis (presence boost) response. See Figure 3 for location of switches.

#### **Response Selector Switch Cover**

Cover plate (supplied) can be used to prevent accidental change of response setting.

# **Cartridge Shock Mount**

Internal air-suspension shock- and vibration- isolator

# **Microphone Connector**

Three-pin professional audio connector designed to mate with Cannon XL series, Switchcraft A3 (Q-G) series or equivalent connector.

# **Swivel Assembly**

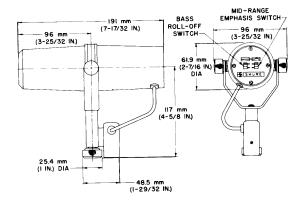
Integral part of microphone with captive nut for ease of attachment to stand, suitable for mounting on stand with  $\frac{5}{8}$  in–27 thread.

#### Case

Dark gray enamel aluminum and steel case with dark gray foam windscreen

#### **Dimensions**

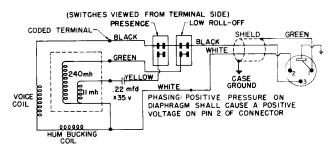
See Figure 3



# OVERALL DIMENSIONS FIGURE 3

# **Net Weight**

764 grams (1 lb, 11 oz)



INTERNAL CONNECTIONS FIGURE 4

## **FURNISHED ACCESSORY**

Switcl	h Cover Plate	53A1884
OPTIO	ONAL ACCESSORIES	
Desks	Stand S3	37A, S39A
Cable	e and Plug Assembly (7.6m - 25 ft)	C20F

For additional service or parts information, please contact Shure's Service department at 1-800-516-2525. Outside the United States, please contact your authorized Shure Service Center.

#### **ARCHITECTS' SPECIFICATIONS**

The microphone shall be a moving coil (dynamic) type with a frequency response of 40 to 16,000 Hz. The unit shall have a cardioid polar characteristic. The cancellation at the sides shall be approximately 6 dB and the cancellation at the rear shall be 15 to 20 dB. The microphone shall be low impedance with a rated impedance of 150 ohms for connection to microphone inputs rated at 19 to 300 ohms. The microphone output shall be -57.0 dB where 0 dB = 1 milliwatt per 10 microbars.

The microphone shall have two switches for controlling the frequency response. The first switch is a Bass Rolloff selector switch. One position of this switch provides a flat low frequency response and the second position provides a gradual–low frequency rolloff. The second switch is the Mid–Range Emphasis (presence boost) switch. One position of this switch provides a flat mid–range frequency response and the second position raises the level of the mid–range frequency response. The microphone shall be equipped with an integral swivel assembly suitable for mounting on a stand with a  $^{5}/_{8}$  in–27 thread.

The overall dimensions shall be 191 mm  $(7^{-17}/_{32}$  in.) in length, 148 mm  $(5^{-13}/_{16}$  in.) in height, and 96 mm  $(3^{-25}/_{32}$  in.) in width.

The microphone shall be the Shure Model SM7 or equivalent.

# SHURE

The Sound of Professionals...Worldwide™

Shure Brothers Incorporated

222 Hartrey Avenue, Evanston IL 60202-3696

Free Manuals Download Website

http://myh66.com

http://usermanuals.us

http://www.somanuals.com

http://www.4manuals.cc

http://www.manual-lib.com

http://www.404manual.com

http://www.luxmanual.com

http://aubethermostatmanual.com

Golf course search by state

http://golfingnear.com

Email search by domain

http://emailbydomain.com

Auto manuals search

http://auto.somanuals.com

TV manuals search

http://tv.somanuals.com