

500 SERIES RESTAURANT RANGE

6 Open Burners, Single Oven

Standard Features

- Cast iron wavy grate with cast-in-bowl and 15" rear section
- Electronic ignition
- Manual gas shut-off to entire range
- 6" Casters 2 locking, 2 non-locking
- 22-1/2" riser with removable stainless steel shelf
- 27,000 BTU NAT (24,000 BTU LP) non-clogging burners with lifetime warranty
- 6 patented, non-clogging, cast iron burners
- 5-1/2" Bright annealed front rail and valve panel
- Commercial gas range 36-1/2" wide with a 37" cooking top (including 6" high casters)
- Removable stainless steel one-piece drip tray under burners
- Stainless steel front, trim, kick and sides
- 2" ergonomically designed, "Cool Touch" chrome door handle
- Two year Parts and Labor Warranty

Common Oven Features

- Blue porcelain interior and door lining
- Five rack positions
- Full size sheet pans fit side-to-side or front-to-back (std oven only)
- Lift-out oven bottom and coved interior
- Fully front serviceable
- Equipped with a flame failure safety device
- Thermostat range from 250°- 500°F (121°- 260°C) with low setting

Standard Oven (D suffix)

Convection Oven (A suffix)

- 45,000 BTU NAT (40,000 BTU LP) - 32,000 BTU NAT (30,000 BTU LP)

- On/Off switch to allow CO base to operate as Standard oven Standard Oven **Convection Oven** 536D 536A



STANDARD CONSTRUCTION SPECIFICATIONS

Exterior Finish: Bright annealed front rail and valve panel. Convection Models (536A): Stainless steel front, trim, kick panel and sides.

RangeTop:- 6 each, 27,000 BTU NAT (24,000 BTU LP) cast iron burners round, non-clogging design, Center-to-center measurements between burners not less than 12", side-to-side or front-to-back. A removable one piece stainless steel drip tray is provided under burners to catch grease drippings

Door: Constructed with heavy duty hinges and quadrants and 2" ergonomically designed, "Cool Touch" chrome handle

Standard Models (536D)

Interior: 45,000 BTU NAT (40,000 BTU LP) Blue porcelain enamel interior and door lining. Fully insulated oven cavity.

Rack and Rack Guides: Five rack positions with one rack

Controls: Oven thermostat temperature type adjustable for 250° - 500° F with a low setting.

Pressure Regulator: Factory installed.

Interior: 32,000 BTU NAT (30,000 BTU LP) Blue porcelain enamel interior and door lining. Fully insulated oven cavity.

Rack and Rack Guides: Heavy duty, 5 position rack guides on 2-3/8" centers with 1 removable plated rack. (For best results, no more than 3 racks should be used)

Blower Fan and Motor: 1/3 hp, 1725 rpm, 60 cycle, 115V AC, high efficiency, permanent split phase motor with permanent lubricated ball bearings, overload protection and Class "B" insulation. Motor mounted to rear of oven. Motor serviceable from front of oven through oven cavity.

Electrical System: Wired for single phase, 115V AC with 6' cord and 3-prong plug supplied with each deck.

Gas Control System: Includes pressure regulator, flame switch safety, pilot filter, pilot adjustment

Oven Heating: Aluminized steel bar burner. Dual flow fan recirculates heat directly from combustion area and within oven cavity.

Controls: Oven thermostat temperature type adjustable for 250° - 500° F with a low setting.

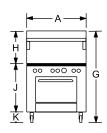


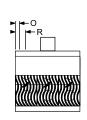


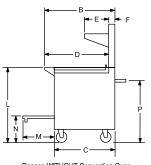


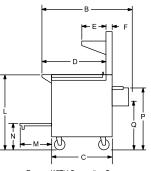
536 Rev 1 (08/07)

Dimensions -in (mm)









Ranges WITHOUT Convection Oven

Ranges WITH Convection Oven

Models	Exterior									Cook Top	Door Opening	OVEN BOTTOM	3/4" Gas Conn.		ELECTRIC		
	WIDTH A	Dертн В	С	D	E	F	G	н	J	К	L	М	N	0	Р	Q	R
536D	36.50" (927)	36.50" (927)	29.75" (756)	32.50" (826)	11.75" (298)	2.75" (70)	59.50" (1511)	22.50" (572)	31.00" (787)	6.00" (152)	37.00" (940)	15.50" (394)	13.00" (330)	3.25" (83)	30.25" (768)	-	-
536A	36.50" (927)	46.50" (1181)	29.75" (756)	32.50" (826)	11.75" (298)	2.75" (70)	59.50" (1511)	22.50" (572)	31.00" (787)	6.00" (152)	37.00" (940)	15.50" (394)	13.00" (330)	3.25" (83)	30.25" (768)	24.00" (610)	6.00" (152)

Models	Buri		OVEN INTERIOR	₹		CRATE SIZE	Сивіс	CRATED			
	GRIDDLE	OPEN	Oven	WIDTH	Dертн	HEIGHT	WIDTH	D EPTH	Неіднт	VOLUME	WEIGHT
536D	-	6@(27K24xK)	1@(45K/40K)	26.00" (660)	26.50" (673)	14.00" (356)	44.00"	45.50"	48.00" (1219)	55.6 cu. ft 1.57 cu.m.	535 lbs. 242.7kg.
536A	-	6@(27K/24K)	1@(32K/30K)	26.00" (660)	24.00" (610)	14.00" (356)	(1118)	(1158)			

GAS: UTILITY INFORMATION

- 536D Total BTU-NAT: 207,000; LP: 184,000
- 536A Total BTU-NAT: 194,000; LP: 174,000
- One 3/4" female connection.
- Required minimum inlet pressure
 - Natural gas 5" W.C.
 - Propane gas 10" W.C.

ELECTRICAL:

- 9V battery required for electronic ignition system

(536 Only)

- Standard -115/60/1 furnished with 6' cord with 3-prong plug. Total max amps 4.8
- Optional -208/60/1, 50/60/1 or 3 phase. Supply must be wired to junction box with terminal block located at rear. Total max amps 2.6

NOTICE:

Southbend has a policy of continuous product research and improvement. We reserve the right to change specifications and product design without notice. Such revisions do not entitle the buyer to corresponding changes, improvements, additions or replacements for previously purchased equipment.

MISCELLANEOUS

- If using Flex-Hose, the I.D. should not be smaller than 3/4" and must comply with ANSI Z 21.69
- If casters are used with flex hose, a restraining device should be used to eliminate undue strain on the flex hose
- For installation on combustible floors (with 6" high legs) and adjacent to combustible walls, allow 6" clearance.
- Recommended Install under vented hood
- Check local codes for fire, installation and sanitary regulations.
- If the unit is connected directly to the outside flue, an A.G.A approved down draft diverter must be installed at the flue outlet of the oven.

OPTIONS AND ACCESSORIES

- 6" legs in lieu of casters at no charge
- 10" flue riser (back shelf not compatible with 10" flue riser)
- 3/4" quick disconnect with flexible hose complies with ANSI Z 21.69 (specify 3', 4', 5')
- Tubular style lift-of shelving

- Flame failure on open tops
- CM-36 Cheesemelter
- NFR-36 Infrared Salamander Broiler
- Standing pilot available in lieu of electronic ignition at no charge
- Extra Oven Racks

INTENDED FOR COMMERCIAL USE ONLY. NOT FOR HOUSEHOLD USE.

1100 Old Honeycutt Road, Fuquay-Varina, NC 27526 (919) 762-1000 www.southbendnc.com



Free Manuals Download Website

http://myh66.com

http://usermanuals.us

http://www.somanuals.com

http://www.4manuals.cc

http://www.manual-lib.com

http://www.404manual.com

http://www.luxmanual.com

http://aubethermostatmanual.com

Golf course search by state

http://golfingnear.com

Email search by domain

http://emailbydomain.com

Auto manuals search

http://auto.somanuals.com

TV manuals search

http://tv.somanuals.com