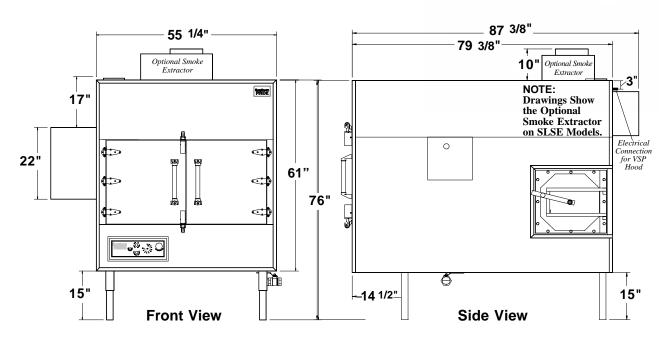


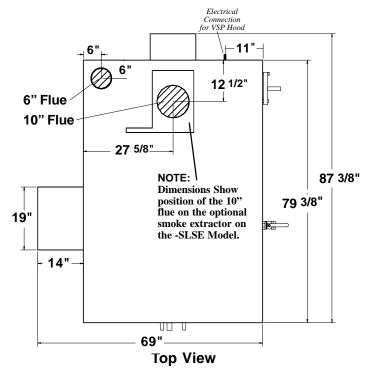
SPECIFICATIONS MODEL XLR-1000-SL

COOKING CAPACITIES FOR THE XLR-1000

Pork Butt (7 lb.)	144 pieces	1008 lb. total
St. Louis Ribs (2.75lb.)	180 pieces	495 lb. total
w/Optional Rib Racks	264 pieces	726 lb total
Chicken (3lb.)	252 pieces	756 lb. total
Brisket (12 lb.)	72 pieces	864 lb. total
Spare Ribs (3.5lb.)	72 pieces	252 lb. total







XLR-1000-SL

Electrical Requirements: 120 volts AC, 60 hertz, 1 phase, 15 amp wiring required.

Gas Requirements: 150,000 btu, 1/2 NPT

Construction: Inner Liner: 12 gauge H.R. Steel or

12 gauge Stainless Steel. Exterior: 22-gauge

Polished Stainless Steel

Firebox: 14" Diameter 1/4" thick H.R. pipe.

1/4" thick firebox door. Uses wood logs or charcoal.

Capacity: 3-4 logs 4-6" dia. 12-16" long.

Dimensions: 76" tall, 69" wide, 87 3/8" deep

(including covers) w/15" legs

Shell Dimensions: 61" tall, 55 1/4" wide, 79 3/8" long.

Food Racks: Rotisserie with four (4) hanger racks, each with three (3) 18"x 42" food racks (12 Total).

Sixty Three (63)Sq.Ft. of Cooking Surface. 4 11/16" Spacing between food racks.

Air Circulation: Convection Fan.

Temperature Range: 100-325 degrees F.

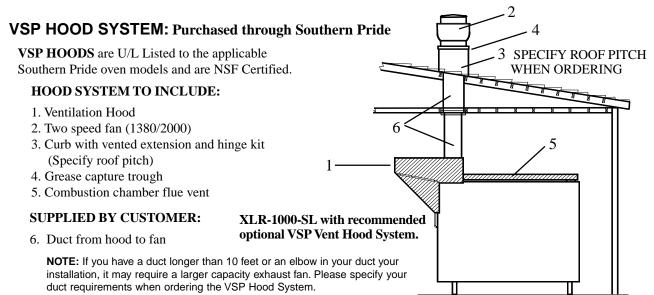
Burner: Electronic Pilot Gas Burner

(Specify Natural or L.P. gas.)

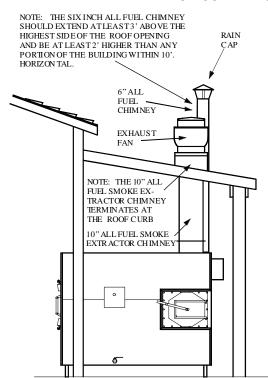
Approvals: UL, ULC, NSF (L) c(UL) US LISTED (NSF) Venting: See back page for venting instructions.



XLR-1000-SL VENTING INSTALLATION



ALL MODELS MAY ALSO BE INSTALLED UNDER A CANOPY HOOD RATED FOR COMMERCIAL COOKING APPLIANCES.



THROUGH THE WALL -**DIRECT VENT INSTALLATION**

NOTE 1. When installing an Oven through a wall constructed of combustible material, use the **Southern Pride Insulation Kit** between the oven and the wall.

2. The room that the face of the oven is installed into should have a balanced or positive air pressure. If the room has negative air pressure, smoke could escape into the room during operation.

SUPPLIED BY SOUTHERN PRIDE: (*)

Smoke Extractor Damper with 10" chimney adapter plate

SUPPLIED BY CUSTOMER:

6" All Fuel Chimney, 6" Rain Cap, and all accessories necessary for installation of the 6" chimney. 10" All Fuel Chimney, Exhaust Fan (NOTE: Fan must be listed for use as a commercial kitchen ventilator), fan curb, and all accessories necessary for installation of the smoke extractor system.

The oven's minimum clearances from combustible materials are 18" on left side, 24" on right, 18" on top, 48" from front, and 2" on back. Minimum clearances are 18" to chimney connector and to smoke extractor chimney connector. Floor may be constructed of a combustible material. (Note: minimum clearance dimensions are from the oven cabinet, not from component cover.) (If provision is made for access to service, minimum clearance can be reduced to 2" on left side.) May be installed through a combustible wall with zero clearance with BBR kit No. 2099.

ANY VENTILATION SYSTEM MUST BE INSTALLED IN ACCORDANCE WITH LOCAL CODES. CONSULT WITH LOCAL OFFICIALS AND A COMMERCIAL KITCHEN VENTILATION CONTRACTOR PRIOR TO INSTALLATION.



Southern Pride Distributing, L.L.C. 2102 East Main Street - Marion, Illinois 62959

www.southern-pride.com sales@sopride.com

service@sopride.com

Phone: 618-997-9348 Fax: 618-993-5960

Sales: 800-851-8180 Service: 800-437-2679

parts@sopride.com Service Fax: 618-993-0378

Free Manuals Download Website

http://myh66.com

http://usermanuals.us

http://www.somanuals.com

http://www.4manuals.cc

http://www.manual-lib.com

http://www.404manual.com

http://www.luxmanual.com

http://aubethermostatmanual.com

Golf course search by state

http://golfingnear.com

Email search by domain

http://emailbydomain.com

Auto manuals search

http://auto.somanuals.com

TV manuals search

http://tv.somanuals.com