

# Owner's Manual

Safety Instructions Customer Service Operation Warranty

### SAFETY INSTRUCTIONS

## WARNING: To reduce the risk of serious injury, read the following Safety Instructions before using the VERSA-BELL PRO.

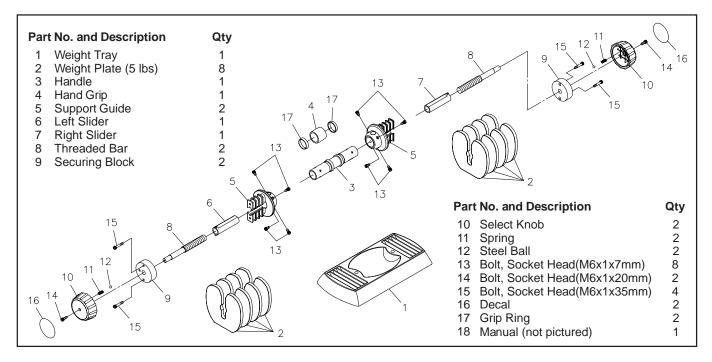
- 1. Read this Owner's Manual and follow it carefully before using the VERSA-BELL PRO.
- 2. Keep children away from the VERSA-BELL PRO. Do not allow children to use or play around the VERSA-BELL PRO. Keep children and pets away from the VERSA-BELL PRO when it is in use.
- 3. Make sure the VERSA-BELL PRO is resting in a horizontal position in the Weight Tray.
- 4. Inspect the VERSA-BELL PRO for damaged or loose components prior to use.
- 5. Tighten/replace any loose or worn components prior to using the VERSA-BELL PRO.
- 6. Before exercising, Check both Select Knobs to verify the Weight Plates are secured properly. Falling Weights can result in severe injury.
  - CAUTION: Never adjust the Select Knobs when the VERSA-BELL PRO is removed from the Weight Tray.
- 7. Consult a physician prior to commencing an exercise program. If, at any time during exercise, you feel faint, dizzy, or experience pain, stop and consult your physician.
- 8. Always choose the workout which best fits your physical strength and flexibility level. Know your limits and train within them. Always use common sense when exercising.
- 9. Do not wear loose or dangling clothing while using the VERSA-BELL PRO.
- 10. The VERSA-BELL PRO is for consumer use only. It is not for use in public or semipublic facilities.

### This Product is Produced Exclusively by



2040 N. Alliance, Springfield, MO 65803 Customer Service Number 1 (800) 375-7520 parts@staminaproducts.com www.staminaproducts.com When calling for parts or service, please specify the following number:

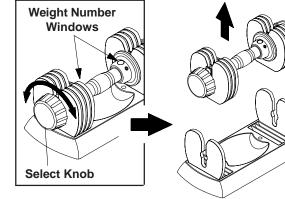
05-2155



### **OPERATIONAL INSTRUCTIONS**

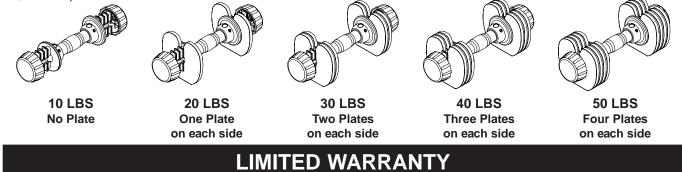
**VERSA-BELL PRO** has a internal slider system that allows the user to adjust the weights on both sides of the bar. Follow the following process to adjust and work out with your **VERSA-BELL PRO** :

- While in the Weight Tray, turn the SELECT KNOBS(10) to adjust, one turn for one Weight Plate. To increase the weight, turn the SELECT KNOBS(10) clockwise. To decrease the weight, turn the SELECT KNOBS(10) counterclockwise. The Weight Number Windows at each end of the hand grip display the amount of weight selected on each end of the VERSA-BELL PRO.
- Lift the VERSA-BELL PRO approximately 6 inches from the Weight Tray and check the Weight Plates.
  CAUTION: Never adjust the SELECT KNOBS(10) when the VERSA-BELL PRO is removed from the Weight Tray.



3. Start to work out if the Weight Plates are secure.

We recommend that you keep the **VERSA-BELL PRO** balanced as closely as possible. For example, if three weights are used, use two on one side and one on the other side. The illustrations below show the proper setup for 10, 20, 30, 40, and 50 pounds.



This product is warranted to be free from defects in material and workmanship and to be in perfect working order at the time of purchase. This warranty applies to personal, family or household use. This warranty does not apply to use in athletic clubs, health clubs, spas, gymnasiums, exercise facilities, and other public or semipublic facilities.

If the product should, for any reason, become defective within 90 days of purchase, the manufacturer will replace the product once it is returned to the manufacturer. This warranty does not apply to any damage caused by accident, return transit, alteration, abuse, or misuse. There are no other warranties other than those expressly set forth herein.

Products shipped to the manufacturer must be in the original shipping carton with freight prepaid. All expenses for repairing or replacing the product, including the cost of shipping it back to the original purchaser, will be covered by the manufacturer. This warranty gives you specific legal rights, and you may have other rights which vary from state to state.

Free Manuals Download Website <u>http://myh66.com</u> <u>http://usermanuals.us</u> <u>http://www.somanuals.com</u> <u>http://www.4manuals.cc</u> <u>http://www.4manuals.cc</u> <u>http://www.4manuals.cc</u> <u>http://www.4manuals.com</u> <u>http://www.404manual.com</u> <u>http://www.luxmanual.com</u> <u>http://aubethermostatmanual.com</u> Golf course search by state

http://golfingnear.com Email search by domain

http://emailbydomain.com Auto manuals search

http://auto.somanuals.com TV manuals search

http://tv.somanuals.com