

Power Supply

Ô

Power Supply 230V ~ 50Hz

The rating label is at the bottom of the stand. Connect the power cord into a mains power sockets. Put the radio-alarm clock on its stand. The batteries are not used when the set is powered from the mains.

Important:

• The unit carries voltage even when switched off. It is necessary to unplug the mains lead to cut power supply off. • The apparatus should not be exposed to dripping or splashing.

 $(\circ \circ)$

EN

• Never put metallic things on the stand.



Mains Connections (For UK Only)

Do NOT under any circumstances plug the severed plug into any mains socket as this could result in electric shock.

Do NOT make any connection to the terminal in the plug which is marked by the letter E or by the earth symbol \perp or coloured green and yellow.

A fuse plug must be fitted with a 3A fuse approved by ASTA or BSI to BS 1362 and

Connect the power cord into a mains power socket 230V -50Hz



fuse covers must always be securely replaced. If the unit does not work, the fuse may be blown.

RR75 Euro IB

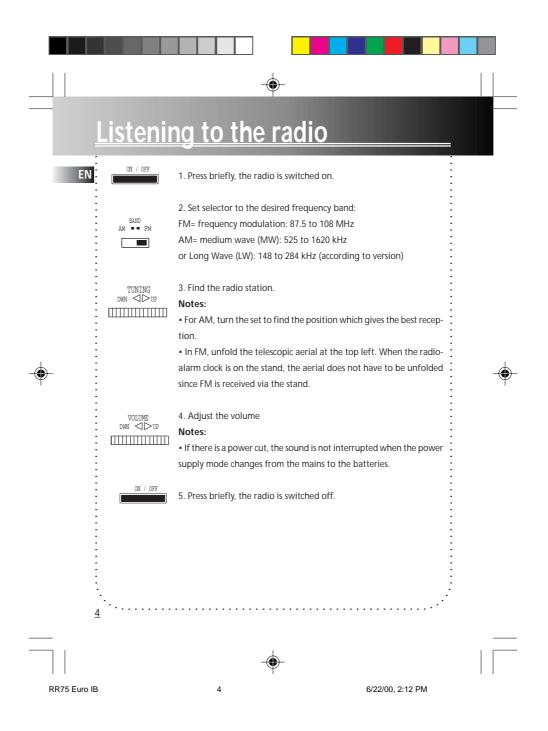
3

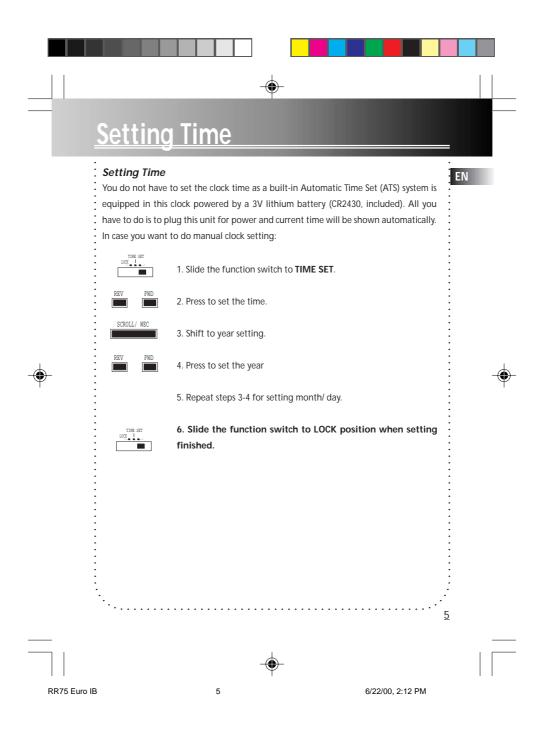
. . . .

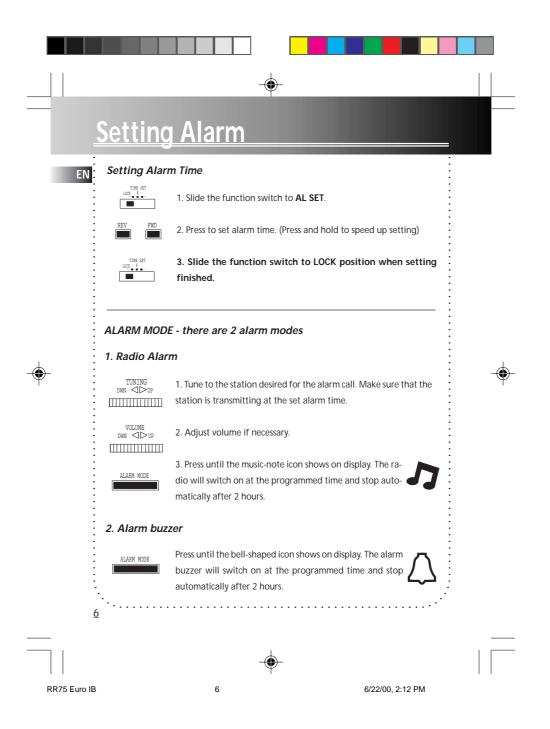
.

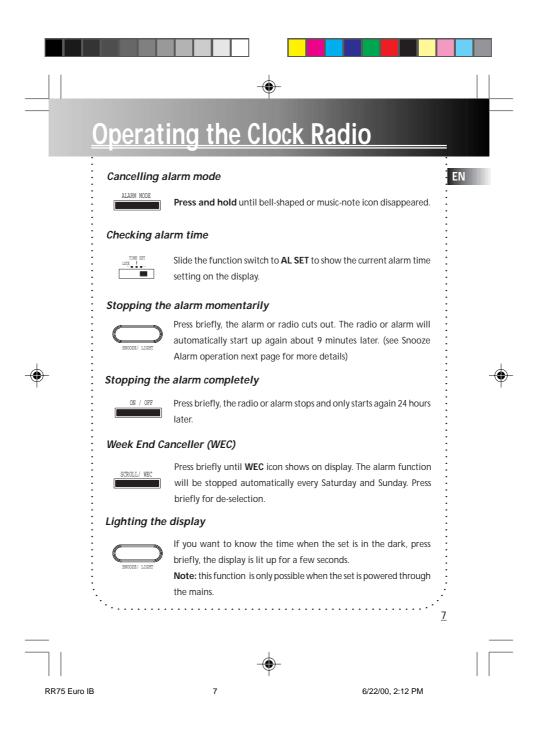
6/22/00, 2:12 PM

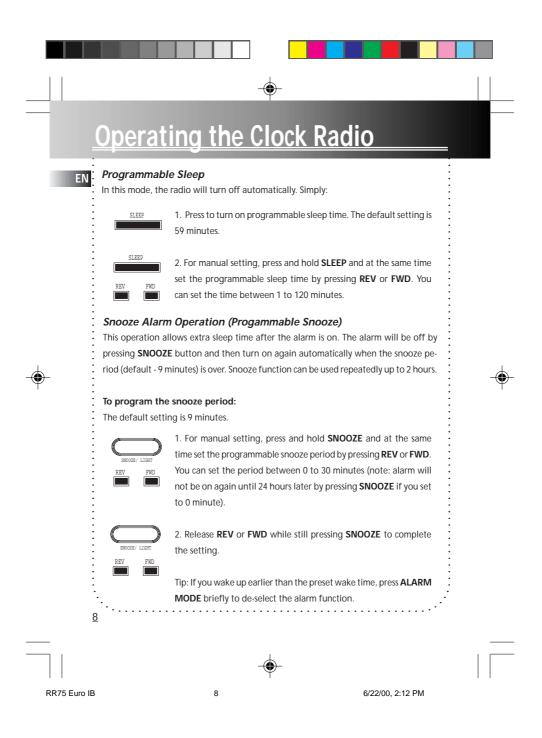
<u>3</u>

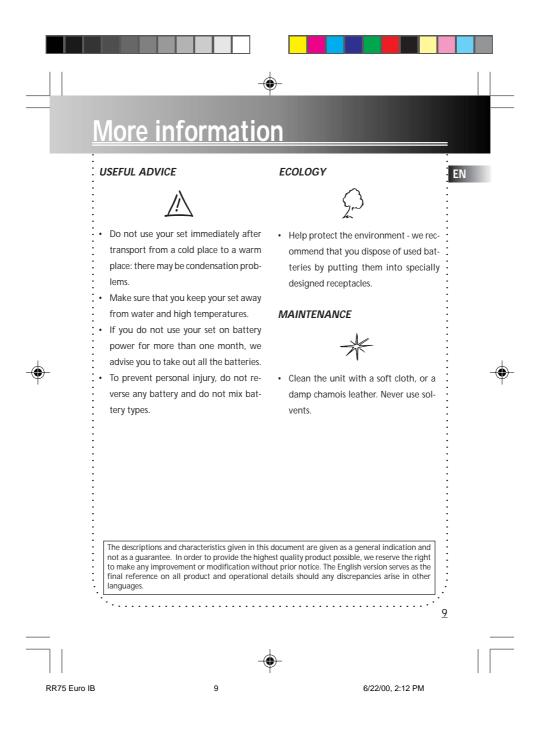












Free Manuals Download Website <u>http://myh66.com</u> <u>http://usermanuals.us</u> <u>http://www.somanuals.com</u> <u>http://www.4manuals.cc</u> <u>http://www.4manuals.cc</u> <u>http://www.4manuals.cc</u> <u>http://www.4manuals.com</u> <u>http://www.404manual.com</u> <u>http://www.luxmanual.com</u> <u>http://aubethermostatmanual.com</u> Golf course search by state

http://golfingnear.com Email search by domain

http://emailbydomain.com Auto manuals search

http://auto.somanuals.com TV manuals search

http://tv.somanuals.com