Part #: 200772A A/W#: 200773A Art size: 16" x 5.25" Fold size: 4" x 5.25" Color: 1/0 Black Paper Stock: 65lb. Finch White Opaque Vellum Cover

PARROTT[™] BERMUDA/MONTEGO HEADSET USER GUIDE

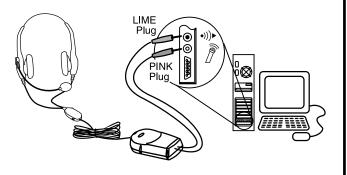




If you have headset questions, please contact: VXI Corporation Technical Support (800) 742-8588 Headquarters (603) 742-2888 email parrott@vxicorp.com website www.vxicorp.com

CONNECTING YOUR HEADSET TO YOUR PC

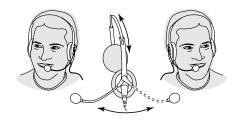
Insert the plugs as shown in the drawing. The pink plug is inserted into the microphone input (\mathbb{P}) , and the lime green plug is inserted into the line output (speaker) (->>) of the PC sound I/O port.



CHOOSING A SIDE

Fold

Determine the side of your head you would prefer to locate the microphone. Swivel the microphone boom as shown. If you wear the microphone on the left side of your face, be aware that the left and right stereo channels will be reversed.

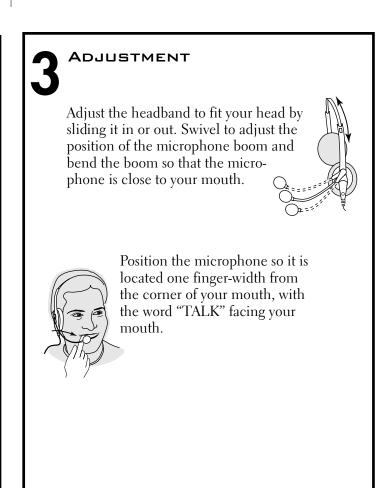


Fold

Fold

Fold

| Fold



Fold

| Fold

Fold

QUICK-DISCONNECT Freedom Feature

The quick-disconnect freedom feature allows you complete freedom to move around while still wearing the headset. Just press the rubberized tab on the connector and pull it out of the pendant. To reconnect, snap the connector back into the pendant.

> The Quick-Disconnect -Volume control pendant provides a volume control for the earphone(s), and a push on/push off microphone mute button. To adjust the volume, rotate the volume control

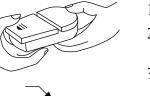
knob to a comfortable listening level. To mute the microphone, push the button in. Push again to activate the microphone. The button must be out to activate the microphone.

∎ PARROTT TRANSLATOR™

The VXI Parrott Translator[™] provides universal compatibility between your headset and any soundcard.

Adding two AA batteries to the Translator may improve your headset performance. To determine whether you need batteries with your particular sound card, press the button on the top of the Translator:

LED ON Batteries not needed LED OFF Add two (2) AA batteries



To install or change the batteries:

- 1. Turn the Translator over so the bottom is facing you.
- 2. Push the cover in the direction of the embossed arrow and ribs to slide the cover off.
- 3. Install two AA batteries. Slide the cover back on in the opposite direction.
- 4. The batteries should be replaced once a year.

To test the batteries for replacement, press the button on top of the Translator:

LED ON Batteries OK, check in three months LED OFF Replace batteries

Fold



| Fold

VXI LIMITED WARRANTY

- If any VXI headset or amplifier fails to work for any reason during the first two years from the date of purchase as shown by the purchaser's warranty registration, VXI will repair or replace the headset or amplifier, at its election, free of charge. Without warranty registration, the warranty period begins on the date of manufacture. All products returned to VXI after the two-year warranty period will be repaired as "out of warranty" products, and purchaser will be billed for such repairs pursuant to the Out-of-Warranty Repair provisions set forth below.
- The obligations of VXI under this warranty shall be limited to repair or replacement (at our option) of any part returned, freight pre-paid to VXI.

Returned products require a Return Authorization that may be requested from VXI at 800-742-8588 or www.vxicorp.com.

 THIS LIMITED WARRANTY IS IN LIEU OF ALL OTHER WARRANTIES, EXPRESS OR IMPLIED, INCLUDING THE IMPLIED WARRANTIES OF MERCHANTABILITY AND FITNESS FOR A PARTICULAR PURPOSE.

Some jurisdictions do not permit the exclusion of implied warranties and the foregoing exclusions may not apply to you.

- 4. In no event shall VXI be responsible for any other damages whatsoever including direct, indirect, special, incidental, consequential or otherwise for breach of this or any other warranty, express or implied.
- Products returned to VXI for Warranty and Out-of-Warranty repairs, freight prepaid and with proper Returned Authorizations, will be return shipped to the customer at VXI's expense within five (5) days of VXI's receipt of payment.

OUT-OF-WARRANTY REPAIRS

VXI will repair out-of-warranty headsets or amplifiers for a charge of \$22.50 each (or such other charge as may be applicable as of the date of receipt by VXI). See return details above. Out-of-warranty repairs are warranted to be free from defects in material and workmanship for ninety (90) days.

P/N 200772A ©2000 VXI CORPORATION

Fold

Free Manuals Download Website <u>http://myh66.com</u> <u>http://usermanuals.us</u> <u>http://www.somanuals.com</u> <u>http://www.4manuals.cc</u> <u>http://www.4manuals.cc</u> <u>http://www.4manuals.cc</u> <u>http://www.4manuals.com</u> <u>http://www.404manual.com</u> <u>http://www.luxmanual.com</u> <u>http://aubethermostatmanual.com</u> Golf course search by state

http://golfingnear.com Email search by domain

http://emailbydomain.com Auto manuals search

http://auto.somanuals.com TV manuals search

http://tv.somanuals.com