Model Specified: CSI Section 11400

# Shallow Depth Hinged Glass Door Reach-In Refrigerators/Self-Contained



INTELA-TRAUL® Equipped!



Model RHT126WUT-HHG

(shown with optional fluorescent lights & casters)

## One & Two Section Models, 26" Deep



1-Section Full Length Door Model
2-Section Full Length Door Model
1-Section Half Length Door Model
2-Section Half Length Door Model
AHT126WUT-HHG
AHT126WUT-HHG



SERIES

tainless Exterio

Stainless Exterior, Anodized Aluminum Interior

The R & A Series represent Traulsen's Top-of-the-Line product offering. These 26" Deep reach-in refrigerator models are equipped with hinged glass doors in order to maximize product visibility. Each is supplied standard with such high quality features as balanced refrigeration systems, microprocessor controls, communications ability and stainless steel exteriors. Additionally, they offer the widest range of optional accessories to choose from, and can be specified for use with many different applications, including: Foodservice, Correctional, Institutional, Export, etc.

# **Standard Product Features**

- · R-Series: Stainless Steel Exterior & Interior
- · A-Series: Stainless Steel Exterior/Anodized Aluminum Interior
- INTELA-TRAUL® Microprocessor Control System
- Balanced, Self-Contained Refrigeration System Using R-134a
- Scroll Blower Type Evaporator Fan
- Biased Return Air Duct
- · Full or Half Length Hinged Glass Doors With Locks
- Self-Closing Doors With Stay Open Feature At 120 Degrees
- · Guaranteed For Life Cam-Lift Hinges
- Stainless Steel Vertical Door Handle(s)
- Standard Door Hinging: 126W = Right, 226W = Left/Right, (other hingings available)
- · Incandescent Lights With Exterior Switch
- Stainless Steel Breaker Caps
- Three Chrome Plated Adjustable Shelves Per Section, Supported On Shelf Pins (installed at the factory)
- Automatic Non-Electric Condensate Evaporator
- Magnetic Snap-In Door Gaskets
- Controllable Anti-Condensate Door Perimeter Heaters
- Thermostatic Expansion Valve Metering Device
- · Stainless Steel One-Piece Louver Assembly
- 9' Cord & Plug Attached
- Set of Four (4) 6" High Adjustable Stainless Steel Legs
- · One Year Parts And Labor Warranty
- Two Year Control Warranty (parts and labor)
- Five Year Compressor Warranty

# **Options & Accessories**

- Stainless Steel Finished Back With Rear Louvers
- · Fluorescent Lights
- Re-Hinging Feature For Door(s)
- · Additional Chrome Plated Shelves
- Export 220/50/1 Voltage
- 208/115/60/1 Voltage In Lieu Of Standard 115/60/1
- · Stainless Steel Shelves In Lieu of Standard Chrome Plated
- Kool Klad Exterior Laminate Decor
- Set of Four (4) 6" High Casters In Lieu of Legs
- Set of Four (4) 4-5/8" High Casters In Lieu of Legs
- 4-1/2" High Stainless Steel Base In Lieu of Legs
- 6" High Stainless Steel Kickplate (for use with standard legs)
- Remote Applications (see spec sheet 12-2 for more details)
- Two Year Service/Labor Warranty Available

NOTE: Full load amps and plug style may vary depending on electrical options chosen and condensing unit employed.





Listed by Underwriters Laboratories Inc., to U.S. and Canadian safety standards and Listed by NSF International.

	Approvai:			
II SEN				



TRAULSEN 4401 BLUE MOUND RD. PHONE 1 (800) 825-8220 Website: www.traulsen.com

FT. WORTH, TX 76106 FAX-MKTG. 1 (817) 624-4302 SECTION 11-5 **Project** Quantity Item # Model Specified: CSI Section 11400

# **Specifications**

### Construction, Hardware and Insulation

Cabinet exterior front, one piece sides and louver assembly are constructed of 20 gauge stainless steel with #4 finish. Cabinet interior is constructed of stainless steel (anodized aluminum in the A-Series). The exterior cabinet top, back and bottom are constructed of heavy gauge aluminized steel. A set of four (4) adjustable 6" high stainless steel legs are included.

Doors are equipped with removable plug cylinder locks and guaranteed for life camlift, gravity action, self-closing metal, glide hinges with stay open feature at 120 degrees. An external switch is provided to activate the interior incandescent lighting.

Easily removable for cleaning, vinyl magnetic door gasket assures tight door seal. Anti condensate heaters are located behind each door opening.

The cabinet is insulated with an average of 2" thick high density, non-CFC, foamed in place polyurethane

DIMENSIONAL DATA	R/AHT126WUT	R/AHT226WUT		
Net capacity cu. ft.	19.1 (541 cu l)	40.8 (1156 cu l)		
Length - overall in.	29% (75.9 cm)	58 (147.3 cm)		
Depth - overall in.	29 (73.6 cm)	29 (73.6 cm)		
Depth - less handle in.				
Depth - over body in.	26 (66.0 cm)	26 (66.0 cm)		
Depth - door open 90° in.	57 <sup>11</sup> / <sub>16</sub> (146.5 cm)	57 <sup>11</sup> / <sub>16</sub> (146.5 cm)		
Clear door width in.	21½ (54.6 cm)	21½ (54.6 cm)		
Clear half-door height in.	27½ (69.9 cm)	27½ (69.9 cm)		
Clear full-door height in.	575% (146.3 cm)	57% (146.3 cm)		
Height - overall on 6" legs	83 <sup>1</sup> / <sub>4</sub> (211.5 cm)	83 <sup>1</sup> / <sub>4</sub> (211.5 cm)		
No. Standard Shelves	3	6		
Shelf area sq. ft.1	14.6 (1.35 sq m)	29.2 (2.71 sq m)		
RHT Net Wt. lbs.	345 (156 kg)	550 (249 kg)		
AHT Net Wt. lbs.	305 (138 kg)	480 (218 kg)		
ELECTRICAL DATA				
Voltage	115/60/1	115/60/1		
Feed wires with Ground	3	3		
Full load amperes <sup>2</sup>	8.0	10.3		
Full load amperes <sup>3</sup>	9.0 (2 lamps)	12.2 (3 lamps)		
REFRIGERATION DATA				
Refrigerant	R-134a	R-134a		
BTU/HR H.P.⁴	2220 (1/3 HP)	4200 (½ HP)		

## NOTES

NOTE: Figures in parentheses reflect metric equivalents

- Area of standard shelf compliment only, does not include storage area of additional shelves or available
- Amp figure shown as supplied with standard incandescent lighting.
- Amp figure shown as supplied with optional fluorescent lighting, note that 2-section models will be supplied with a NEMA 5-20P plug as a result.
- Based on a 90 degree F ambient and 20 degree F evaporator.
  For approximate remote weights deduct 40 lbs. from respective net or gross weight. For other information on remote models, please refer to spec sheet 12-2.

## Refrigeration System

A top mounted, self-contained, balanced refrigeration system using R-134a refrigerant is conveniently located behind the one piece louver assembly. It features an easy to clean front facing condenser, thermostatic expansion valve, air-cooled hermetic compressor, plenum effect blower coil, large, high humidity evaporator coil located outside the food zone and a top mounted non-electric condensate evaporator. Biased return air duct protects against introduction of warm kitchen air, promoting even temperature maintenance and efficient operation. A 9' cord and plug is provided. Standard operating temperature is 34 to 38°F.

### Controller

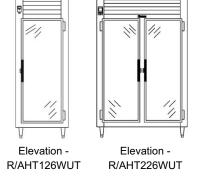
The easy to use water resistant INTELA-TRAUL® microprocessor control system is supplied standard. Unit is NAFEM Data Protocol communication (NDP) ready. Optional hardware required to be NDP compliant. Third party software required for network connection. It includes a 3-Digit LED Display, Fahrenheit or Celsius Temperature Scale Display Capability, and an RS485 data port. In addition it includes audio/visual alarms for: Hi/Lo Cabinet Temperature, Door Open, Clean Condenser, Evaporator Coil and Discharge Line Sensor Failures, and Power Supply Interruption.

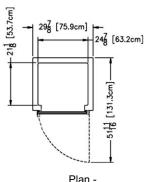
#### Interior

Standard interior arrangements include three (3) chrome plated wire shelves per section, mounted on shelf pins. Shelves are full-width, and do not have any large gaps between them requiring the use of "bridge" or "junior shelves." Recommended load limit per shelf should not exceed 225 lbs. Both standard and optional interior arrangements are completely installed at the factory.

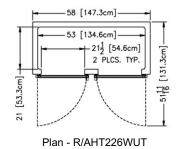
#### Warranties

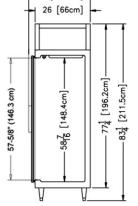
Both a one year parts and labor warranty and a five year compressor warranty (selfcontained models only) are provided standard. An optional 2<sup>nd</sup> year extended parts and labor warranty is also available. In addition the INTELA-TRAUL® control is warranted by a two year parts and labor warranty.





R/AHT126WUT





Section - All Models

29 [73.6cm]

**Equipped With One** NEMA 5-15P Plug



2 Section Fluorescent Light Models Are Equipped With One **NEMA 5-20P Plug** 

NOTE: When ordering please specify: Voltage, Hinging, Door Size, Options and any additional warranties

Continued product development may necessitate specification changes without notice. Part No. TR35830 (revised 1/07)

**SECTION** 11-5

**TRAULSEN** 4401 BLUE MOUND RD. PHONE 1 (800) 825-8220 Website: www.traulsen.com

FT. WORTH, TX 76106 FAX-MKTG. 1 (817) 624-4302



Free Manuals Download Website

http://myh66.com

http://usermanuals.us

http://www.somanuals.com

http://www.4manuals.cc

http://www.manual-lib.com

http://www.404manual.com

http://www.luxmanual.com

http://aubethermostatmanual.com

Golf course search by state

http://golfingnear.com

Email search by domain

http://emailbydomain.com

Auto manuals search

http://auto.somanuals.com

TV manuals search

http://tv.somanuals.com