

### 30"W. Ultra-Premium T-Series/E-Series Gas Grill



### Standard Features & Accessories

### All models include

- Commercial styling and construction
   Built from thick sheets of rugged,
  - heavy-duty stainless steel
  - Double wall construction insulates hood to help keep heat inside and provides for a cooler sidewall
  - Hood is slightly slanted to prevent water from accumulating on top of grill, and provides a sleek style that is synonymous with the Viking name
  - No exposed rotisserie slot to take away from strength of sidewall or allow heat to escape
  - All models can be built into any type of enclosure without the need of an insulated jacket – a Viking exclusive
  - Stainless steel landing ledge with solid, welded, seamless finish
  - No assembly required
- Canopy has been designed for seamless fit and finish
- Knobs are cast metal for durability and all bezels match indoor range line
- All outdoor control panel graphics are permanently laser-etched at the factory
- Extra-deep sealed burner box keeps heat contained in burner area, allowing easier temperature maintenance
- Stainless steel flavor-generator plates catch drippings, generate smoke, minimize flare-ups, and allow for better heat control
  - Perforated design allows heat to spread quickly and evenly across entire surface

- Burner flames are visible through perforations, allowing user to visually monitor heat output and adjust to desired level
- Chrome-plated warming rack reinforced by heavy-duty rack supports – can easily be adjusted to three different positions, allowing use of additional accessory racks
- Rotisseries standard on all Ultra-Premium models; rotisserie system consists of a 15,000 BTU Gourmet-Glo™ infrared rear burner, heavy-duty rotisserie motor, stainless steel 1/2" rotisserie rods, and two rotisserie forks
  - o Infrared burner is a reliable, electronically ignited one-piece design
  - o Rotisserie rod is mounted on a ballbearing rod support that provides smooth rotating action; rod is fully enclosed within grill, a Viking exclusive feature
  - o Rotisserie motor assembly is supported by a rigid mount and is easily attached and removed from the grill for hassle-free cooking and storage
  - o No counter balance required due to heavy-duty rotisserie system
- Removable smoker box accommodates wood chips or large wood chunks
  - Hinged design allows easy operation when adding smoker chips

- 12,500 BTU burner underneath can be adjusted for maximum smoking performance
- Smoker box can be replaced with grilling grate for use of entire grill surface
- Numerical thermometer gives precise temperatures for grilling, smoking, and warming
- Easy maintenance and cleanup
  - Extra heavy-duty cooking grids are porcelain-coated to prevent food from easily sticking; virtual non-stick surface creates optimal cooking areas, while also creating an easy-to-clean surface
  - Burners are equipped with stainless steel drip guards to combat burner clog and aid grease management by channeling liquids to the drip tray, assisting in flare-up control
  - o Grease Control™ system consists of full-width removable stainless steel drip tray, and individual removable trays within main tray
    - Exclusive "trays within a tray" design channels liquids to the precise drip tray location, providing easy cleanup because liquids are contained
  - Stainless steel ball-bearing rollers provide smooth opening of drip tray, while roller stops prevent tray from falling out

# **Model Options**



VGBQ300-2RT1 Ultra-Premium T-Series Two-Burner Grill

#### **FINISH DETAILS**

- Stainless Steel (SS)
- o Porcelain-coated cooking grids and black knobs.



VGBQ300-2RE1 Ultra-Premium E-Series Two-Burner Grill

 Brass Trim Option (BR)—nameplate, handle/brackets, and knob bezels.
 Brass components have a durable protective coating for maintenancefree normal use.



VGIQ300-2RT1 Ultra-Premium T-Series Two-Burner Grill w/TruSear

#### ORDERING INSTRUCTIONS

You must specify fuel type ("N" or "L") following model number (VGBQ3002T1**N**SS). If ordering optional brass trim, specify code at end (VGBQ3002T1NSS**BR**).





# 30"W. Ultra-Premium T-Series/E-Series Gas Grill



### Standard Features & Accessories

### All models include

### VGBQ300 model

• 30"W. w/two grill areas – 3.9 sq. ft. (563 sq. in.)

### VGIQ300 model

- TruSear™ infrared burner
- o Located in far left grill burner position
- o Constructed of heavy-duty inconel stainless steel
- o 30,000 BTU high, 17,500 BTU low
- Intense searing heat caramelizes the outside of food, locking in the food's natural juices and flavors
- Drippings from food are vaporized from intense heat of TruSear burner, generating flavor and preventing flare-ups
- o Reduced cooking times due to short preheat time and intense infrared heat

#### T-Series only

- Push-button electronic ignition powered by a 9-volt battery provides a positive, consistent, and continuous spark for easy grill lighting
- 25,000 BTU stainless steel grill burners produce intense heat across entire grilling surface

### **E-Series only**

- EasyLift™ Canopy
  - Built into canopy and hidden from view, provides weight counterbalance when opening and closing canopy for very smooth and easy operation
- Push and turn 120-volt electric ignition system provides a positive, consistent, and continuous spark for easy grill lighting

- Control Panel Illumination
  - Dedicated LED lighting above every control knob accentuates grill face and improves nighttime visibility
- Power Porcelain<sup>™</sup> Cast Iron Grates
  - o Provide improved heating characteristics – cast iron heats up faster and retains heat longer than any other metal
  - The exclusive new design discourages flare-ups and improves cleanability
- Industry High 29,000 BTU Stainless
   Steel U-Shaped Burner constructed from thick stainless with reconfigured burner ports for improved heat coverage
   Automatic re-ignition system
- Halogen lighting mounted on the inside of canopy provides ample lighting for nighttime grilling

# **Model Options**

FINISH DETAILS

• Stainless Steel (SS)

black knobs.



VGBQ300-2RT1 Ultra-Premium T-Series Two-Burner Grill

o Porcelain-coated cooking grids and

VGBQ300-2RE1 Ultra-Premium E-Series Two-Burner Grill

 Brass Trim Option (BR)—nameplate, handle/brackets, and knob bezels.
 Brass components have a durable protective coating for maintenancefree normal use.



VGIQ300-2RT1
Ultra-Premium T-Series
Two-Burner Grill w/TruSear

#### ORDERING INSTRUCTIONS

You must specify fuel type ("N" or "L") following model number (VGBQ3002T1NSS). If ordering optional brass trim, specify code at end (VGBQ3002T1NSSBR).





# 30"W. Ultra-Premium T-Series/E-Series Gas Grill



Please see
Installation Notes
and Accessories for
important
information,
including fuel
conversion kit, cart,
and side burners.



VGBQ T-Series grills are Star-K certified for use on the Jewish Sabbath or Jewish holidays. (VGIQ grills are NOT Star-K certified.)

# **Dimensions & Specifications**

### **PRODUCT DIMENSIONS**



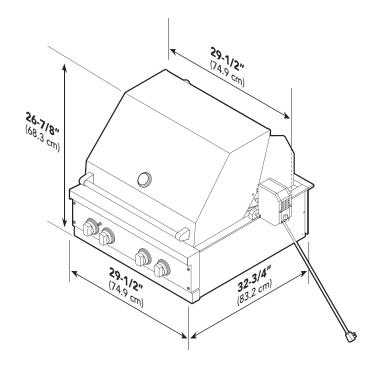
VGBQ300-2RT1 Ultra-Premium T-Series Two-Burner Grill



VGBQ300-2RE1 Ultra-Premium E-Series Two-Burner Grill



VGIQ300-2RT1 Ultra-Premium T-Series Two-Burner Grill w/TruSear



	VGBQ300-2RT/E1	VGIQ300-2RT1
Overall width	29-1/2" (74.	9 cm)
Overall height—hood closed	26-7/8" (68.:	3 cm)
With hood fully open	33-3/16" (84	.3 cm)
Overall depth—from front of knobs	32-3/4" (83.	2 cm)
Approx. ship wt. lbs. (kg)	325 (147.	.5)



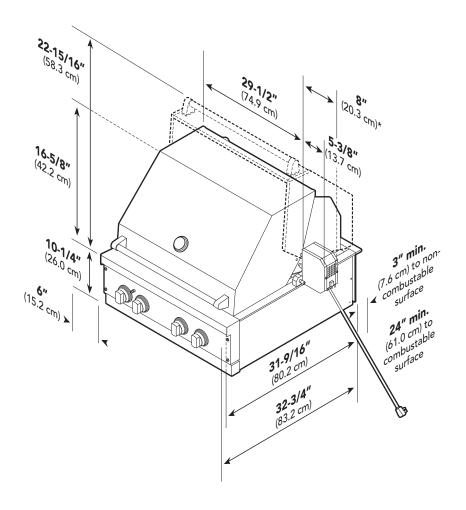


## 30"W. Ultra-Premium T-Series/E-Series Gas Grill



# **Dimensions & Specifications**

**CLEARANCE DIMENSIONS & HOOD SWING** 



# Minimum clearances from adjacent combustible construction

- 1. Maintain a min. of 6" (15.2 cm) from the sides, or a min. of 8" (20.3 cm) from the right side if there is a rotisserie motor, and a min. of 24" (61.0 cm) from the back above the cooking surface to adjacent vertical combustible construction. Do not place grill under unprotected combustible construction.
- 2. Maintain a min. of 3" (7.6 cm) clearance from the back of the grill with a canopy and a min. of 6" (15.2 cm) from the back of the grill without a canopy to non-combustible construction to allow the lid to open fully and for proper ventilation. (The grill exhausts combustion products and cooking greases to the back.)
- Never place the grill where the exhaust is directed at a window, less than 2' (61.0 cm) to combustible material, or any surface that is difficult to clean. Allow at least 6" side clearance to non-combustible construction above the cooking surface for counter space. If using the rotisserie option, the space is essential for motor and skewer clearance. The grill can be placed directly adjacent to combustible and/or non-combustible construction below the cooking surface.
- 3. When determining a suitable location for the grill, take into account exposure to wind, proximity to traffic paths, and keeping gas supply lines as short as possible. Place the grill only in a well-ventilated area. Never place the

- grill in a building, garage, breezeway, shed, or other fully enclosed areas. During heavy use, the grill will produce a lot of smoke; ensure you have adequate room for smoke to dissipate.
- 4. If using a rear wall, place the electrical service on the right-hand side for the rotisserie motor.

**IMPORTANT:** Gas fittings, regulator, and installer-supplied shut-off valve must be easily accessible.





# 30"W. Ultra-Premium T-Series/E-Series Gas Grill



# **Installation Requirements**

#### **ACCESS REQUIREMENTS & SITE PREPARATION**



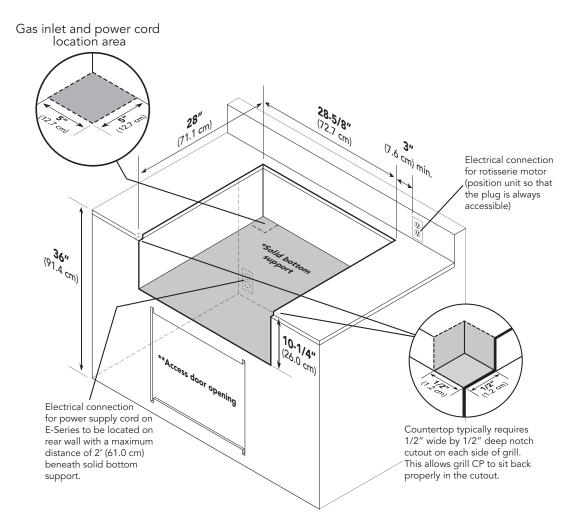
VGBQ300-2RT1 Ultra-Premium T-Series Two-Burner Grill



VGBQ300-2RE1 Ultra-Premium E-Series Two-Burner Grill



VGIQ300-2RT1 Ultra-Premium T-Series Two-Burner Grill w/TruSear



<sup>\*</sup>Cabinet Cutout must have a solid bottom to support the full weight of the unit.

<sup>\*\*</sup>Access Doors sold seperately

All models		
Cutout width	28-5/8" (72.7 cm)	
Cutout height	10-1/4" (26.0 cm)	
Cutout depth	28" (71.1 cm)	





# 30"W. Ultra-Premium T-Series/E-Series Gas Grill



# **Installation Requirements**



VGBQ300-2RT1 Ultra-Premium T-Series Two-Burner Grill



VGBQ300-2RE1 Ultra-Premium E-Series Two-Burner Grill



VGIQ300-2RT1 Ultra-Premium T-Series Two-Burner Grill w/TruSear

# UTILITY REQUIREMENTS



#### GAS

### Fixed piping installations

- Check with local gas utility company or with local codes for instructions on installing gas supply lines. All gas connections should be made by a competent technician and in accordance with local codes and or ordinances. In the absence of codes, the installation must comply with the National Fuel Gas Code ANSI Z223.1.
- An installer-supplied gas shutoff valve must be installed in an easily accessible location.
   All installer-supplied parts must conform to local codes.
- Must be isolated from the gas supply piping system by closing its individual manual shut-off valve during any pressure testing of that system at test pressures equal to or less than 1/2 psi (3.5 kPa).

### Natural gas models

- Water column pressure
  - o Operating pressure—4.0" WCP
- o Supply pressure of 6" 10"
- o If incoming pressure exceeds 10" WCP, a step-down regulator is required.
- Accepts standard residential 1/2" (1.3 cm) ID gas service line; 1/2" (1.3 cm) NPT male with 7/8" (2.2 cm) flare adapter.

o If using a Viking GSH12 flexible hose, remove the 1/2" (1.3 cm) flare adapter and attach hose to the 7/8" (2.2 cm) male flare on the regulator assembly.

#### LP/propane models

- Water column pressure
- o Operating pressure— 10" WCP
- o Supply pressure of 11" 14" WCP (for fixed piping installations)
- o If incoming pressure exceeds 14" WCP, a step-down regulator is required.
- Accepts standard residential 1/2" (1.3 cm) ID gas service line; 1/2" (1.3 cm) NPT male with 3/8" (0.95) flare adapter.

### LP/propane tank installations

- Water column pressure o Operating pressure— 10" WCP
- Includes high-capacity hose/regulator assembly for connection to a standard 5gal./20-lb. (approx. 12" diameter/18"H.) LP/propane gas cylinder equipped with a Type 1, QCC-1 connector
  - o The cylinder connection device must be compatible with the Type 1, QCC-1 connector on the outdoor cooking appliance.
  - o The cylinder must be provided with a shut-off valve terminating in an LP/propane

- gas supply cylinder valve outlet specified.
- The cylinder supply system must be arranged for vapor withdrawal and provided with a listed OPD (overfilling prevention device).



#### **ELECTRICAL**

- T-Series models
  - o 9-volt DC battery for electronic ignition
- o Rotisserie motor max. amp usage—6.0
- E-Series models
- o 3' (91.4 cm) power cord supply cord with 3-prong grounded plug attached to grill
  - 120 VAC/60 Hz
- o Grill max. amp usage
- VGBQ300—2.1
- o 2' (61.0 cm) power cord supply cord with 3-prong grounded plug attached to rotisserie motor.
  - 120 VAC/60 Hz
- o Rotisserie motor max. amp usage—6.0



### **PLUMBING**

Not applicable

### VGBQ300-2RT/E1

### VGIQ300-2RT1

Surface burner rating

Standard SS grill burners (each)

25,000 BTU (7.3 kW) Nat./22,500 BTU (6.5 kW) LP (T-Series) 29,000 BTU (7.3 kW) Nat./28,000 BTU (6.5 kW) LP (E-Series)

Smoker burner (split standard)

Gourmet-Glo™ rotisserie burner

12,500 BTU (3.7 kW) Nat./ 10,500 BTU (3.1 kW) LP

15,000 BTU (4.4 kW) Nat./ 13,500 BTU (4.0 kW) LP

15,000 BTU (4.4 kW) Nat./ 13,500 BTU (4.0 kW) LP 30,000 BTU (8.8 kW) Nat./LP

TruSear infrared burner

**IKING** 



# 30"W. Ultra-Premium T-Series/E-Series Gas Grill



# ☼ Installation Notes & Accessories

### **Portable Grill Carts**

• See individual product pages for more information and additional specifications.

Model	Description	Approx. ship wt. lbs. (kg)
BQC030T3-SS	Premium portable cart (for 30"W. grill)	165 (74.8)
BQC300T3-SS	Ultra-Premium portable cart (for 30"W. grill)	165 (74.8)

### Stainless Steel Cabinetry-Grill Bases

- Stainless Steel (SS)
- Must be installed with locally supplied countertop
- See individual product pages (storage section) for more information and additional specifications.

Model	Description	Approx. ship wt. lbs. (kg)
VQBO3021	Grill base (for 30"W. grill)	186 (84.4)
VQWO3010	Grill base w/warming drawer access (for 30"W. grill & 30"W. warming drawer)	174 (77.6)

### **Gas Conversion Kits**

- For field conversions
- Conversions should be performed only by an authorized technician
- Kit includes all hardware necessary for conversion

Model	Description	Approx. ship wt. lbs. (kg)
TNK-VGBQ	Conversion kit—LP/propane to natural	3 (1.2)
TNK-VGIQ	Conversion kit—LP/propane to natural (for TruSear grill)	3 (1.2)
TLPK-VGBQ	Conversion kit—natural to LP/propane	3 (1.2)
TLPK-VGIQ	Conversion kit—natural to LP/propane (for TruSear grill)	3 (1.2)

### 12' Natural Gas Supply Hose & Quick Disconnect Assembly

- For use with natural gas fuel supply
- For outdoor use only with portable appliances that may be moved for convenience of operation
- Valve in the socket automatically allows full gas flow when the plug is connected, and prevents gas flow when the plug
  is disconnected
- Kit includes quick disconnect socket with female pipe threads, plug/hose assembly, and adapter to mate with female fitting on the grill (remove for mating hose to male fittings)

Model	Description	Approx. ship wt. lbs. (kg)
GSH12	Supply hose/disconnect assembly	3 (1.4)

### **Vinyl Covers**

• Sturdy, reinforced vinyl exterior; felt-lined interior for protection

Model	Description	Approx. ship wt. lbs. (kg)
CV30T-BI	Cover for 30"W. built-in grill	5 (2.3)
CV30T-C	Cover for 30"W. grill & cart	8 (3.6)



# 30"W. Ultra-Premium T-Series/E-Series Gas Grill



## Installation Notes & Accessories

### **Grill Lights**

- Light fits all Ultra-Premium grills
- Heavy-duty construction
- Anodized brushed aluminum handle and visor
- 12-volt, 20-watt lamp with 8' electrical cord
- 22" flexible gooseneck with heat-sealed vinyl protective cover
- Unique Viking design allows light to mount securely to rotisserie motor and to be removed quickly for storage

Model	Description	Approx. ship wt. lbs. (kg)
VQL	Grill light	5 (2.3)

#### SS Grill Grates

• Heavy-duty 3/8"- thick stainless steel

Model	Description	Approx. ship wt. lbs. (kg)
SS2TG	Grill grate set for 30"W. grill	21 (9.5)

### **Warming Rack**

- All grills can accommodate up to three racks (one rack included with all grills)
- Chrome-plated
- Rack provides additional cooking/warming space
- Single rack

Model	Description	Approx. ship wt. lbs. (kg)
WR2TSS	Warming rack for 30"W. grill	5 (2.3)

#### **Rotisserie Basket**

- $\bullet$  For use with Gourmet-Glo  $^{\text{TM}}$  rotisserie units
- Heavy-duty stainless steel construction
- Adjustable meat clamps
- Basket allows you to cook different size/shape items without needing to wire, tie, or spear
- Limited lifetime warranty
- Single basket

Model	Description	Approx. ship wt. lbs. (kg)
BQRB306T	6"W. rotisserie basket (for 30"W. grill)	6 (2.7)

### **Compliance Information**





### **WARRANTY SUMMARY\***

- One-year full warranty—complete product
- Lifetime limited warranty—rust through on all stainless steel components, including burners and porcelain grill grates
- Five-year limited warranty—grill burner assemblies, infrared rotisserie burner (on Ultra-Premium model), and porcelain grill grates (under normal household use)
- Ninety-day limited warranty—cosmetic parts such as glass, painted, and decorative items

<sup>\*</sup> For complete warranty see Use & Care Guide. Warranty valid on Viking products shipped within the United States and Canada.



Free Manuals Download Website

http://myh66.com

http://usermanuals.us

http://www.somanuals.com

http://www.4manuals.cc

http://www.manual-lib.com

http://www.404manual.com

http://www.luxmanual.com

http://aubethermostatmanual.com

Golf course search by state

http://golfingnear.com

Email search by domain

http://emailbydomain.com

Auto manuals search

http://auto.somanuals.com

TV manuals search

http://tv.somanuals.com