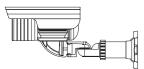
## Night Vision Camera



VBC-800PI30-WC VBC-800NI30-WC

**User Guide** 

# VISTA Honeywell

### 1. Features

- The camera adopt 1/3" SUPER HAD II CCD and advanced Digital Signal Processor (DSP) technology, Enhances picture quality greatly to a horizontal resolution of 540TVL, provides clearer and more vivid image.
- Integrates vari-focal lens allows for versatile utilization.
- The camera provides automatic mode change over by sensing day or night conditions. It can change color mode in the day condition to optimal color and B/W mode in night condition for clear identification. (Only the IR Cut filter removal Day/Night Camera)
- Integrated efficient powerful IR LED array can capture high-resolution picture even in complete darkness. Night view distance up to 25~30m.
- Light control design. Auto light detection for IR LED switch control and constant current; It is reported on light stability.
- Exquisite design for circuit and structure. incarnates high technology.
- Aluminum structure, all-sealed water proof body.
- Outdoor sunshield housing available.

NIGHT VISION CAMERA

## 2. Caution

- Do not disassemble or modify the camera to avoid possible fire, electric shock or other hazard Please refer repairs or service to a qualified service technician.
- Take care when installing the camera. Avoid scratching the front glass window.
- Avoid Shock, Vibration. Do not install the camera on an unstable surface. It can be damaged by improper use or storage.
- Never point the camera towards direct sunlight or other sources of bright light in order to avoid a dimmer image due to too much backlighting or causing smear.
- Use the camera within the published temperature, humidity, and electrical ranges.
- Provide ample slack in the video and power cables once the camera is installed in its final position.
- Request for service by a qualified technician if the camera malfunctions or generates excessive amounts of heat.

NIGHT VISION CAMERA

#### 3. Accessories list

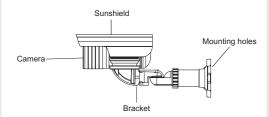
Unpack the camera carefully and make sure that all accessories are included for the installation.

No.	Items	Quantity
1	Camera	1 PCS
2	Sunshield	1 PCS
3	Instruction	1 PCS
4	Screws	1 Bag

If any parts are missing, please contact your distributor for assistance.

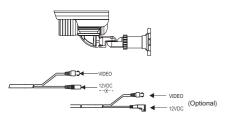
NIGHT VISION CAMERA

## 4. Parts description



# 5. Installation

- 1. Fix the mounting bracket to the wall as below
- 2. Connect the camera with DC12V adapter(-+) and video output connector, power up and a video picture will be seen at the monitor.



## 6. Adjustment

Adjust varifocal lens according to the application. When adjusting, the lens should be dismantled carefully by professional installer.

- 1. Screw off the camera's back cover .(Figure 1)
- 2. Use a right-angled screwdriver to insert the View Angle or Focus adjustment groove, and adjust the View Angle or Focus respectively to get a fine image effect. (Figure 2)
- 3. After adjustment finished, gyre the back cover, and cover the sunshield on the camera. (Figure 3)

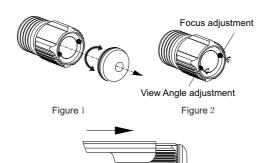


Figure 3

#### 7. Specifications

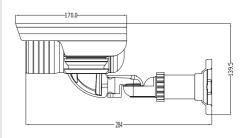
Model	VBC-800Pl30-WC	VBC-800Nl30-WC	
Image Sensor	1/3" SUPER HAD II CCD		
Signal System	PAL	NTSC	
Effective Pixels	752(H)x582(V)	768(H)x494(V)	
Resolution	540TV Lines(Color), 600TV Lines(B/W)		
Minimum Illumination	0.1Lux/F1.2(IR LED OFF), 0Lux (IR LED On)		
Shutter Speed	1/50-1/100,000SEC	1/60-1/100,000SEC	
S/N Ratio	More Than 50dB		
White Balance	Automatic		
AGC/BLC	Automatic		
Gamma Correction	0.45		
Sync Model	INT		
Lens	Varifocal lens, f=4-9mm		
RLED	Wave Length 850nm, x 36pcs IR LED		
IR Beam Distance	Beam Distance 25~30m		
IR LED Drive	On: 1~3Lux; Off: 5~6Lux		
Video output	1.0Vp-p, 750mh, Sync Negative Polarity		
Power Input	DC12V Regulated		
Pow er Consumption	150mA(IR LED OFF)+280mA(IR LED ON)		
Operating Temperature	-10°C $\sim$ +50°C, RH90% MAX (non-condensing)		
Body	Aluminum		
Weight	1000g		

All data and specifications subject to change without notice.

# 8. Type Number Overview

Model	VBC-800PI30-WC	VBC-800NI30-WC
Signal system	PAL/12VDC	NTSC/12VDC

## 9. Dimensions



Free Manuals Download Website

http://myh66.com

http://usermanuals.us

http://www.somanuals.com

http://www.4manuals.cc

http://www.manual-lib.com

http://www.404manual.com

http://www.luxmanual.com

http://aubethermostatmanual.com

Golf course search by state

http://golfingnear.com

Email search by domain

http://emailbydomain.com

Auto manuals search

http://auto.somanuals.com

TV manuals search

http://tv.somanuals.com