Description:

Maximize a student's ability to listen with the Personal FM System 300 RCH from Williams Sound. Personal FM systems deliver the teacher's message directly to the student's headphones by way of FM signal, eliminating background noise and other distractions. It's perfect for classrooms, job training, consultation and more. Portable, no wire, no hassle. Each PFM 300 RCH system has a range of up to 150 feet, and will operate up to 60 hours at one time. Versatile 3.5 mm jacks allow for a variety of earphone and headphone options, or equip it with a neckloop and it is compatible with most telecoil-equipped hearing aids. Each PFM 300 RCH system includes a CHG 200A drop-in style charger for charging up to (4) AA BAT 026 batteries (included).

Applications:

Classrooms • Job Consultation • Job Training • Tours • Group Meetings

PFM T32 FM Transmitter:

Dimensions:	3-5/8" L x 2-3/8" W x 7/8" H (92.1 mm x 60.3 mm x 22.2 mm)	Power ON Mute
Weight:	4.4 oz (125 g) with battery	Indicator Switch
Color:	Royal blue, shatter-resistant polypropylene	
Battery Type:	Two (2) AA 1.5 V non-rechargeable Alkaline batteries (BAT 001),	U Mute Power
	70 mA nominal current drain, 30 hours approx. life	₩ Ø Off On
	(OR) Two (2) AA 1.5 V NiMH rechargeable batteries (BAT 026), 70	
	mA nominal current drain, 20 hours per charge approx., recharges	Mic On/Off
	in 14–16 hours, uses CHG 200 or CHG 1600 Charger	Jack Switch
Operating Freq's:	Selectable, 16 channels, 72.1 – 75.9 MHz*, internal rotary switch	Т32 Тор
Stability:	± .005%, frequency synthesized, crystal reference, PLL	
Modulation:	Wide-band FM, 75 kHz pk, 75 µS pre-emphasis	
RF Output:	8000 μV/m at 30 m, max., 40 mW typical	
Freq Response:	200 to 10 kHz, + 3 dB at 1% max. THD	
Signal-to-Noise Ratio:	55 - 60 dB, with R31 or R32 Receiver	
Microphone Gain Control:	45 dB maximum, 18 dB minimum	WILLIAMS SOUND*
Transmit Antenna:	Integral with 39" microphone cord	Hearing Helper"
Microphone:	Electret type, 39" cord, 3.5 mm mono phone plug	
Controls:	On/Off switch, slide-type; Microphone Mute Switch, slide-type;	
	Compression Selector 1:1 or 2:1 with internal selectable jumper	
Mic Connector:	3.5 mm mono phone jack	
Compatible Receivers:	PPA R35, PFM R31, PFM R32	
Approvals:	FCC, Industry Canada, RoHS, WEEE	
Warranty:	5 years, parts and labor (90 days on accessories)	
Note:	FCC regulations, section 15.21, requires the user to comply with the rules	
	of transmitter operation. Any changes or modifications made by the user	
	not expressly approved for compliance may result in the loss of all privi-	
	leges and authority to operate the equipment.	
		T32 Front

T32 Front

*DISCLAIMER: FCC RULES LIMIT USE OF THIS EQUIPMENT TO AUDITORY ASSISTANCE FOR THE HANDICAPPED.

NOTE: SPECIFICATIONS SUBJECT TO CHANGE WITHOUT NOTICE!

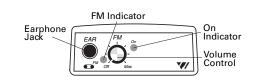
WILLIAMS SOUND® Helping People Hear

©2006, Williams Sound Corp. MCAT 040B

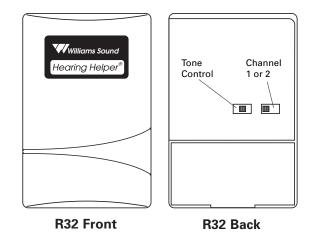
PFM R32 FM Receiver:

Dimensions:	<u>3-5/8" L x 2-3/8" W x 7/8" H (92.1 mm x 60.3 mm x 22.2 mm)</u>		
Weight:	4.6 oz (130 g) with batteries		
Color:	Royal blue, shatter-resistant polypropylene		
Battery Type:	Two (2) AA 1.5 V non-rechargeable Alkaline batteries		
	(BAT 001), 14 mA nom. current drain, 80 hours approx. life		
	(OR) Two (2) AA 1.5 V NiMH rechargeable batteries (BAT 026), 14 mA nominal current drain, 50		
	hours per charge approx., recharges in 14–16 hours, uses CHG 200 Charger		
FCC ID:	CNM R31		
Operating Freq's:	Pre-tuned, field–tuneable, 72 MHz-76 MHz*.		
	Pre-set channels are E (72.9 MHz) and G (75.7 MHz).		
FM Deviation:	Wide-band, 75 kHz, 75 μS de-emphasis		
AFC Range:	± 120 kHz		
Sensitivity:	$4 \mu\text{V}$ at 12 dB Sinad with squelch defeated,		
-	squelches at 10 μV for min. 50 dB S/N ratio		
Freq Response:	100 to 10 kHz, + 3 dB		
Signal-to-Noise Ratio:	50 dB at 10 uV		
Receive Antenna:	Integral with earphone cord		
Audio Output:	35 mW, max. at 16 Ω		
Output Connector:	3.5 mm mono phone jack		
Squelch:	Set to turn off audio under weak or no signal condition		
Carrier Detect Ind:	Red LED, turns on in the presence of a carrier		
Controls			
Volume:	Rotary, On/Off/Volume		
Tone:	3-way slide switch;		
	Lo: fĺat response (20 Hz), Mid: -3 dB at 235 Hz, Hi: -3 dB at 730 Hz		
Channel:	2-way slide switch; Ch 1: 72.9 MHz, Ch 2: 75.7 MHz		
Indicators:	On/Off and FM		
Warranty:	5 years, parts and labor (90 days on accessories)		

*DISCLAIMER: FCC RULES LIMIT USE OF THIS EQUIPMENT TO AUDITORY ASSISTANCE FOR THE HANDICAPPED.



R32 Top



NOTE: SPECIFICATIONS SUBJECT TO CHANGE WITHOUT NOTICE!

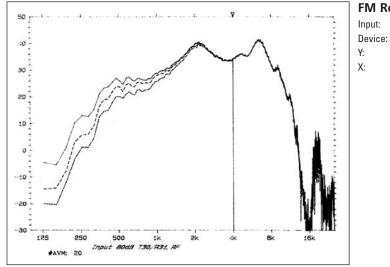
WILLIAMS SOUND® Helping People Hear

©2006, Williams Sound Corp. MCAT 040B



Acoustic Specifications:

ANSI 2.44 Test



FM Response (PFM R32)

-			
	80 dB random noise		
	KEMAR mannequin w	ith BTK 3550) Tester
	80.0 dB 80 db	Main Y:	34.1 d
	100 Hz + 8 OCT LOG	Main X:	4 kHz

ANSI S3.22–1987 Test

Hearing Helper[™] Personal FM System • Model PFM 300 RCH

FM Response (PFM R32)

Minimum Low Cut (Tone Set to Low) Max. SSPL90: HF Avg SSPL90: HF Avg Full On Gain: Reference Test Gain: Response Limit:

Total Harmonic Dist:

Medium Low Cut (Tone Set to Mid)

Max. SSPL90: HF Avg SSPL90: HF Avg Full On Gain: Reference Test Gain: Response Limit:

Total Harmonic Dist:

135.8 dB at 500 Hz 127.1 dB 37.7 dB at 60 dB in 38.1 dB 80.1 dB F1=200 Hz, F2=8 kHz 3.6 % at 500 Hz 3.9 % at 800 Hz 2.2 % at 1600 Hz 135.5 dB at 600 Hz

155.5 UB at 000 HZ			
127.1 dB			
36.8 dB at 60 dB in			
37.3 dB			
79.4 dB			
F1=200 Hz, F2=8 kHz			
3.4 % at 500 Hz			
3.4 % at 800 Hz			
2.2 % at 1600 Hz			

Maximum Low Cut (Tone Set to Hi)

Max. SSPL90: HF Avg SSPL90: HF Avg Full On Gain: Reference Test Gain: Response Limit:

Total Harmonic Dist:

133.5 dB at 1000 Hz		
127.0 dB		
35.4 dB at 60 dB in		
35.8 dB		
78.01 dB		
F1=200 Hz, F2=8 kHz		
1.1 % at 500 Hz		
2.7 % at 800 Hz		
2.1 % at 1600 Hz		

34.1 dB

NOTE: SPECIFICATIONS SUBJECT TO CHANGE WITHOUT NOTICE!





Bid Specs:

Not Currently Available

Contact:

United States

Williams Sound Corp. 10321 W. 70th Street Eden Prairie, MN 55344-3446 Ph: 800-328-6190 / 952-943-2252 / FAX: 952-943-2174 Email: info@williamssound.com Web: www.williamssound.com

Canada

Thorvin Electronics 2861 Sherwood Heights Dr. Units 36-37 Oakville, ON L6J-7K1 Canada Ph: 800-323-6634 / 905-829-3040 / FAX: 905-829-4196 Web: www.thorvinelectronics.com

Asia, Australia, Latin America, Middle East, South Africa

International Sales Department Williams Sound Corp. 10321 W. 70th Street Eden Prairie, MN 55344 USA Phone: +1 952 224 7791 Fax: +1 952 943 2174 Email: info@williamssound.com Web: www.williamssound.com

NOTE: SPECIFICATIONS SUBJECT TO CHANGE WITHOUT NOTICE!



Free Manuals Download Website <u>http://myh66.com</u> <u>http://usermanuals.us</u> <u>http://www.somanuals.com</u> <u>http://www.4manuals.cc</u> <u>http://www.4manuals.cc</u> <u>http://www.4manuals.cc</u> <u>http://www.4manuals.com</u> <u>http://www.404manual.com</u> <u>http://www.luxmanual.com</u> <u>http://aubethermostatmanual.com</u> Golf course search by state

http://golfingnear.com Email search by domain

http://emailbydomain.com Auto manuals search

http://auto.somanuals.com TV manuals search

http://tv.somanuals.com