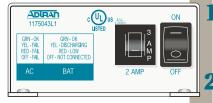


AC/DC POWER SUPPLY AND BATTERY CHARGER

61175044L2-22A

AC/DC POWER SUPPLY AND

CLEI:SIMPAAAARA



MOUNTING INSTRUCTIONS

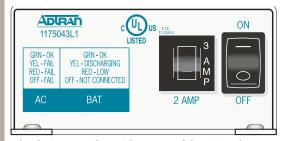
Remove the TA 750/850 AC Power Supply (ADTRAN part # 1175043LX) from the box and inspect for damage. If damage is apparent, contact your carrier or supplier.

- Place the power supply with the power cord oriented 2 downward.
- Use four #6 x 3/8" machine screws (supplied) to mount the power supply to either side of the TA 750/850 shelf.

Note: Threaded mounting holes are provided on both sides of the shelf.

Note: For battery backup installations, it is recommended to mount the power supply on the left side of the TA 750/850 shelf, next to the battery cover hinge.

Note: Alternatively, the power supply can be mounted to the backboard with four #6 x 1" wood screws (not supplied).



The device complies with Part 15 of the FCC rules. Operation is subject to the following two conditions: (1) This device may not cause harmful interference, and (2) this device must accept any interference received, including interference that may cause undesired operation.

Changes or modifications not expressly approved by ADTRAN could void the user's authority to operate this equipment.

WARRANTY

Warranty for Carrier Network products manufactured by ADTRAN and supplied under Buyer's order for use in the U.S. is ten (10) years. For a complete copy of ADTRAN's U.S. Carrier Network Equipment Warranty: (877) 457-5007, Document 414.

STATUS LEDS

GREEN OK YELLOW Power Fail RED Power Fail RED OOFF O OFF Power Fail

AC Power Operation (AC power only) Battery Operation (AC power supply or battery backup) GREEN OK (charging)

> YELLOW Discharging Low (<40 V) Disconnected

RELAYS

Alarm Relay

■ Provided for customer use

Condition	Alarm Relay
Normal	Open
AC Power Failure/ Battery Backup engaged	Cycles open/closed once per second if AC voltage <88 Vrms at full load and battery backup is connected
Battery voltage <45V	Stays closed if voltage <45 VDC to indicate that battery is becoming depleted

Battery Disconnect Relay

- Disconnects battery pack from the system if the battery voltage falls below 40 VDC
- Prevents damage to batteries

CIRCUIT BREAKER

- 3-amp circuit breaker
- Protects unit from over-current
- Rocker button extends out from front panel when tripped
- Reset by pushing in on the rocker button

GROUNDING

■ 18 AWG or larger ground wire recommended to connect additional ground connector to 'ground bus' in customer equipment room

ELECTRICAL SPECIFICATIONS

- AC input: 115 V nominal
- Range: 90 to 132 VAC
- DC output: -54 V, 60 W average, 100 W peak
- Battery charging: 16 hr nominal, 24 hr maximum
- Battery discharge: Up to 8 hours

TELECOMMUNICATIONS CODES

Code	Input	Output	
IC	F	С	
TC	_	_	
PC	R	_	





BACKUP BATTERY PACK



PRICING AND AVAILABILITY 800.827.0807 TECHNICAL SUPPORT 888.4ADTRAN RETURN FOR REPAIR 256.963.8722

BACKUP CLEI:SIMPBBBARA

MOUNTING INSTRUCTIONS

Unpack the TA 750/850 Battery Backup system and inspect for damage. If damage is apparent, refer to your carrier or supplier for remedy.

Note: It is not necessary to remove the batteries during installation process.

The battery box must be mounted with the following minimum clearances:

> Top - 9" Bottom - 5" Left Side - 5" Right Side - 2"

Using the template provided, mark and drill three pilot holes for #10 mounting screws.

Insert #10 x 3/4" flat-head wood screws (supplied) into the three pilot holes, leaving 1/16" space between the screw-head and the backboard.

CAUTION: Fully loaded Battery box weighs 30 lbs.

Mount the battery box on the three support screws on the backboard.

Remove the two closure screws on the battery box and open the cover.

Use a long shaft screwdriver to tighten the three support screws.

WARRANTY

Warranty for Carrier Network products manufactured by ADTRAN and supplied under Buyer's order for use in the U.S. is ten (10) years, except for batteries which carry manufacturer's warranty. For a complete copy of ADTRAN's U.S. Carrier Network Equipment Warranty: (877) 457-5007, Document 414.

TELECOMMUNICATIONS CODES

Code	Input	Output	
IC	_	С	
TC	_	_	
PC	Е	_	

MAINTENANCE

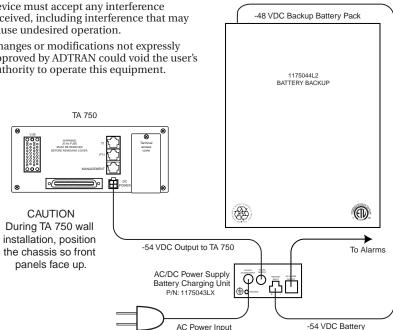
- Life expectancy: 3-5 years on standby use
- Battery performance is adversely affected by extreme temperatures.
- Old batteries should be recycled.

BATTERY SPECIFICATIONS

- Batteries: 7 Amp/hr (4 batteries per pack)
- Case size: 6"W x 3 3/4"H x 2 1/2"D
- Battery type: Lead acid
- Voltage: -54 VDC
- Backup Time: Up to 8 hours
- Wire Gauge: 18 AWG
- Preferred Temperature: 68° F (20° C)

The device complies with Part 15 of the FCC rules. Operation is subject to the following two conditions: (1) This device may not cause harmful interference, and (2) this device must accept any interference received, including interference that may cause undesired operation.

Changes or modifications not expressly approved by ADTRAN could void the user's authority to operate this equipment.



Charging/Discharging Line



Free Manuals Download Website

http://myh66.com

http://usermanuals.us

http://www.somanuals.com

http://www.4manuals.cc

http://www.manual-lib.com

http://www.404manual.com

http://www.luxmanual.com

http://aubethermostatmanual.com

Golf course search by state

http://golfingnear.com

Email search by domain

http://emailbydomain.com

Auto manuals search

http://auto.somanuals.com

TV manuals search

http://tv.somanuals.com