


AX-DV(F)-P

Vandal Resistant Color Video Door Station With Built in Proximity Card Reader

- INSTRUCTIONS-


The AX-DV-P and AX-DVF-P are AX-series color video door stations with an HID ProxPoint Plus Card Reader built into the same housing. The card reader provides electronic access to a building through a separate Access Control System, which is not supplied by Aiphone.

AX-DVF-P

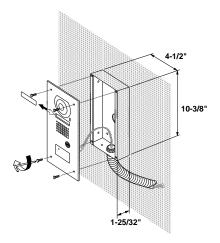


NAMES & FUNCTIONS:

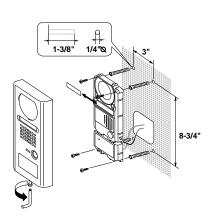
- 1. Camera
- 2. Microphone
- 3. Name placard
- 4. Speaker
- 5. Call button
- 6. HID ProxPoint Plus Reader (6005B)



MOUNTING & INSTALLATION:



AX-DVF-P: Provide a wall surface opening for roughin backbox (supplied), using dimensions shown. Note: If surface mount is required, use the Aiphone SBX-DVF-P (sold separately).



AX-DV-P: Provide mounting box or wall opening sufficient for both the CAT-5e cable (from the AX CEU) and the HID card reader wire pigtail.

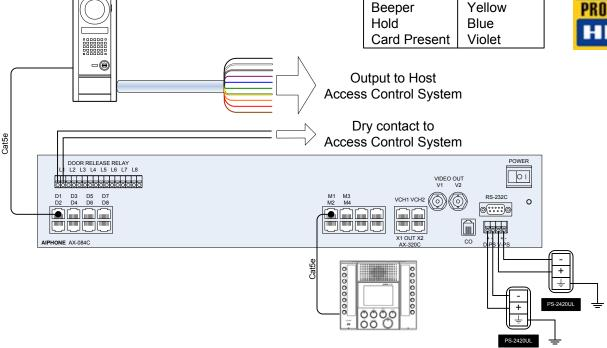
WIRING DIAGRAM:

Connect the reader to the host according to the wiring table at right and the host installation guide.

20" pigtail cable

Wiegand	Wire Color
+ DC (5-16V)	Red
Ground	Black
Data0	Green
Data1	White
Shield Ground	Drain
Green LED	Orange
Red LED	Brown
Beeper	Yellow
Hold	Blue
Card Present	Violet





TESTING AND OPERATION:

- When power is applied to the card reader, the LED will flash green three (3) times while the beeper beeps simultaneously. The LED will then turn red. This indicates that the microcontroller is operating properly.
- Present an ID card to the reader. (Hold card directly in front of reader.) The LED will momentarily turn green while the beeper beeps once, indicating that the card was read successfully.

SPECIFICATIONS:

CARD READER: VIDEO DOOR STATION:

Model: HID 6005B Camera unit: CCD Camera Power Source: 5 ~ 16V DC Scanning line: 525 lines

Current Requirements: 30mA (Avg); 75mA (peak) Min. illumination: 5 Lux at 1' or less

Transmit Frequency: 125 kHz Terminations: RJ45

Operating Temperature: -10° ~ 60°C / 14° ~ 140°F Card Formats: Up to 85 bits Terminations:

Color-coded pre-wired pigtail Wiring Distance: 980' with Cat5e

Wiring Distance: 500' to Host Dimensions:

Operating Temperature: $-10^{\circ} \sim 60^{\circ}\text{C} / 14^{\circ} \sim 140^{\circ}\text{F}$ AX-DV-P 3-15/16" W x 9-5/4" H x 1" D Operating Humidity: 0-95% relative humidity AX-DVF-P 5-3/4" W x 11-5/4" H x 1-7/4" D

> With SBX-DVF-P: 5-15/16" W x 11-3/4" H x 2-13/16" D (Top) non-condensing

> > 1-15/16" D (Bottom)

Aiphone Communication Systems 1700 130th Ave. N.E. Bellevue, WA 98005 (425) 455-0510 FAX (425) 455-0071

TOLL FREE TECHNICAL SUPPORT:

(800) 692-0200 E-MAIL: tech@aiphone.com AX-DV(F)-P Instr. 1010JD Free Manuals Download Website

http://myh66.com

http://usermanuals.us

http://www.somanuals.com

http://www.4manuals.cc

http://www.manual-lib.com

http://www.404manual.com

http://www.luxmanual.com

http://aubethermostatmanual.com

Golf course search by state

http://golfingnear.com

Email search by domain

http://emailbydomain.com

Auto manuals search

http://auto.somanuals.com

TV manuals search

http://tv.somanuals.com