





# **Furniture Sales Tools**

# Floor Sample Program

Nothing sells furniture better than samples on your showroom floor. Increase your furniture sales with a floor sample of one of these fine tables. Please inquire for additional details and restrictions.

Table	Poster #	Table	Poster #
Bieffe	PSTR-BIEFFE	Fold-A-Matic	PSTR-FM
CC2001A	PSTR-2001A	Integra	PSTR-INT
CC2001D	PSTR-2001D	MiniMaster	PSTR-MM
CC2001E	PSTR-2001E	Onyx	PSTR-ONYX
CC2005ER	PSTR-2005ER	Opal	PSTR-OPAL
CC2005C	PSTR-2005C	Pavillon	PSTR-PAV
CC2005EBWR	PSTR-2005EBWR	Professional	PSTR-PROF
CC2007SBR	PSTR-2007SBR	Reflex	PSTR-REF
CraftMaster	PSTR-CM	Titan	PSTR-TITAN
CraftMaster Jr	PSTR-CMJR	Vista	PSTR-VISTA
CraftMaster II	PSTR-CMII	Workcenter	PSTR-WC
DesignMaster	PSTR-DM	WorkMaster	PSTR-WM
Elite	PSTR-ELITE	WorkMaster Jr.	PSTR-WMJ
Ensign	PSTR-ENS		

CM40-3-WBR

Fold-A-M

# **Furniture Poster Program**

These attractively-designed posters will surely help increase furniture sales! Hang a poster in your front window, display it by a floor model, or create a self-service kiosk showing all of our furniture products. These informative tools pull consumers in. Order posters today! Refer to item numbers listed on right when ordering.

- Posters are 18" x 24"
- Limit one printed poster per item per store location
- Available free of charge to Alvin dealers
- PDF files are available for download from www.alvinco.com for in-store or electronic presentation to consumers

Prices Effective Through March 31, 2009



### CraftMaster Jr.<sup>™</sup>



## CraftMaster II



CraftMaster III<sup>™</sup>



CM III Split-Top<sup>™</sup>

# CraftMaster<sup>™</sup>. the crafted original.

Many have copied it, none have duplicated it. The ultimate in function, utility, and convenience at an affordable price for the artist or hobbyist, the CraftMaster™ series tables have been designed from the bottom up to meet your creative needs. Providing plenty of workspace that tilts easily for a comfortable working angle. Don't settle for anything less than the crafted original.







CM40-4-WB





#### ALVIN<sup>®</sup> CraftMaster<sup>™</sup> Art, Drawing and Hobby Table

The ultimate in function, utility, and convenience at an affordable price for the artist or hobbyist, the height-adjustable CraftMaster™ has been designed from the bottom up to meet your creative needs and is certain to satisfy both children and adults, beginning artists and professionals. The attractive 24" x 40" tabletop provides plenty of workspace and tilts easily for a comfortable working angle to suit any project or style. Outstanding features include:

- 24" x 40" top with rounded corners
- One-hand tilt-angle mechanism adjusts tabletop from 0° to 30°
- Height adjusts 28" to 32" in the horizontal position using casters
- or 26" to 30" using floor glides (both sets included)
- Two sets of 3-drawer storage units, each 7"w x 7"h x 10" deep
- Metal pencil ledge and plastic instrument tray both included
- Sturdy tubular steel construction, 11/2" diameter with powder-coated finish
- · Footrest crossbar with rubber tread and 21" of leg room • Tabletop and base packed securely in one UPS-able carton

No.	Descri	ption (Base	e, Size, Top)	Weight	SRP
CM40-3-WBR	Black	24" x 40"	Cherry woodgrain	51 lbs.	\$199.00 ea
CM40-4-WB	White	24" x 40"	Maple woodgrain	51 lbs.	199.00 ea
CM40-4-XB	White	24" x 40"	White	51 lbs.	199.00 ea

#### **ALVIN<sup>®</sup> CraftMaster II™ Deluxe Art, Drawing and Hobby Table**

An enlarged version of our successful original table, the CraftMaster II™ has a bigger top, more storage, and more leg room. The attractive 28" x 40" tabletop combines with left and right storage trays to create an overall 28" x 48" work surface. Outstanding features include:

- 28" x 40" tabletop with rounded corners
- · Left and right storage trays are each 4" wide, have an assortment of compartment sizes and include removable covers
- One hand tilt mechanism adjusts tabletop from 0° to 30°
- Height adjusts 28" to 32" in the horizontal position using casters or 26" to 30" using floor glides (both sets included)
- Two sets of 4-drawer storage units, each 7"w x 9"h x 10"d
- Metal pencil ledge and plastic instrument tray both included
- Sturdy tubular steel construction, 11/2" diameter with powder-coated finish
- · Footrest crossbar with rubber tread and 29" of leg room
- · Tabletop and base packed securely in one UPS-able carton

No.	Descri	ption (Base	e, Size, Top)	Weight	SRP
CM48-3-WBR	Black	28" x 40"	Cherry woodgrain	65 lbs.	\$279.00 ea
CM48-4-WB	White	28" x 40"	Maple woodgrain	65 lbs.	279.00 ea

#### ALVIN<sup>®</sup> CraftMaster Jr.<sup>™</sup> Art, Drawing and Hobby Table

The most recent addition to our successful line of art and hobby tables, the fixed height CraftMaster Jr.™ is certain to satisfy both children and adults, beginning artists and professionals. The attractive 24" x 40" tabletop provides plenty of workspace and tilts easily for a comfortable working angle to suit any project or style. Outstanding features include:

- 24" x 40" cherry woodgrain top with rounded corners
- One-hand tilt mechanism adjusts tabletop from 0° to 30°
- · Comfortable fixed height: 30" using casters and 29" with floor glides
- Two supply storage drawers, each 7"w x 10"d x 2"h
- · Metal pencil ledge and plastic instrument tray both included
- Sturdy tubular steel construction, 11/2" diameter, powder-coated black finish
- · Footrest crossbar with rubber tread and 30" of leg room
- · Easy to assemble
- · Tabletop and base packed securely in one UPS-able carton

No.	Descri	ption (Base	e, Size, Top)	Weight	SRP
CM30-3-WBR	Black	24" x 40"	Cherry woodgrain	45 lbs.	\$129.00 ea





Side view of CM50-3-WBR

#### ALVIN<sup>®</sup> CraftMaster III™ Drafting, Drawing, and Art Tables

A larger and more robust version of the popular CraftMaster™ series of tables, the CraftMaster III™ was designed for serious students, artists, and professionals who prefer a truly drafting-height table. It features an enlarged leg frame design, readily accepts standard parallel straightedges, and maintains an attractive color scheme that fits well in most homes, offices, and studios.

- Available with 30" x 42" or 36" x 48" cherry woodgrain tabletops
- Height adjusts from 35-39½" with top in flat position using casters and 33½"-38" using floot glides
- One hand tilt-angle mechanism adjusts tabletop from 0° to 30°
- Built-in storage shelf is 11" deep with backstop. 30" long for CM50 and 36" long for CM55
- · Casters and floor glides both included
- · Metal pencil ledge and plastic instrument tray both included
- Sturdy tubular steel construction 11/2" diameter with powder-coated finish
- · Footrest crossbar with rubber tread and plenty of leg room
- Tabletop and base packed securely in one carton

No.	Description (Base, Size, Top)			Weight	SRP
CM50-3-WBR	Black	30" x 42"	Woodgrain	56 lbs.	\$229.00 ea
CM55-3-WBR	Black	36" x 48"	Woodgrain	66 lbs.	269.00 ea

#### ALVIN<sup>®</sup> CraftMaster III™ Split-Top Drafting, Drawing and Art Table

A larger and more robust version of the popular CraftMaster™ series of tables, the CraftMaster III™ Split-Top was designed for those who prefer two independent work surfaces: one that tilts for drawing and one that's fixed for holding a laptop, books, tools, or beverage. Serious students, artists, and professionals will find this table unmatched in function, performance, and value. It is truly drafting-height and features an enlarged leg frame design, readily accepts standard parallel straightedges, and maintains an attractive color scheme that fits well in most homes, offices, and studios.

- Tilt-adjustable 30" x 42" section on the left and fixed 30" x 18" section on the right. Total work area is 30" x 60"
- Height adjusts from 35-39½" with top in flat position using casters and 33½-38" using floor glides
- One hand tilt-angle mechanism adjusts tabletop from 0° to 30°
- Built-in storage shelf is 11" deep x 40" long, with backstop
- Set of four drawers 7"w x 9"h x 10"d for storage
- · Casters and floor glides both included for you to choose from
- Metal pencil ledge and plastic instrument tray both included
- Sturdy tubular steel construction, 11/2" diameter with powder-coated finish
- Footrest crossbar with rubber tread and 40" of leg room
- Tabletop and base packed securely in one carton

No.

Description (Base, Size, Top) Weight

▲ CM60-3-WBR Black 30" x 60" overall Woodgrain 30" x 42" tilting and 30" x 18" fixed 76 lbs. **\$299.00 ea** 



3 Year

Warranty

New

SRP

CM55-3-WBR

Oversized item, shipped by truck.

Download from Www.Somanuals.com. All Manuals Search And Download.

3 Year

Warranty

CM60-3-WBR

# **ALVIN® Creative Centers**





#### **ALVIN® Creative Center – CC2005EBWR**

This sophisticated woodgrain and black drafting-height table combination not only looks great, but will service all your creative needs. Fold-away design for convenient storage. All components packed securely in one UPS-able box.

#### **Onyx Drawing Table**

Black base with reversible  $30^{\circ} \times 42^{\circ}$  tabletop – white Melamine<sup>®</sup> on one side, cherry woodgrain Melamine<sup>®</sup> on the other. Height adjusts from 29" to 44" in the horizontal position. Angle adjusts from 0° to 45°. Pencil ledge included.

#### **Gas-Lift Drafting Chair**

Black upholstered seat and backrest. Gas cylinder mechanism adjusts height from 23" to 28". Teardrop footrest.

#### Swing Arm Lamp

 $61\!\!/^{\!\!\!/}$  black metal shade. Takes 100w bulb. Spring arm and knob. Arm length extends to 32". Locks securely in any position.

#### Storage Tray

Sturdy, multi-compartment, black plastic side tray to hold all your supplies. 31½" long and 6" wide. Installs either left or right side.

No.	Description	Weight	SRP
CC2005EBWR	Creative Center	78 lbs.	\$339.00 ea

#### **ALVIN® Creative Center – CC2001A**

Our most popular table combination for every creative need. Fold-away design for convenient storage. All components packed securely in one UPS-able box.

#### **Onyx Drawing Table**

White base with 30" x 42" white Melamine<sup>®</sup> tabletop. Height adjusts from 29" to 44" in horizontal position. Angle adjusts from 0° to 45°. Pencil ledge included.

#### **Gas-Lift Office Chair**

Black upholstered seat with height and depth adjustable backrest. Gas cylinder mechanism adjusts height from  $16\frac{1}{2}$ " to  $21\frac{1}{2}$ ".

#### Swing Arm Lamp

 $6\frac{1}{2}$ " white metal shade. Takes 100w bulb. Spring arm and knob. Arm length extends to 32". Locks securely in any position.

#### Storage Tray

Sturdy, multi-compartment, black plastic side tray to hold all your supplies. Installs either left or right side. 311/2" long and 6" wide.

No.	Description	Weight	SRP
CC2001A	Creative Center	78 lbs.	\$299.00 ea

#### **ALVIN® Creative Center – CC2001D**

Geared for the more serious student. This heavy-duty tubular steel design offers superior strength and durability. All components packed securely in one UPS-able box.

#### Vista Table Base

Contemporary tubular metal design. Round 1<sup>3</sup>/<sub>4</sub>" diameter heavy gauge steel. Adjusts 30" to 40" in horizontal position. Gray finish with angle adjustment of 0° to 90°.

#### 30" x 42" Table Top

White Melamine® table top with black vinyl edging.

#### **Gas-Lift Drafting Chair**

Black upholstered seat with height and depth adjustable backrest. Gas cylinder mechanism adjusts height from 23" to 27 ". Teardrop footrest. Molded foam seat.

#### Storage Tray

Sturdy, multi-compartment black plastic side tray to hold all your supplies. Installs either left or right side.  $31\frac{1}{2}$ " long and 6" wide.

No.	Description	Weight	SRP
CC2001D	Creative Center	87 lbs.	\$349.00 ea



# **ALVIN® Creative Centers**

#### **ALVIN® Creative Center – CC2001E**

A drafting-height table combination for all your creative needs. Fold-away design for convenient storage. All components packed securely in one UPS-able box.

#### **Onyx Drawing Table**

White base with 30" x 42" white Melamine<sup>®</sup> tabletop. Height adjusts from 29" to 44" in horizontal position. Angle adjusts from 0° to 45°. Pencil ledge included.

#### **Gas-Lift Drafting Chair**

Black upholstered seat and backrest. Gas cylinder mechanism adjusts height from 23" to 28". Teardrop footrest.

#### Swing Arm Lamp

 $6\frac{1}{2}$ " white metal shade. Takes 100w bulb. Spring arm and knob. Arm length extends to 32". Locks securely in any position.

#### Storage Tray

Sturdy, multi-compartment, black plastic side tray to hold all your supplies. Installs either left or right side. 311/2" long and 6" wide.

No.	Description	Weight	SRP
CC2001E	Creative Center	78 lbs.	\$299.00 ea

#### **ALVIN® Creative Center with Shaped Top – CC2007SBR**

Tabletop has front cutout area that allows closer access and greater reach to the entire work area. Comfortable on forearms, with rounded corners all around for comfort. Chair tucks in flush to save space. Fold-away design for convenient storage. All components packed securely in one UPS-able box.

#### **Onyx Drawing Table**

Black base with reversible  $30^{\circ} \times 42^{\circ}$  tabletop – white Melamine<sup>®</sup> on one side, cherry woodgrain Melamine<sup>®</sup> on the other. Height adjusts from 29" to 44" in horizontal position. Angle adjusts from 0° to 45°.

#### **Gas-Lift Drafting Chair**

Black upholstered seat and depth adjustable backrest. Gas cylinder mechanism adjusts height from 23" to 28". Teardrop footrest.

#### Swing Arm Lamp

61/2" black metal shade. Takes 100w bulb. Spring arm and knob. Arm length extends to 32". Locks securely in any position.

#### Storage Tray

Sturdy, multi-compartment, black plastic side tray to hold all your supplies. Installs either left or right side. 311/2" long and 6" wide.

No.	Description	Weight	SRP
CC2007SBR	Creative Center	76 lbs.	\$339.00 ea

#### **ALVIN® Pavillon Creative Center – CC2008**

A perfect Creative Center package for the aspiring artist. Despite its light and attractive appearance, this wood pedestal table is surprisingly strong, stable, and sturdy. All components packed securely in one UPS-able box.

#### **Pavillon Art and Drawing Table**

Solid hardwood construction with a smooth, lacquered finish and brass hardware. 28" x 42" tabletop with solid tone brown surface and rounded corners. Height adjusts from 31" to 40" in the horizontal position. Angle adjusts from 0° to 60°. Pencil ledge included.

#### **Gas-Lift Drafting Chair**

Black upholstered seat and a depth-adjustable backrest. Gas cylinder mechanism adjusts height from 23" to 28". Teardrop footrest.

#### Swing Arm Lamp

6½" black metal shade. Accepts 100w bulb. Spring arm and knob. Arm length extends to 32". Locks securely in any position.

No.	Description	Weight	SRP
CC2008	Creative Center	64 lbs.	\$349.00 ea

Download from Www.Somanuals.com. All Manuals Search And Download.

New

New

Tilt mechanism for MiniMaster II



#### **ALVIN® MiniMaster**

A sturdy, 4-post steel table that is perfect for art, hobby, crafts, graphic arts, and all kinds of creative work in the home, dorm, studio, or office. Built tough to provide years of service, the MiniMaster comes with a durable, rounded corner tabletop and an easy-to-adjust height mechanism with 1" increments.

- 24" x 36" top in white or cherry woodgrain with rounded corners
- Height adjusts from 27" to 40" in the horizontal position
- Easy-to-adjust height mechanism with 1" increments
- Board angle adjusts from 0° to 30°
- Includes 23" pencil ledge and built-in storage shelf 27" long x 81/2" deep
- Casters and floor glides both included
- · Base and tabletop packaged in one UPS-able carton
- · Five year limited warranty

No.	Descript	ion (Base, Size	e, Top)	Weight	SRP
MM36-3-WBR	Black	24" x 36"	Woodgrain	38 lbs.	\$149.00 ea
MM36-5	Gray	24" x 36"	White	38 lbs.	149.00 ea

#### **ALVIN® MiniMaster II**

A sturdy, 4-post steel table that is perfect for art, hobby, crafts, graphic arts, and all kinds of creative work in the home, dorm, studio, or office. Built tough to provide years of service, the MiniMaster II comes with a durable rounded corner tabletop and an easy-to-adjust height mechanism with 1" increments.

- 24" x 40" top in white or cherry woodgrain with rounded corners
- One-hand ratcheted tilt mechanism adjusts board angle from 0° to 30°
- Height adjusts from 29" to 41" in the horizontal position
- · Easy-to-adjust height mechanism with 1" increments
- Includes 23" pencil ledge and built-in storage shelf 30" long x 81/2" deep
- · Casters and floor glides both included
- · Base and tabletop packaged in one UPS-able carton
- · Five year limited warranty

No.	Descripti	on (Base, Size	, Top)	Weight	SRP
MM40-3-WBR	Black	24" x 40"	Woodgrain	46 lbs.	\$179.00 ea
MM40-4-XB	White	24" x 40"	White	46 lbs.	179.00 ea



MM40-3-WBR

#### **ALVIN® Pavillon Art and Drawing Table**

Perfect table for the aspiring artist, crafter, or hobbyist. Despite its light and attractive appearance, this table is surprisingly strong, stable, and sturdy.

- Board angle adjusts 0° to 60°
- Height adjusts 31" to 40", firmly secured by twin adjustment knobs
- · Solid wood base construction with smooth, cherry-color finish
- · Supplied with 24" wood pencil ledge and brass hardware
- · Natural, unfinished wood top includes vinyl edges
- · Cherry woodgrain Melamine® tabletop includes rounded corners

No.	Description (Base, Size, Top)				SRP
AP436	Wood	24" x 36"	Unfinished wood	30 lbs.	\$235.00 ea
AP442	Wood	31" x 42"	Unfinished wood	39 lbs.	250.00 ea
AP436-WBR	Wood	24" x 36"	Cherry Melamine®	30 lbs.	235.00 ea
AP442-WBR	Wood	30" x 42"	Cherry Melamine®	39 lbs.	255.00 ea

#### **ALVIN® Titan Solid Oak Drafting Tables**

Attractive, functional, and durable, this 4-post drafting table is constructed from the finest quality solid red oak using through-bolt hardware to ensure it will stand up to years of use. The natural oak or deep walnut finish is well protected by two coats of clear lacquer while the warp-free tabletop has a long-lasting Melamine<sup>®</sup> laminate. Tilt mechanism enables user to quickly and easily adjust the top angle from 0° to 45°. Available in 30° office height without drawer, and 37" drafting height with drawer. (23"d x 31"w x  $1\frac{1}{2}$ "h inside dimensions). Limited lifetime warranty.

	No. Description (Base, Top Size)				Weight	SRP
	37" drafting	height table				
	WTB42	Oak base	drawer	31" x 42"	80 lbs.	\$570.00 ea
	WTB48	Oak base	drawer	36" x 48"	90 lbs.	595.00 ea
	WTB60	Oak base	drawer	37½" x 60"	105 lbs.	655.00 ea
	WTB42-WA	Walnut base	drawer	31" x 42"	80 lbs.	580.00 ea
	WTB48-WA	Walnut base	drawer	36" x 48"	90 lbs.	610.00 ea
	30" office he	ight table				
	WOB42	Oak base	no drawer	31" x 42"	65 lbs.	435.00 ea
	WOB48	Oak base	no drawer	36" x 48"	75 lbs.	455.00 ea
	WOB60	Oak base	no drawer	37½" x 60"	90 lbs.	515.00 ea
	WOB42-WA	Walnut finish	no drawer	31" x 42"	65 lbs.	445.00 ea
۸	WOB48-WA	Walnut finish	no drawer	36" x 48"	75 lbs.	470.00 ea



#### **ALVIN® Titan II Solid Oak Drafting Tables**

Attractive, functional, and durable, the 4-post Titan II drafting tables are designed for larger top sizes and constructed from the finest quality solid red oak using through-bolt hardware to ensure a lifetime of use. The natural oak finish is well protected by two coats of clear lacquer while the warp-free tabletops have long-lasting white melamine laminate. Tilt mechanism enables user to easily adjust the top angle from 0° to 35°. Limited lifetime warranty.

- Finest quality solid red oak with clear lacquer finish
- Angle adjustment from 0° to 35°
- 371/2" height for Titan II, 36" height for Titan II Split-Top
- Optional drawer set for  $37\frac{1}{2}$ " x 60" and  $37\frac{1}{2}$ " x 72" sizes consists of 23"I x 31"w x 1 $\frac{1}{2}$ " reference drawer, and 23"I x 8"w x 3 $\frac{1}{2}$ " tool drawer with smooth roller bearing slides and keyed lock

Split-Top model is ideal for drawing on one side and keeping tools on the other. Features a tilt-adjustable  $37\frac{1}{2}$ " x 42" section and  $37\frac{1}{2}$ " x 18" fixed section. Total surface  $37\frac{1}{2}$ " x 60". 23" x 8"w x 3 $\frac{1}{2}$ " tool drawer with keyed lock.

No.	Description (Base, Size, Top)	Weight	SRP
Titan II			
▲ WLB60	Oak base 371/2" x 60" White		
	2 oak drawers	137 lbs.	\$895.00 ea
▲ WLB60ND	Oak base 371/2" x 60" White		
	(no drawers)	107 lbs.	640.00 ea
▲ WLB72	Oak base 371/2" x 72" White		
	2 oak drawers	146 lbs.	940.00 ea
▲ WLB72ND	Oak base 371/2" x 72" White		
	(no drawers)	116 lbs.	685.00 ea
▲ WLB	Oak base only	50 lbs.	485.00 ea
TDS	Tool and reference drawer set only	30 lbs.	260.00 ea
Titan II Split-To	q		
▲ WSB60	Oak base 371/2" x 60" White		

37½" x	371/2" x 42" tilting and 371/2" x 18" fixed tops					
Tool dr	rawer included with keyed lock	141 lbs.	750.00 ea			

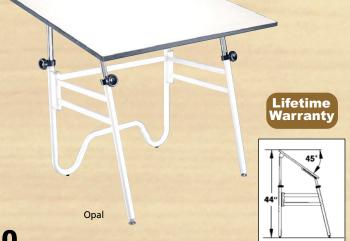


Titan II Split-Top









#### **ALVIN® Onyx**

One of our most popular items, this contemporary fold-away drafting-height table is perfect for home, office, and dormitory. The sturdy, 1½" diameter tubular steel frame, is easy to set up and is available in either black or white powder-coated finish that will provide years of service. The four telescoping legs allow the tabletop surface to easily adjust from 29" to 44" in the horizontal position and tilt from 0° to 45°. Fold-away gate hinges permit base to fold flat in seconds to 5" for convenient storage. Base and board ship in separate cartons except for ONX40-4.

	No.	Descrip	tion (Base,	Size, Top)	Weight	SRP
	ONX36-3	Black	24" x 36"	White	36 lbs.	\$175.00 ea
	ONX36-4	White	24" x 36"	White	36 lbs.	175.00 ea
	ONX42-3	Black	30" x 42"	White	42 lbs.	190.00 ea
	ONX42-4	White	30" x 42"	White	42 lbs.	190.00 ea
ew	ONX40-4	White Tabletop	28" x 42" and base sh	White hipped in one	38 lbs. carton	139.00 ea
	ONXB-3 ONXB-4		ase only ase only		16 lbs. 16 lbs.	119.00 ea 119.00 ea

#### **ALVIN® Storage Shelf for Onyx Table**

A great addition to the Onyx folding table, this sturdy steel shelf provides both storage and exceptional stability. Easy to install and remove without tools, allowing the Onyx to be folded conveniently for transportation and storage. Available in two sizes, both 26¾" long. The 9" deep shelf works best with 24" x 36" tops. The 12" deep shelf works best with 30" x 42" tops. Durable black powder-coated finish. **Note: These shelves fit Onyx tables produced after October 2007 only.** (The table back crossbar must be level with the side crossbars.) Individually boxed.

		Shipping		
No.	Description	Weight	SRP	
ONX-09	9" x 26¾"	5 lbs.	\$29.95 ea	
ONX-12	12" x 26¾"	6 lbs.	34.95 ea	

#### **ALVIN® King-Size Onyx**

Practical fold-away design for the home, studio, or dorm. Height adjusts from 30" to 44" in the horizontal position. Features easy-to-adjust tabletop tilt from 0° to 45°, sturdy 1½" diameter tubular steel construction, reinforced hinge design, and durable powder-coated finish. Folds to 5" thick for compact storage. Includes 12" x 39" stabilizing steel storage shelf, and a 44" metal pencil ledge. Accepts table top sizes 36" x 48", and 37½" x 60".

No.	Descripti	Description (Base, Size, Top)			SRP
▲ OXL48-3	Black	36" x 48"	White	65 lbs.	\$280.00 ea
▲ OXL48-4	White	36" x 48"	White	65 lbs.	280.00 ea
▲ OXL60-3	Black	37½" x 60"	White	81 lbs.	350.00 ea
▲ OXL60-4	White	37½" x 60"	White	81 lbs.	350.00 ea
OXLB-3	Black bas	se only	24 lbs.	175.00 ea	
OXLB-4	White bas	se only		24 lbs.	175.00 ea

#### **ALVIN® Opal**

Extremely versatile, the Opal table folds to approximately 5" in width for easy storage. The Opal features a unique oval and round tubular base design for stability. It's perfectly suited for graphic artists or students on the go. Board angle adjusts from 0° to 45° with an adjustable height of 29" to 44" in the horizontal position. Base is 1¼" diameter steel tubing. Distance between legs is 28¾". Unique double-bend back legs. Warp-free white Melamine<sup>®</sup> tabletop. Base available in white or black powder coat finish.

No.	Descrip	otion (Base,	Size, Top)	Weight	SRP
OP36-3	Black	24" x 36"	White	50 lbs.	\$270.00 ea
OP36-4	White	24" x 36"	White	50 lbs.	270.00 ea
OP42-3	Black	31" x 42"	White	59 lbs.	295.00 ea
OP42-4	White	31" x 42"	White	59 lbs.	295.00 ea
▲ OP48-3	Black	36" x 48"	White	71 lbs.	320.00 ea
▲ OP48-4	White	36" x 48"	White	71 lbs.	320.00 ea
OPB-3	Black ba	ase only		30 lbs.	210.00 ea
OPB-4	White b	ase only		30 lbs.	210.00 ea






#### **ALVIN® WorkMaster®**

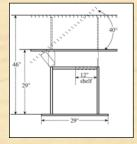
A 4-post table that adjusts easily, from front or rear, for a comfortable work angle. Versatile and attractive, the WorkMaster can be used as a reference table, computer workstation, or drafting table. Counter-balance not required when using drafting machine. Ideal for architects.

- Angle adjusts from 0° to 40°
- Height adjusts from 29" to 46" in horizontal position
- Base of 11/2" x 11/2" heavy-gauge steel tubing
- 12" x 42" storage shelf
- Warp-free white Melamine<sup>®</sup> tabletop
- Base available in black or white powder coat finish

No.	Descrip	tion (Base, Size,	Top)	Weight	SR
▲ WM48-3-XB	Black	36" x 48"	White	100 lbs.	\$4:
▲ WM48-4-XB	White	36" x 48"	White	100 lbs.	4
▲ WM60-3-XB	Black	37½" x 60"	White	116 lbs.	4
▲ WM60-4-XB	White	37½" x 60"	White	116 lbs.	4
▲ WM72-3-XB	Black	37½" x 72"	White	125 lbs.	5
▲ WM72-4-XB	White	37½" x 72"	White	125 lbs.	5
WMB-3	Black ba	ase only		59 lbs.	3
WMB-4	White ba	ase only		59 lbs.	3

Lifetime Narranty





WorkMaster



ALVIN° WorkMaster Jr. A durable, 4-post table that is versatile and sturdy with built-in strength for hard, long-term use. The angle of the work surface can be adjusted easily from either front or rear. Sturdy base constructed of 1" x 1" heavy-gauge steel tubing. Can also be used as a spacious reference table. Ideal for drafting, mechanical drawing, and architecture.

- Warp-free 31" x 42" or 36" x 48" white Melamine® board
- Angle adjusts from 0° to 35°
- Height adjusts from 29" to 44" in the horizontal position
- · Base available in black or white with 12" x 32" storage shelf

No.	Descript	ion (Base, Size	, Top)	Weight	SRP
WMJ-3-XB	Black	31" x 42"	White	68 lbs.	\$310.00 ea
WMJ-4-XB	White	31" x 42"	White	68 lbs.	310.00 ea
▲ WMJ48-3-XB	Black	36" x 48"	White	80 lbs.	335.00 ea
▲ WMJ48-4-XB	White	36" x 48"	White	80 lbs.	335.00 ea
WMJB-3 WMJB-4	Black ba White bas	,	39 lbs. 39 lbs.	225.00 ea 225.00 ea	

#### ▲ Oversized item, shipped by truck.

#### LIMITED WARRANTY

Alvin & Company, Inc. warrants all of its products to be free from manufacturing defects, under normal use and conditions, for a period of 90 days from the date of original purchase from Alvin, unless otherwise indicated. Extended warranties where applicable cover steel table bases only, not tabletops. Please call or visit our website for full warranty details.

WorkMaster Jr.



#### **ALVIN® DesignMaster 4-Post Steel Drawing Tables**

Compared to any other drawing table on the market this is, without a doubt, a table of superior strength and durability with a lifetime guarantee. The DesignMaster is made of 18-gauge steel tubing (not pre-fab sheet steel) and table height is 37" that can adjust from 0° to 45°. The legs are welded together to form a 3" x 2" post for maximum strength, stability, and rigidity. All metal parts are scratch resistant, electro-static powder coated. Tabletop board and supporting panels are made of 3/4" therma-fuse Melamine<sup>®</sup>. Tabletop sizes are 37½" w x 60"l x 3/4" thick and 37½" w x 72"l x 3/4" thick. Surface is smooth, durable, white matte Melamine<sup>®</sup>, trimmed with bonded black vinyl edges.

The table is offered with or without tool and reference drawers. Tool drawer size is  $23"I \times 8"w \times 31/2"d$  and reference drawer size is  $23"I \times 31"w \times 11/2"d$ . Tool drawer is supplied with lock and equipped with ball-bearing slides. All bases are equipped with built-in fittings for the purchase of the two drawers if not bought originally.

	No.	Description	(Base, Size,	Top)	Weight	SRP
	DM60CT		37½" x 60"			
		2 gray drawe	rs		153 lbs.	\$920.00 ea
	DM60CT-BK	Black base		White		
		2 white draw	ers		153 lbs.	920.00 ea
	DM60ND	Gray base	37½" x 60"	White		
		(no drawers)			129 lbs.	710.00 ea
	DM60ND-BK	Black base		White		
		(no drawers)			129 lbs.	710.00 ea
New A	DM72CT	Gray base		White		
icu -		2 gray drawe			166 lbs.	965.00 ea
JOIN A	DM72CT-BK		37½" x 72"	White		
icu -		2 white draw			166 lbs.	965.00 ea
	DM72ND	Gray base		White		
ica -		(no drawers)			138 lbs.	755.00 ea
JOIN A	DM72ND-BK	Black base		White		
icu -		(no drawers)			138 lbs.	755.00 ea
	DMB	Gray base or			72 lbs.	560.00 ea
	DMB-BK	Black base o			72 lbs.	560.00 ea
	DM2D	Tool and Ref				
		Drawer Set (			28 lbs.	215.00 ea
	DM2D-WH	Tool and Ref				
		Drawer Set (			28 lbs.	215.00 ea
		2.4.01 001 (			_0 100.	

#### **ALVIN® DesignMaster 4-Post Compact Drawing Table**

A smaller version, but the same superior strength and durability as the full-size DesignMaster. Tabletop is smooth, durable, white matte Melamine<sup>®</sup>, 36"w x 48"I. Table height is 37". Reference drawer is 23"d x 31"w x  $1\frac{1}{2}$ "h.

No.	Description (Base, Size, Top)	Weight	SRP
▲ DM48CT	Gray base 36" x 48" White		
	1 gray reference drawer	117 lbs.	\$690.00 ea

#### **ALVIN® DesignMaster**

#### **4-Post Office Height Drawing Table**

Table height is 28" for convenient access from your work station or desk. The same features as the DesignMaster Compact version without a drawer.

No. ▲ DM48LT	Description (Base, Size, Top) Gray base 36" x 48" White	Weight	SRP
L DINITOLI	(no drawers)	91 lbs.	\$550.00 ea

#### **MAYLINE® Ranger® Steel 4-Post Tables**

Perhaps the strongest tables on the market. Extremely durable and stable, models are 37" high, come complete with tool and shallow reference drawers, and feature a work surface that tilts from the horizontal position to 50°. The Ranger® model has a woodgrain Melamine® tabletop with steel end cleats, a front rub rail, and a lock on the tool drawer. Desert Sage base color only. Ships from ALVIN® stock. Other models or colors available by special order drop-ship.

No.	Tabletop Size	Weight	SRP
▲ 7734B-DS	37½" x 48"	159 lbs.	\$1197.00 ea
▲ 7736B-DS	37½" x 60"	176 lbs.	1271.00 ea
▲ 7737B-DS	37½" x 72"	206 lbs.	1366.00 ea

▲ Oversized item, shipped by truck.

Download from Www.Somanuals.com. All Manuals Search And Download.

Ranger

#### **ALVIN® Ensign**

Designed to enhance any working environment, the Ensign is an example of practicality, convenience, and functional design. Tabletop height and angle are spring-action controlled. Simultaneous adjustments are made using the extendable-length brake lever conveniently located on the right side. Angle adjustment from 0° to 90° with an adjustable height of 35" to 47". Features a double-pedestal base design of heavy-gauge steel with rounded profile for superior stability. Warp-free white Melamine® tabletop. Base comes in white or black finish.

No.	Descrip	tion (Base, Siz	Weight	SRP	
▲ EN42-3	Black	31" x 42"	White	97 lbs.	\$1250.00 ea
▲ EN42-4	White	31" x 42"	White	97 lbs.	1250.00 ea
▲ EN48-3	Black	36" x 48"	White	109 lbs.	1275.00 ea
▲ EN48-4	White	36" x 48"	White	109 lbs.	1275.00 ea
▲ ENB-3	Black ba	se only	68 lbs.	1180.00 ea	
▲ ENB-4	White base only			68 lbs.	1180.00 ea

This adjustable table is a lower height version of our popular Ensign design. Table height ranges from 281/2" to 441/2" fully horizontal, enabling user to sit or stand at the keyboard. This table also goes from 0° to 81° incline for

White

White

White

White

Weight

92 lbs.

92 lbs.

104 lbs.

104 lbs.

63 lbs.

63 lbs.

SRP

\$1365.00 ea

1365.00 ea


1385.00 ea 1385.00 ea

1295.00 ea

1295.00 ea









Workcenter



**ALVIN® Workcenter** 

Black

White

Black

White

Black base only

White base only

No.

▲ SG42-3

▲ SG42-4

▲ SG48-3

▲ SG48-4

▲ SGB-3

▲ SGB-4

drafting or drawing. Base in white or black finish.

Description (Base, Size, Top)

31" x 42"

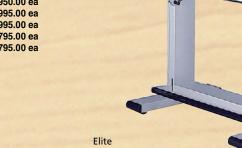
31" x 42"

36" x 48"

36" x 48"

For the professional who demands a lot from a drafting table, but whose working space is limited. The white Melamine® tabletop is balanced by adjustable compensating springs. The incline and elevation movements are simultaneous. Angle adjusts from 0° to 85°. Height adjusts from 38" to 45" in horizontal position. It also features a rigid balanced metal frame and friction locking footrest for comfort.

No.	Description (Base, Size, Top) Weigh				SRP
▲ ET48-3	Black	36" x 48"	White	141 lbs.	\$1885.00 ea
▲ ET48-4	White	36" x 48"	White	141 lbs.	1885.00 ea
▲ ET60-3	Black	37½" x 60"	White	157 lbs.	1950.00 ea
▲ ET60-4	White	371⁄2" x 60"	White	157 lbs.	1950.00 ea
▲ ET72-3	Black	37½" x 72"	White	166 lbs.	1995.00 ea
▲ ET72-4	White	37½" x 72"	White	166 lbs.	1995.00 ea
▲ ETB-3	Black ba	ase only	100 lbs.	1795.00 ea	
▲ ETB-4	White base only			100 lbs.	1795.00 ea







Oversized item, shipped by truck.



#### ALVIN<sup>®</sup> Integra

Stylish, tubular frame with quality construction make the Integra a perfect choice for home, office, or studio. Features include:

- Round 1½" tubular steel base
- Height adjusts from 33" to 45" in the horizontal position
- Angle adjusts from 0° to 50°
- Built-in footrest crossbar with rubber tread
- Warp-free white Melamine® tabletop
- · Available in white or black powder coat finish

No.	Descrip	tion (Base, S	ize, Top)	Weight	SRP
NTA42-3	Black	30" x 42"	White	43 lbs.	\$180.00 ea
NTA42-4	White	30" x 42"	White	43 lbs.	180.00 ea
▲ NTA48-3	Black	36" x 48"	White	58 lbs.	215.00 ea
▲ NTA48-4	White	36" x 48"	White	58 lbs.	215.00 ea
NTAB-3	Black base only			17 lbs.	109.00 ea
NTAB-4	White base only			17 lbs.	109.00 ea

#### **ALVIN® Fold-A-Matic**

Fold-A-Matic's ingenious design makes it one of the most versatile drafting tables ever made. The Fold-A-Matic offers these outstanding features:

- Angle adjusts from 0° to 90°
- · Base goes from 34" to 47" when the tabletop is flat
- Folds to 4" width
  - Warp-free white Melamine® tabletop
  - Base is 1" square steel tubing
  - Base in white or black powder coat finish

No.	Description	on (Base, Si	ize, Top)	Weight	SRP
MODEL XV-3-XB	Black	24" x 36"	White	38 lbs.	\$270.00 ea
MODEL XV-4-XB	White	24" x 36"	White	38 lbs.	270.00 ea
MODEL XX-3-XB	Black	31" x 42"	White	47 lbs.	300.00 ea
MODEL XX-4-XB	White	31" x 42"	White	47 lbs.	300.00 ea
FBO-3	Black bas	e only		18 lbs.	215.00 ea
FBO-4	White bas	e only		18 lbs.	215.00 ea

#### **SAFCO® PlanMaster Drafting Table**

Provides the height and drawing angle adjustment of a traditional 4-post table at a fraction of the cost. The height adjusts from 2734" to 3512" with a convenient spring-assisted mechanism. Tabletop angle adjusts up to  $50^\circ$ . Heavy-duty steel base in black. Uses a 48" or 60" tabletop.

No.	Description	Weight	SRP
3957	Base only,		
	42 <sup>7</sup> / <sub>8</sub> "w x 29 <sup>1</sup> / <sub>2</sub> "h x 29 <sup>3</sup> / <sub>8</sub> " - 37 <sup>1</sup> / <sub>2</sub> "	67 lbs.	\$484.00 ea
▲ XB148	Top, 36" x 48"	41 lbs.	118.00 ea
▲ XB160	Top, 37½" x 60"	57 lbs.	189.00 ea

#### **BIEFFE Studio Table**

This nicely designed table features a collapsible base that folds flat for storage or moving. The spring-assisted lift mechanism ensures a balanced, level tabletop and hassle-free height adjustment. Base features heavy gauge, 1% diameter round tube construction and is available in two top sizes. Table height adjusts from 32" to 40" in the horizontal position, while angle of the tabletop adjusts from 0° and 90°. Features a black rubber-coated foot rest for comfort.

No.	Description (Base, Size, Top)			Weight	SRP
AF42-4	White	31" x 42"	White	51 lbs.	\$365.00 ea
▲ AF48-4	White	36" x 48"	White	63 lbs.	385.00 ea
AFB-4	White ba	se only		22 lbs.	289.00 ea





3 Year

45

#### **ALVIN®** Professional

Portable, versatile, and so durable that it carries a lifetime guarantee. The Professional offers these outstanding features:

- Angle adjustment from 0° to 45°
- Height adjusts from 29" to 45" in the horizontal position
- · Folds quickly and easily to 4" width for portability
- Base is 1" square steel tubing
- Non-skid self-leveling feet
- Warp-free white Melamine<sup>®</sup> tabletop
- · Base in white or black powder coat finish

No.	Descrip	tion (Base, S	Size, Top)	Weight	SRP
MODEL X-3-XB	Black	24" x 36"	White	41 lbs.	\$245.00 ea
MODEL X-4-XB	White	24" x 36"	White	41 lbs.	245.00 ea
MODEL XI-3-XB	Black	31" x 42"	White	50 lbs.	270.00 ea
MODEL XI-4-XB	White	31" x 42"	White	50 lbs.	270.00 ea
MODEL XII-3-XB	Black	36" x 48"	White	64 lbs.	305.00 ea
MODEL XII-4-XB	White	36" x 48"	White	64 lbs.	305.00 ea
SB-3	Sm blk b	ase for Mode	els X and XI	21 lbs.	185.00 ea
SB-4	Sm wht	base for Mod	els X and XI	21 lbs.	185.00 ea
XB-3	Lg blk ba	ase for Model	XII	23 lbs.	199.00 ea
XB-4	Lg wht b	ase for Mode	XII	23 lbs.	199.00 ea



Folds into a compact 6" flat unit.

#### **ALVIN® Vista**

Premium quality, heavy gauge 1¾" diameter round tubular construction makes the Vista a real value. The table can be fitted with either a 31" x 42" or a 36" x 48" tabletop. The tabletop adjusts from 0° to 90° and the base comes in an eye appealing gray finish. Height adjustment of tabletop is from 30" to 40" in the horizontal position.

No.	Description (Base, Size, Top)			Weight	SRP
VT42	Gray	31" x 42"	White	66 lbs.	\$220.00 ea
▲ VT48	Gray	36" x 48"	White	78 lbs.	245.00 ea
VTB	Gray ba	se only		37 lbs.	139.00 ea



#### **ALVIN® Reflex Table**

Perfect in home or hospital for close-up work and wheelchair applications, the front of this table is designed with a  $10\frac{1}{2}$ " deep x 25" wide half circle radius cut out for easy accessibility. The 30" x 40" tabletop has  $7\frac{1}{2}$ " of table surface on each side of the cut out. Scratch-resistant Melamine® tabletop and a raised black PVC edge to keep items on the table. The table base is constructed of 114" diameter steel tubing providing 33" side to side and 283/4" front to rear to fit wheelchairs. Unextended leg height is 24". Easy-grip knobs adjust telescoping legs up to 44" high, and angles, 0° to 45°. Folds flat for storage. Overall size of folded table without tabletop is 25" x 31". Some assembly required. Shipped UPS.

No.	Descriptio	on (Base, Size,	Тор)
REFLEX	White	30" x 40"	White

Weight SRP \$495.00 ea 56 lbs.



#### **SMI 4-Post Table**

A very rugged table constructed of solid oak. It comes either unfinished, ready to stain or paint the color of your choice, or finished, coated with four coats of furniture grade lacquer finish. The table is furnished with a smooth dust cover to protect the contents of the drawer. The top is white Melamine®. Top adjusting rods provide infinite tabletop angle adjustment. All tables come with locking tool drawer with inside dimensions of 1834"d x 51/2"w x 21/4"h.

No.	Description	Weight	SRP
Unfinished			
U2436-30A*	30" high base w/24" x 36" top	65 lbs.	\$436.00 ea
U3042-30A*	30" high base w/30" x 42" top	77 lbs.	463.00 ea
▲ U3648-37A	37" high base w/36" x 48" top	95 lbs.	698.00 ea
▲ U3660-37A	37" high base w/36" x 60" top	157 lbs.	757.00 ea
Finished – Natura	al Oak		
F2436-30A*	30" high base w/24" x 36" top	65 lbs.	458.00 ea
F3042-30A*	30" high base w/30" x 42" top	77 lbs.	485.00 ea
▲ F3648-37A	37" high base w/36" x 48" top	95 lbs.	719.00 ea
▲ F3660-37A	37" high base w/36" x 60" top	157 lbs.	779.00 ea

#### **SMI Split Table**

Made of solid oak using thru-bolt construction for rock-solid stability. It comes either unfinished, ready to stain or paint the color of your choice, or finished, coated with four coats of furniture grade lacquer finish. The top is white Melamine® and comes with an oak pencil rail. Top adjusting rods provide infinite tabletop angle adjustment except the tables with 24" x 36" split top boards, which come with a 10-position ratchet adjustment. The top surface is 12" wide on the stationary portion with a tilting surface of either 24" x 24", 30" x 30", or 36" x 36", available in 30" or 37" heights. All tables come with a locking tool drawer with inside dimensions of 1834"d x 51/2"w x 21/4"h.

No.	Description	Weight	SRP
Unfinished			
U2436-30STA*	30"h base w/24" x 36" split top	59 lbs.	\$472.00 ea
U2436-37STA*	37"h base w/24" x 36" split top	62 lbs.	533.00 ea
U3042-30STA*	30"h base w/30" x 42" split top	70 lbs.	496.00 ea
U3042-37STA*	37"h base w/30" x 42" split top	73 lbs.	558.00 ea
▲ U3648-37STA	37"h base w/36" x 48" split top	90 lbs.	779.00 ea
▲ U3660-37STA	37"h base w/36" x 60" split top	100 lbs.	847.00 ea
Finished – Natura	1 Oak		
		<b>50 II</b>	
F2436-30STA*	30"h base w/24" x 36" split top	59 lbs.	493.00 ea
F2436-37STA*	37"h base w/24" x 36" split top	62 lbs.	554.00 ea
F3042-30STA*	30"h base w/30" x 42" split top	70 lbs.	518.00 ea
F3042-37STA*	37"h base w/30" x 42" split top	73 lbs.	579.00 ea
* 01: 1100	-1-		



#### **SMI Oak Computer Table**

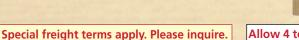
Constructed of solid oak and assembled with thru-bolt construction for rock solid stability. Table models 3042-CT1 and 3048-CT1 are fitted with a CPU storage unit that has a locking tool drawer. Models 3042-CTK and 3048-CTK have no tool drawer. CPU storage has 3 holes strategically located for air circulation and cable management. Tables come standard with an adjustable monitor arm and pull out keyboard tray that is fitted with metal ball bearing slides. Tables are finished with four coats of clear furniture grade lacquer. Tops are white fibersin core. Overall top size: 30" x 30", tilting with pencil rail and either 12" x 30" or 18" x 30" fixed. Overall sizes: 30" x 42" x 39¾" high or 30" x 48" x 39¾" high. Models 3042-CT1 and 3048-CT1 ship assembled, 1 per pallet. Models 3042-CTK and 3042-CTK are shipped k/d.

	No. 3042-CT1	Description Complete Table, 3934" high	Weight	SRP
	formerly 3042-CT 3048-CT1	w/30" x 30" and 12" x 30" tops Complete Table, 393/4" high	225 lbs.	\$1246.00 ea
-	New	w/30" x 30" and 18" x 30" tops	235 lbs.	1246.00 ea
	3042-CTK*	Complete Table, 39 <sup>3</sup> / <sub>4</sub> " high w/30" x 30" and 12" x 30" tops	100 lbs.	929.00 ea
	3048-CTK*	Complete Table, 393/4" high	100 100.	525.00 Cu
	New	w/30" x 30" and 18" x 30" tops	105 lbs.	929.00 ea
*	Ship LIPS or Ti	ruck		

Ship UPS or Truck

#### Oversized item, shipped by truck.

Items are drop shipped from the manufacturer.



Allow 4 to 6 weeks for delivery.

3048-CTK



SMI 4-Post

3042-CT1

**SMI Split-top** 



New



# **Flat Files**



#### **SMI Birch Flat Files**

Beautiful Birch Flat Files are made from birch veneers. They come unfinished, ready to stain, paint the color of your choice, or finish as you prefer. No particleboard used. Drawers are constructed exactly like the premium Oak Flat File drawers. Standard drawer pulls are almond colored plastic. White or black plastic drawer pulls are available upon request. Birch Files are excellent for price conscious buyers who demand quality construction. Available in three and five drawer units. Bookshelf units can be added for a more efficient and versatile use of work area.

No.	<b>Description</b>	Weight	SRP
▲ 1824-5DB	5 Drawer Unit, 16%"h x 28"w x 21¾"d	69 lbs.	\$473.00 ea
▲ 1824-CB	Cap, 3/4"h x 28"w x 21¾"d	13 lbs.	129.00 ea
▲ 1824-FBH	Flush Base, 3¼"h x 27¾"w x 19½"d	9 lbs.	119.00 ea
▲ 1824-SB	Bookshelf, 16%"h x 28"w x 21"d	47 lbs. No	w255.00 ea
<ul> <li>▲ 2436-3DB</li> <li>▲ 2436-5DB</li> <li>▲ 2436-CB</li> <li>▲ 2436-FBH</li> <li>▲ 2436-SB</li> </ul>	3 Drawer Unit, 10½"h x 40"w x 27¾"d	70 lbs.	446.00 ea
	5 Drawer Unit, 165%"h x 40"w x 27¾"d	107 lbs.	664.00 ea
	Cap, 3/4"h x 40"w x 27¾"d	22 lbs.	192.00 ea
	Flush Base, 3¼"h x 39¾"w x 25½"d	12 lbs.	153.00 ea
	Bookshelf, 16%"h x 40"w x 27"d	72 lbs. <b>Ne</b>	w 361.00 ea
<ul> <li>▲ 3042-3DB</li> <li>▲ 3042-5DB</li> <li>▲ 3042-CB</li> <li>▲ 3042-FBH</li> <li>▲ 3042-SB</li> </ul>	3 Drawer Unit, 10½"h x 46"w x 33¾"d	88 lbs.	481.00 ea
	5 Drawer Unit, 16%"h x 46"w x 33¾"d	134 lbs.	706.00 ea
	Cap, 3/4"h x 46"w x 33¾"d	29 lbs.	205.00 ea
	Flush Base, 3¼"h x 45¾"w x 31½"d	15 lbs.	169.00 ea
	Bookshelf, 16%"h x 46"w x 33"d	91 lbs. <b>Ne</b>	w 388.00 ea
<ul> <li>▲ 3648-3DB</li> <li>▲ 3648-5DB</li> <li>▲ 3648-CB</li> <li>▲ 3648-FBH</li> </ul>	3 Drawer Unit, 11½"h x 52"w x 39¾"d	109 lbs.	629.00 ea
	5 Drawer Unit, 175%"h x 52"w x 39¾"d	168 lbs.	849.00 ea
	Cap, 3/4"h x 52"w x 39¾"d	38 lbs.	324.00 ea
	Flush Base, 3¼"h x 51¾"w x 37½"d	17 lbs.	234.00 ea

#### **SMI Oak Taborets**

It's easy to keep these natural oak taborets next to you for maximum convenience with their heavy-duty dual-wheel casters and manageable size. Constructed with the highest quality oak and oak veneers, all drawers are made with superior drawer material, and smooth, two-sided tempered hardboard bottoms. Drawers slide smoothly on oak drawer guides and are fitted with solid brass pulls. Taborets are finished with multiple coats of furniture-grade lacquer. Solid oak raised edges on the top are 1/2" high to help control equipment and supplies. Available in four styles. 3-Drawer style has three shallow drawers and an adjustable shelf. 5-Drawer has three shallow drawers (1¾"), one deeper (4½") and one extra deep (7½"). 5-Drawer is also available with vertical side storage area. 7-Drawer style is the taller version with three shallow drawers (1¾"), three deeper (3½") and one extra deep (7½").

No.	Description	Weight	SRP
TB300*	3-Drawer, 271/2"h x 175/8"w x 173/8"d	51 lbs.	\$384.00 ea
TB500*	5-Drawer, 271/2"h x 175/8"w x 173/8"d	60 lbs.	474.00 ea
TB550*	5-Drawer with slots,		
	27½"h x 26%"w x 17%"d	74 lbs.	546.00 ea
TB700*	7-Drawer, 351/2"h x 175/8"w x 173/8"d	90 lbs. No	w 694.00 ea
* Ship UPS			

▲ Oversized item, shipped by truck.

SMI items are drop shipped from the manufacturer.

Special freight terms apply. Please inquire.

Allow 4 to 6 weeks for delivery.





#### **SMI Oak Flat Files**

All units are constructed of solid oak and oak veneers. Drawer sides are made from the highest quality solid wood drawer material. Drawer bottoms are tempered, smooth, two-sided hardboard. Drawer fronts are solid oak, bull-nosed on all four sides and fitted with solid brass architectural drawer pulls. All units are stackable and are made in three standard sizes for papers up to 24" x 36", 30" x 42", and 36" x 48". Available in Natural Oak or Medium Oak finish.

No.	Description	Weight	SRP
Medium Oal			
2436-5D	5 Drawer Unit, 165/8"h x 40"w x 273/4"d	107 lbs.	\$841.00 ea
2436-C	Cap, 1"h x 41%"w x 27%"d	19 lbs.	236.00 ea
2436-FB	Flush Base, 31/4"h x 393/4"w x 251/2"d	13 lbs.	226.00 ea
3042-5D	5 Drawer Unit, 16%"h x 46"w x 3334"d	132 lbs.	912.00 ea
3042-C	Cap, 1"h x 475/8"w x 337/8"d	26 lbs.	304.00 ea
3042-FB	Flush Base, 3¼"h x 45¾"w x 31½"d	17 lbs.	249.00 ea
3648-5D	5 Drawer Unit, 17%"h x 52"w x 3934"d	167 lbs.	1184.00 ea
3648-C	Cap, 1"h x 535/8"w x 397/8"d	34 lbs.	359.00 ea
3648-FB	Flush Base, 3¼"h x 51¾"w x 37½"d	19 lbs.	279.00 ea
Natural Oak	Finish		
2436-5DNO	5 Drawer Unit, 165/8"h x 40"w x 273/4"d	107 lbs.	826.00 ea
2436-CNO	Cap, 1"h x 41%"w x 27%"d	19 lbs.	226.00 ea
2436-FBNO	Flush Base, 3¼"h x 39¾"w x 25½"d	13 lbs.	216.00 ea
3042-5DNO	5 Drawer Unit, 16%"h x 46"w x 3334"d	132 lbs.	897.00 ea
3042-CNO	Cap, 1"h x 475/8"w x 337/8"d	26 lbs.	294.00 ea
3042-FBNO	Flush Base, 3¼"h x 45¾"w x 31½"d	17 lbs.	239.00 ea
3648-5DNO	5 Drawer Unit, 175/8"h x 52"w x 393/4"d	167 lbs.	1169.00 ea
3648-CNO	Cap, 1"h x 535/8"w x 397/8"d	34 lbs.	349.00 ea
3648-FBNO	Flush Base, 3¼"h x 51¾"w x 37½"d	19 lbs.	269.00 ea







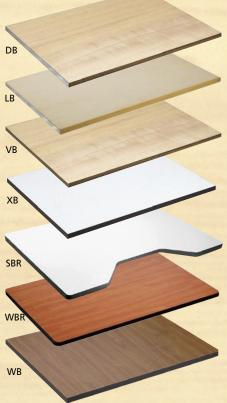
TB700

US

# **Drawing Boards, Trays**



DB and LB boards have T-metal edges



#### **ALVIN® Drawing Boards/Tabletops**

DB Boards - Unfinished natural wood veneer surfaces, metal side edges. Solid-core construction.

LB Boards - Ultra light boards, unfinished wood veneer surfaces, aluminum side edges, hollow honeycomb interior. Solid wood edges and center cross frame for strength and rigidity.

VB Boards - Unfinished natural wood veneer surfaces, woodgrain vinyl edges all around. Solid-core construction.

XB Boards - Smooth, satin-finish, white Melamine® surfaces, black vinyl edges. Solid core construction.

SBR Boards - Shaped boards allow you to sit closer to your work. White Melamine® on one side, cherry woodgrain Melamine® on the other. Rounded corners. Solid core construction. Suitable for use with WorkMaster, WorkMaster Jr., Onyx, Opal, Professional, and Vista tables.

WBR Boards - Rounded corners, smooth, Melamine® surfaces, cherry woodgrain one side, white on the other, black vinyl edges. Solid core construction. 3/4" radius.

WB Boards – Square corners, smooth walnut woodgrain Melamine® surfaces, black vinyl edges. Solid core construction.

XBR Boards (not shown) - Rounded corners, smooth, satin-finish, white Melamine® surfaces, black vinyl edges. Solid core construction. 3/4" radius.

▲ Oversized item, shipped by truck.

DB Series	Size	SRP
DB111	12" x 17"	\$21.50 ea
DB112	16" x 21"	26.00 ea
DB114	18" x 24"	32.00 ea
DB116	20" x 26"	39.00 ea
DB117	23" x 31"	70.00 ea
DB118	24" x 36"	86.00 ea
DB142	31" x 42"	109.00 ea
LB Series	Size	
LB112	16" x 21"	\$23.00 ea
LB114	18" x 24"	28.00 ea
LB116	20" x 26"	34.00 ea
LB117	23" x 31"	42.00 ea
LB118	24" x 36"	49.00 ea
		10100 04
VB Series VB118	Size 24" x 36"	¢00.00 aa
		\$80.00 ea
VB142	31" x 42"	98.00 ea
XB Series	Size	
XB110	15" x 20"	\$15.00 ea
XB112	16" x 21"	21.50 ea
XB114	18" x 24"	26.00 ea
XB116	20" x 26"	31.00 ea
XB117	23" x 31"	59.00 ea
XB118	24" x 36"	67.00 ea
XB130	30" x 42"	80.00 ea
XB142	31" x 42"	93.00 ea
▲ XB148	36" x 48"	118.00 ea
XB160	37½" x 60"	189.00 ea
XB172	37½" x 72"	235.00 ea
SBR Series	Size	
SBR142	30" x 42"	\$105.00 ea
SBR148	36" x 48"	154.00 ea
WBR Series	Size	
WBR118	24" x 36"	\$80.00 ea
WBR142	30" x 42"	105.00 ea
		105.00 ea
WB Series	Size	
WB142	31" x 42"	\$103.00 ea
▲ WB148	36" x 48"	137.00 ea
XBR Series	Size	
XBR114	18" x 24"	\$31.00 ea



#### **ALVIN® Drawing Table Caddy**

Helps keep the drawing table organized. Special compartments for technical pens, rulers, pens, markers, and other everyday small drawing accessories. Can be installed on either the left or right side of table. Attaches easily to any top which accepts wood screws. Dimensions: 311/2" long x 6" wide.

No.	Color	SRP
TT499-1	White	\$27.50 ea
TT499-2	Black	27.50 ea



#### **ALVIN® Drawing Table Storage Trays**

Durable molded ABS plastic trays with translucent removable covers. Each tray has five assorted compartments for convenient storage. Fits tabletops 26" deep or larger. Can be attached to either left or right side of 1/2" to 1" thick wood or particleboard tabletop. Hardware and template included. Dimensions: 26"l x 4"w x 11/4"d each. Sold as a set of two.

No.	Color	SRP	
TT399-2	Black, set of 2	\$34.95 pr	



#### **ALVIN® Instrument Trays**

White high-impact plastic, mounts easily to front of tabletop to keep tools and instruments readily available. Mounting screws included.

No	Length	Fits Board Size	SRP
PT722	22"	24" x 36"	\$11.95 ea
PT730	30"	24" x 36"	13.95 ea
PT736	36"	31" x 42"	15.50 ea
PT742	42"	36" x 48"	17.95 ea
PT748	48"	37½" x 60"	20.95 ea

#### **ALVIN® Metal Pencil Ledge**

These strong metal pencil ledges attach to the front edge of any tabletop to keep pencils, pens, and other instruments from rolling off. A quick release adjustment system allows for elevated or flush positioning. Powder-coated black finish.

No.	Length	SRP
MPL28	28"	\$7.00 ea
MPL44	44"	9.00 ea


# Vyco, Amodex



#### **ALVIN® VYCO Board Cover**

Durable, versatile, easy-to-install, 5-ply, VYCO vinyl board cover is manufactured specifically for the protection of heavily used surfaces.

- · The perfect, smooth, stain-resistant working surface for all drawing boards, tables, desks, filing cabinets, counter tops, and shelving.
- · Compass points, tacks, and hard pencil impressions will not mar VYCO-protected surfaces - self-sealing surface recovers almost immediately.
- · The translucent VBC55 is ideal for use with lightboxes or protecting fine wood and glass-topped furniture. Also useful over graph paper.
- · Preserves and protects expensive furniture against mars, scars, cuts, dents, and prolongs the life of new boards.
- · Will not deteriorate, discolor, or crack.
- · Easy to clean with a damp cloth or sponge.
- · Easy to install VYCO board cover cuts to size easily with ordinary scissors, then attaches with double-sided tape.



10021

VBC44 and VBC77 offer two usable surfaces to match any decor.

VBC44 - No-glare green/rich cream color VBC55 - Translucent

VBC77 - Elegant pearl gray/soft matte white



VBC44/31

VBC44/36

VBC44/37

VBC44/42

VBC44/43

VBC44/48

VBC44/60

**VBC44-1** 

VBC44-2

VBC44-3

VBC44-4

**VBC44-5** 

VBC44-6

**VBC44-8** 

VBC44-10

VBC44-13

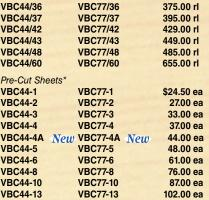
VBC44-14

VBC44-15

VBC44-16







SRP

\$345.00 rl



**ALVIN®** 

2400-B 1" x 36 yds. 2400-C 1" x 25 ft.

\$13.50 ea 5.25 ea



Translucen	t	SRP		Size	Weight
				31"	28 lbs.
VBC55/36		\$460.00 r	1	36"	34 lbs.
VBC55/37		495.00 r	1	371/2"	35 lbs.
VBC55/42		549.00 r	1	42"	37 lbs.
VBC55/43		565.00 r	1	431⁄2"	38 lbs.
				48"	43 lbs.
				60"	55 lbs.
VBC55-1		\$30.00 e	ea	18" x 24"	2 lbs.
VBC55-2		32.00 e	ea	20" x 26"	2 lbs.
VBC55-3		39.00 e	ea	23" x 31"	3 lbs.
VBC55-4		45.00 e	ea	24" x 36"	3 lbs.
VBC55-4A	New	55.00 0	ea	28" x 42"	4 lbs.
VBC55-5		59.00 e	ea	31" x 42"	4 lbs.
VBC55-6		74.00 e	ea	36" x 48"	5 lbs.
VBC55-8		95.00 e	a	37½" x 60"	6 lbs.
VBC55-10		109.00 e	ea	37½" x 72"	7 lbs.
				43½" x 72"	8 lbs.
				43½" x 84"	9 lbs.
				37½" x 48"	4 lbs.
				48" x 96"	10 lbs.

\* Custom sheet sizes are also available. Please inquire.

VBC77-14

VBC77-15

VBC77-16

# amodex **CLEANS VYCO**

122.00 ea

64.00 ea

142.00 ea

#### **AMODEX Ink and Stain Remover**

Use this specially formulated cleaner to remove deep-down dirt, grease, and stains from VYCO board covers. Works on all kinds of inks and is recommended by Sanford to remove marks from Sharpie® and Expo® markers. Also cleans oils, grease, and food stains.

Amodex works on all kinds of surfaces including plastics, linoleum, clothing, carpeting, furniture, DVDs. and CDs.

Use an ordinary dusting brush to wipe away surface dirt, then wash with Amodex and a damp sponge. Unique, non-toxic cream formula is available in convenient 1-oz., .5-oz. travel, and 4-oz. economy size.

SRP

\$6.99 ea

7.00 ea

12.50 ea

No.	Description
BP101	1 oz.
10021	½ oz.
104	4 oz.



ink stain remover

**BP101** 



104

# **Drawing Boards**



#### **ALVIN® PXB Portable Parallel Straightedge Board**

Alvin's PXB boards provide the convenience of a studio work surface in a compact, portable unit. Each PXB is made from a smooth, warp-free white Melamine<sup>®</sup> laminated board and is equipped with a convenient carrying handle, non-slip tractor feet designed to grip the table edge at the perfect drawing angle, foldaway legs, and an acrylic straightedge whose height can accommodate material thicknesses up to 3/16". Shipped fully assembled.

Features include:

- Precision-made aluminum straightedge with rubberized grip eliminates the need for a T-square and includes an inking edge for clean, smudge-free results with pens, pencils, and markers. Underwire system keeps the blade parallel no matter where it is moved. Metal side brackets accommodate material thicknesses up to 3/16" beneath. Twin braking system locks blade securely in any position.
- Non-slip rubber "Grip-Track" feet on the underside of the board allow the PXB to overhang the table edge at the perfect drawing angle bringing the work surface closer to you.
- Foldaway back legs with rubber feet are unbreakable and enable you to use the board in either the flat or angled position.

	INO.	Size	Shipping wt.	SHP
Warp-free white Melamine® laminated board	PXB21	16" x 21"	8 lbs.	\$96.00 ea
offers a smooth drawing surface that wipes	PXB24	18" x 24"	10 lbs.	102.00 ea
clean with a damp cloth.	PXB26	20" x 26"	12 lbs.	106.00 ea
<ul> <li>Comfortable carrying handle for portability.</li> </ul>	PXB31	23" x 31"	15 lbs.	128.00 ea
<ul> <li>Compact for out of the way storage.</li> </ul>	PXB36	24" x 36"	20 lbs.	139.00 ea
. , , ,	PXB42	30" x 42"	26 lbs.	169.00 ea



#### **ALVIN® Deluxe Board with Straightedge**

Durable Phenolic blade keeps parallel by gliding up and down on guide wires. Nylon bearings under straightedge assure smooth running action. Features include an elevated acrylic inking edge for smudge-free results, a twin braking system to lock straightedge securely in any position, rubber grip tracks that allow board to overhang a table edge for a comfortable working angle, and foldaway legs with non-slip rubber feet. Portable, with convenient carry handle, the 30" x 42" size includes a second handle mounted in the middle of the back for extra convenience. Compact design is fully assembled and ready to use. VYCO VBC77 gray/white vinyl board cover included for a soft, protective work surface. Precision made in the USA.

Alvin's PLB boards provide all the features of the PXB boards but in a lightweight, easy-to-carry version. Made from lightweight LB series boards that have unfinished wood veneer surfaces top and bottom, aluminum side edges and hollow honeycomb interior. Solid wood edges and center cross frames provide strength and rigidity and are strategically placed to support the handle and legs.

No.	Size	Shipping Wt.	SRP
PLB24	18" x 24"	4 lbs.	\$102.00 ea
PLB26	20" x 26"	4.9 lbs.	106.00 ea
PLB36	24" x 36"	5.4 lbs.	139.00 ea



#### **PXB** Portfolios

Designed to carry Alvin PXB and PLB Drawing Boards but versatile enough for any number of other carrying functions. Roomy enough for carrying extra project supplies and pads. Extendable length handles serve as shoulder straps with a third handle for extra control. Side zippers and Velcro<sup>®</sup> fasteners at top for easy access. Constructed of durable nylon with a 7½" x 9" outside pocket and 1½" reinforced gusset along the bottom.

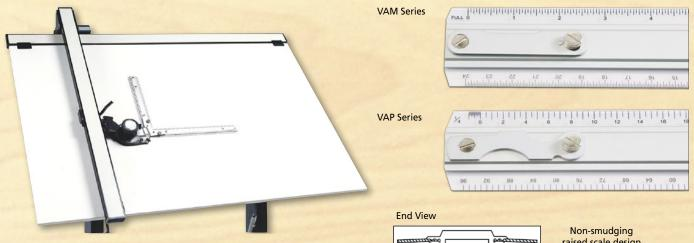
No. SPX1621 SPX1824	Content Dimens. 16" x 21" 18" x 24"	<b>Fits</b> PXB21 PXB24, PLB24	SRP \$22.95 ea 27.95 ea
SPX2026 SPX2331 SPX2436	20" x 26" 23" x 31" 24" x 36"	PXB26, PLB26 PXB31 PXB36, PLB36	32.95 ea 38.95 ea 45.95 ea
SPX3042	30" x 42"	PXB42	63.95 ea



**Nylon-covered Stainless Steel Wire** 

No.	Size	SRP		
NCSS-A	100-ft. roll	\$24.00 rl		
Nylon-co	ated Copper	Cord		
No.	Size	SRP		
CCSC-A	100-ft. roll	\$66.00 rl		

# **Drafting Machines, Parts**



#### **ALVIN® Track Drafting Machines**

Smooth and effortless tracking is accomplished by 14 uniquely designed flat face bearing rollers strategically placed for precise vertical and horizontal movement at any board angle. A comfortably designed palm rest and thumb release allows easy rotation of the protractor head with convenient 15° auto index settings and intermediate lockable fine line adjustment. The 360° protractor head with built-in magnifier is divided into single degrees with five-minute double vernier permitting angular accuracy to 1/12 of a degree. A double action hinge system allows the head and scales to be tilted vertically from the board surface for a clear working view and also allows the head to sit flat on the board compensating for any board irregularities. A floating head mechanism positions the protractor above the surface to protect against accidental smearing or tearing of drawing media. An exclusive feature is the positive double shoe braking system with dual-lever fingertip operation precisely controlling and locking both horizontal and vertical movement, thus always ensuring complete straight lines. Additional features include a onetouch lever to install or dismount the vertical track and an adjustable vertical track support roller to accommodate both varying board depths and thicknesses. Each machine comes with a full protective plastic dust cover large enough for both machine and drawing surface.

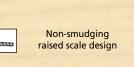
No.	Fits Board Size	Shipping Weight	SRP
BDM42	31" x 42"	18 lbs.	\$1195.00 ea
BDM48	36" x 48"	20 lbs.	1250.00 ea
BDM60	37½" x 60"	22 lbs.	1295.00 ea
BDM72	37½" x 72"	241/2 lbs.	1350.00 ea

Note: Only VAM series scales will fit BDM machines. Scales sold separately.

#### **PXB and PLB Repair Parts**

No.	Description	SRP
PXP	Repair kit contains wire,	
	spring, metal side brackets, top adjustment knobs, and screws	\$15.00 st
BX21	21" straightedge blade for PXB21	25.00 ea
BX24	24" straightedge blade for PXB24 and PLB24	28.00 ea
BX26	26" straightedge blade for PXB26	20.00 68
	and PLB26	30.00 ea
BX31	31" straightedge blade for PXB31	34.00 ea
BX36	36" straightedge blade for PXB36	
DV40	and PLB36	37.00 ea
BX42	42" straightedge blade for PXB42	40.00 ea
BX-2	Metal side brackets, set of 2	9.00 st
KN6	Top adjustment knobs, set of 6	7.00 pl
PHX	Plastic carrying handle	7.00 ea
TF2	Rubber grip track, set of 2	7.00 st
BX-SM	Legs for PXB21, 24 and 26 and	
	PLB24 and 26, set of 2	10.00 st
BX-LG	Legs for PXB31, 36 and 42 and	
	PLB36, set of 2	10.00 st





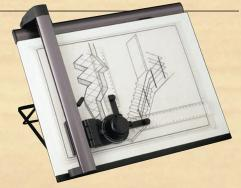
**ALVIN® VAM Series Scales for BDM Drafting Machines** 

Scales feature an aluminum center core and a clear acrylic edge.

#### **ALVIN® VAP Series Universal Drafting Machine Scales**

Scales feature an aluminum center core and a clear acrylic edge. Scales fit all VEMCO drafting machines. The brass bushing universal chucks accommodate most other drafting machines. Inch and foot scales available in 12" and 18" lengths.

					Graduations (both sizes) First Side;		
No.		No.	Size		Second Side	Divisions	SRP
VAN	1 Series	VAP Series					
VAN	1-1-12	VAP-1-12	12"	٢	Full size to 1/16":	Full	\$69.00 ea
VAN	1-1-18	VAP-1-18	18"	٤	Full size to 1/16"; half size to 1/16"		89.00 ea
VAN	1-7-12	VAP-7-12	12"	٢	<sup>1</sup> /8" = 1';	Open	69.00 ea
VAN	1-7-18	VAP-7-18	12" 18"	١	1/8" = 1'; 1/8" = 1'		89.00 ea
VAN	1-11-12	VAP-11-12	12"	ſ	1" & ½" = 1'; ¼" & ½" = 1'	Open	69.00 ea
VAN	1-11-18	VAP-11-18	18"	J	<sup>1</sup> /4" & <sup>1</sup> /8" = 1'		89.00 ea
VAN	1-13-12	VAP-13-12	12"	ſ	Full size to 1/32"; full size 1/50"	Full	69.00 ea
VAN	1-13-18	VAP-13-18	18"	ι	full size 1/50"		89.00 ea



#### **ALVIN® TOM Drafting Machine**

Track-type drafting machine complete with drawing board that features a modern and compact, precision design. Functional drawing board with precision ball bearing, vertical sliding track drafting system, and break lever on vertical sliding track offers three positions. 150° double-hinged drawing head with two sets of plexiglas scales included, one set metric, the other is in full and half inch graduations. Complete system weighs 20 lbs. with a work surface area of 191/2"h x 22"w. Adjustable stand allows board angle at 0°, 20°, and 45°. Can be used along with CAD furniture set up. Carrying case protects parallel straightedge and provides convenient portability. Shipping weight 22 lbs.

No. TOM

# Straightedges





#### ALVIN<sup>®</sup> Paral-Liner Mobile Parallel Straightedge

Rigid phenolic construction with a black satin finish. Mobile straightedge affords frictionless operation through the floating action of the nylon rollers mounted on the blade. The rollers retract at a touch, securing the blade for accurate drawing. Acrylic edges are elevated to prevent ink smears and steel ball-bearing pulleys provide smooth movement. Comes with all mounting hardware and installation instructions.

No.	Length	SRP
1101-30	30"	\$139.00 ea
1101-36	36"	146.00 ea
1101-42	42"	159.00 ea
1101-48	48"	167.00 ea
1101-60	60"	189.00 ea

#### ALVIN<sup>®</sup> Paral-Liner Delux

#### **Mobile Parallel Straightedge**

Deluxe version of the popular Paral-Liner Series, with an integral comfort grip bar to control straightedge movement. The brushed aluminum surface resists perspiration stains and corrosion, and provides a convenient pencil ledge as well. The "floating" roller movement allows the draftsman to move the straightedge with minimal effort and then lock it in place.

No.	Length	SRP
2201-36	36"	\$162.00 ea
2201-42	42"	175.00 ea
2201-48	48"	185.00 ea
2201-60	60"	209.00 ea

#### ALVIN<sup>®</sup> Guide-Line

#### **Acrylic Parallel Straightedge**

An affordable acrylic straightedge that features an elevated ruling edge for smudge-free inking. Smooth operation is provided by self-lubricating pulleys. The dual-function tunnel cap serves as a finger grip and cable channel.

No.	Length	SRP
1102-30	30"	\$60.00 ea
1102-36	36"	65.00 ea
1102-42	42"	74.00 ea
1102-48	48"	84.00 ea

#### **MAYLINE**<sup>®</sup>

#### **Mobile Parallel Ruling Straightedges**

Perfect for engineering and construction applications. Every Mayline parallel ruling straightedge begins with a durable, black phenolic laminate base where we inset a transparent blade for see-through registration and fine line quality. For those who work with a variety of surfaces, we designed a straightedge with retractile ball-bearing rollers of metal or Delrin built right into its base. They literally float over any surface whether it's paper or film. The rollers come in chrome-plated brass or plastic. We recommend the plastic rollers for use with drafting films. Above-board mounting hardware included.

No.	Length	SRP	No.	Length	SRP
With Meta	I Rollers		With Delrin	Plastic Roller	S
7261A	36"	\$188.00 ea	D7261A	36"	\$184.00 ea
7262A	42"	198.00 ea	D7262A	42"	194.00 ea
7263A	48"	209.00 ea	D7263A	48"	205.00 ea
7265A	60"	272.00 ea	D7265A	60"	247.00 ea
With Meta	I Rollers, E-Z G	rip Cap	With Delrin	Plastic Roller	s, E-Z Grip Cap
7272A	42"	255.00 ea	D7272A	42"	261.00 ea
7273A	48"	291.00 ea	D7273A	48"	293.00 ea

#### **MAYLINE®**

#### **Mobile Parallel Ruling Straightedges with Armoredge**

These models have the same features as all of our other Mayline<sup>®</sup> straightedges. The Armoredge is a nearly invisible protective strip of 8 mil stainless steel that is applied to the leading edge of the Mayline<sup>®</sup> straightedge to resists nicks and dents from drawing tools.

No.	Length	SRP
With Delrin Pla	stic Rollers	
D7261ASE	36"	\$282.00 ea
D7262ASE	42"	293.00 ea
D7263ASE	48"	303.00 ea
D7265ASE	60"	356.00 ea

# **Taborets**



#### **ALVIN® Mobile Organizers**

Reasonably priced mobile organizers that can simplify your storage needs. Perfect for home, studio, office, or shop use. Unit is built with a strong black metal body frame, holding five rigid plastic drawers, 16"l x 111/2"w x 31/2"d. Top of unit is made from pressed wood with PVC laminate surface and edge trim. Unit is equipped with four hooded casters, two of which are locking. Shipped fully assembled. Overall dimensions with casters: 13¾"w x 17¼"d x 25½"h. Shipping weight: 25 lbs.

No.	Description	SRP
TAB33	White	\$139.00 ea
TAB33-BK	Black	139.00 ea



#### **EARLY CHILDHOOD Mobile Organizers**

N

Multi-purpose organizer with brightly colored drawers, drawer sized 131/2" x 91/2" x 23/4". Drawers feature metal pulls with label slots. Glides easily into narrow spaces on four casters, two locking. Tubular metal frame and metal top shelf. Easy to assemble, tools and instructions included.

No.	Description	SRP
ECR009	10-Drawer	\$89.00 ea
ECR011	20-Drawer	146.00 ea
ECR0261	12-Drawer	114.00 ea



#### **ALVIN® Rover Mobile Taboret**

A compact organizer ingeniously designed to bring order to the work area of professionals. Features pivoting utensil drawers (91/2" w 11" I x 11/2" deep, inside dimension) and multiple shelves, some of which can be removed to create a deep-well storage space for holding rolls of paper, tubes, and other long items in an upright position. Made of practically indestructible ABS plastic, the Rover taboret holds an incredible 500 pounds. Five hooded casters (four non-locking and one locking) assure stability and smooth mobility. Shipped fully assembled. Overall dimensions with casters: 29"h x 17"w x 16"d.

		Shipping	
No.	Color	Weight	SRP
TAB77-BK	Black	27 lbs.	\$495.00 ea
TAB77-WH	White	27 lbs.	495.00 ea



#### **CROPPER HOPPER Mobile Storage Carts**

These rolling carts are ideal for storing large and small tools, embellishments, punches, stamps, paper, and more. The chrome frame and locking swivel casters are sturdy and stylish combined with the smoke-colored drawers. In the various drawer configurations, the regular depth drawers measure 2¾"h x 10½"w x 14½"d and the large, deep drawers measure 51/8"h x 101/2"w x 141/2"d.

No.	Description	SRP
34005	6-Drawer	\$69.95 ea
34006	3-Drawer	59.95 ea
34007	10-Drawer	69.95 ea

# **Flat Files**

#### **MAYLINE® C-FILES**

Self-contained steel files have integrated caps and can be bolted together for stacking. Drawers have front metal plan depressor and rearhood to keep documents flat and orderly. The drawer fronts are a double-wall construction. Whether the need is for active or archival storage of drawings, C-Files are perfect for the requirement and structurally provide the greatest protection of any plan file on the market. Available in Black, Sand, White, or Gray. Other colors available for special order. Please note that these are not stock items. They are drop shipped from the manufacturer only!

#### Five-Drawer File - Up to 200 sheets per drawer

No. Sand ▲7867CS	No. White ▲7867CW	No. Gray ▲7867CG	No. Black ▲7867CB	Dimensions Overall: 40%"w x 28%"d x 15%"h	Weight	SRP	
▲7868CS	▲7868CW	▲7868CG	▲7868CB	Inside Drawer: 37"w x 25¾"d x 2"h Overall: 46¾"w x 35¾"d x 15¾"h		\$1333.00 ea	
▲7869CS	▲7869CW	▲7869CG	▲7869CB	Inside Drawer: 43"w x 32¾"d x 2"h Overall: 53¾"w x 41¾"d x 15¾"h Inside Drawer: 50"w x 38¾"d x 2"h	220 lbs.	1549.00 ea 1847.00 ea	
		100 sheets pe			275 105.	1041.00 ea	And in case of the local diversity of the loc
▲7977CS	▲7977CW	▲7977CG	▲7978CB	Overall: 40¾"w x 28¾"d x 15%"h Inside Drawer: 37"w x 25¾"d x 5/8"h Overall: 46¾"w x 35%"h x 15%"h	221 lbs.	2786.00 ea	
▲7979CS	▲7979CW	▲7979CG	▲7979CB	Inside Drawer: 43"w x 32¾"d x 5/8"h Overall: 53¾"w x 41¾"d x 15¾"h			
Flush Base	– 4" High			Inside Drawer: 50"w x 38¾"d x 5/8"h	365 lbs.	3455.00 ea	
No.	No.	No.	No.				Land Land
Sand	White	Gray	Black	Description			
7867WS 7868WS	7867WW 7868WW	7867WG 7868WG	7867WB 7868WB	Flush Base for 7867C, 7977C Series Flush Base for 7868C, 7978C Series		233.00 ea 258.00 ea	
7869WS	7869WW	7869WG	7869WB	Flush Base for 7869C, 7979C Series		312.00 ea	
High Base -	– 20" High wi	th Bookshelf					
7877S	7877W	7877G	7877B	High Base for 7867C, 7977C Series	52 lbs.	535.00 ea	LIMITED LIFETIME WARRANTY
7878S 7879S	7878W 7879W	7878G 7879G	7878B 7879B	High Base for 7868C, 7978C Series High Base for 7869C, 7979C Series	63 lbs. 70 lbs.	607.00 ea 668.00 ea	Limitation based on normal office usage and normal wear and tear.

Oversized item, shipped by truck.

Items are drop shipped from the manufacturer.

Special freight terms apply, please inquire.

#### **SAFCO® Steel Flat Files**

Classic modular files featuring electrically welded heavygauge steel construction, double-thick wraparound corners, integral cap, and sturdy inner frames. five-drawer files store up to 500 sheets per unit active filing, 750 sheets semi-active, and 1000 sheets inactive. Ten-drawer files allow for easy retrieval of materials with ten separate 1" deep drawers. All files stack securely up to five units high with anti-slip pads between units to eliminate shifting. Available in three sizes and four colors. Additional features include museum/archival-quality paint finish, steel side roller assembly with case hardened ball-bearing rollers for smooth drawer operation, rear bumper pads, drawer safety stops, heavy duty drawer rails for precision alignment, rear drawer hoods, and hinged front depressors. Please note that these are not stock items. They are drop shipped from the manufacturer only!



									Draw	ver Divider	1	
	Color No.		Color No.	Color No.	Overall	Inside	Shpg.					
Description	Sand	White	Gray	Black	(H x W x D)	(W x D)	Wt.	SRP	Organi	ze smaller		
▲5-Drawer File	4994S	4994W	4994G	4994B	161/2" x 403/8" x 293/8	"37" x 26"	160 lbs.	\$1259.00 ea	docum	ents with self-		
Closed Base	4995S	4995W	4995G	4995B	6" x 40%" x 26%"		22	219.00 ea	sticking	g rigid vinyl 11"		
High Base	4975S	4975W	4975G	4975B	20" x 40%" x 29%"		37	483.00 ea	long di	viders. Peel awa	ay	
▲5-Drawer File	4996S	4996W	4996G	4996B	161/2" x 463/8" x 353/8'	43" x 32"	195 lbs.	1459.00 ea		g and press in p	place. Used i	in metal files.
Closed Base	4997S	4997W	4997G		6" x 46%" x 32%"	TOXOL	26	236.00 ea	Pkg. 20	)/box.		
High Base	4977S	4977W	4977G		20" x 46%" x 35%"		43	515.00 ea	No. 49	80	SBE	9 \$94.00 bx
0												
▲5-Drawer File	4998S	4998W	4998G	4998B	161/2" x 533/8" x 413/8"	' 50" x 38"	250 lbs.	1727.00 ea	SAFC	0®	The second	and a second second
Closed Base	4999S	4999W	4999G	4999B	6" x 53%" x 38%"		30	295.00 ea	Plan	<b>File Portfo</b>	lio /	-
High Base	4979S	4979W	4979G	4979B	20" x 53%" x 41%"		48	536.00 ea	Drawo	r retrieval is	1	
Lock Kit	4981 (K	it includes	lock and 2	keys)				74.00 ea		ied because all		
▲10-Drawer Fi	e 4986S	4986W	4986G	4986B	161/2" x 463/8" x 353/8"	' 43" x 32"	278 lbs.	2576.00 ea		drawings are k		
Closed Base	4997S	4997W	4997G		6" x 46 <sup>3</sup> / <sub>8</sub> " x 32 <sup>5</sup> / <sub>8</sub> "		26	236.00 ea		er. Portfolios ma		tina
High Base	4977S	4977W	4977G		20" x 46%" x 35%"		43	515.00 ea	0	awings easy. P		
Lock Kit			lock and 2					74.00 ea	you. u.	For Drawing	0	
								, cu	No.	Size	File No.	SRP
Closed Base - 6	b" High, Hig	n Base 20	High						3011	24" x 36"	4994	\$220.00 bx
									0011	24 × 30	-00-	\$220.00 DX

Oversized item, shipped by truck. Items are drop shipped from the manufacturer.

m the manufacturer. Special freight terms apply, please inquire.

3012

30" x 42"

4996/4986

250.00 bx



#### **SAFCO® Fácil Flat File Cabinet**

Fácil flat files are an economical solution for all non-archival storage needs. Features include nylon ball-bearings, functionally designed label holders, and chrome drawer handles. Drawer capacity is 60 lbs. Unit can be stacked up to two high on closed base and one high on high base. Available in Light Gray. Some assembly required.

		Dimensions	Inside Drawer		
No.	Description	WxDxH	WxDxH	Weight	SRP
▲ 4969	Flat file, Small	40¼" x 26" x 16½"	37" x 25" x 1¼"	118 lbs.	\$689.00 ea
4970	Closed base, Small	40¼" x 24" x 4¾"		13 lbs.	99.00 ea
4971	High base, Small	40¼" x 25¾" x 20½"		38 lbs.	249.00 ea
▲ 4972	Flat file, Medium	46¼" x 32" x 16¼"	43" x 31" x 1¼"	150 lbs.	849.00 ea
4973	Closed base Medium	46¼" x 30" x 4¾"		16 lbs.	109.00 ea
4974	High base, Medium	46¼" x 31¾" x 20¾"		44 lbs.	279.00 ea



#### **SAFCO<sup>®</sup> Steel Roll Files**

Heavy steel construction with anti-racking design. The square fiberboard tubes are reinforced with aluminum molding. Each tube can hold 4-7 lbs. of rolled material. Reversible door for left or right opening. Door label and label grid included for easy identification of contents. Files are stackable for high-volume storage. Available in two tube sizes (3<sup>4</sup>" and 2<sup>4</sup>"). Shipped assembled. Tropic Sand finish.

	Cabinet	Number	Tube	Ship	
No.	WxDxH	of Tubes	Size	Weight	SRP
4959	15¼" x 32" x 15¼"	16	31⁄4"	36 lbs.	\$456.00 ea
4960	15¼" x 38" x 15¼"	16	31⁄4"	43 lbs.	487.00 ea
4961	15¼" x 44" x 15¼"	16	31⁄4"	47 lbs.	522.00 ea
4962	15¼" x 38" x 15¼"	36	21⁄4"	45 lbs.	503.00 ea
4963	15¼" x 44" x 15¼"	36	21⁄4"	50 lbs.	545.00 ea

# **ALVIN®** Chairs



#### SAFCO<sup>®</sup> Corrugated Fiberboard Roll Files

An economical way to organize and store drawings, charts, plans, blueprints, maps, and other rolled materials. Corrugated fiberboard shell is two layers thick and reinforced by a steel frame. Square tubes offer easy removal of contents and are reinforced with black plastic molding. Dustresistant doors keep materials clean. Index grids for easy identification of contents. Tropic Sand color, complemented by black handles.

	No. of	Tube	Ship	
No.	Slots	Size	Wt.	SRP
25" Tube	Length	(Cabinet:	15¾"h x 15¾	"w x 25¾"d)
3050	16	3½"	11 lbs.	\$204.00 ea
3060	25	2¾"	12 lbs.	223.00 ea
37" Tube	Length	(Cabinet:	15¾"h x 15¾	"w x 37¾"d)
3051	16	3½"	14 lbs.	209.00 ea
3061	25	2¾"	14 lbs.	235.00 ea
43" Tube	Length	(Cabinet:	15¾"h x 15¾	"w x 43¾"d)
3052	16	3½"	15 lbs.	229.00 ea
3062	25	2¾"	17 lbs.	248.00 ea



#### **SAFCO® Tube Stor K/D Roll Files**

Shipped and sold unassembled, these easy-toassemble files store flat and set up in minutes. Square fiberboard tube compartments offer easy removal of contents. Built-in length adjusters at 24" and 30" (and 36" on the 42" deep tubes) customize the length. Bright white finish with large label area outside and handy grid inside. Velcro fasteners secure doors and plastic channels protect edges. Corrugated fiberboard with wood side panels for strength. Packed two per box.

No. 3092	Slots 18	Overall/Slot Dimensions 11½"h x 23½"w x	Wt.	SRP
		3¾"sq. x 29¼"d	22 lbs.	\$166.00 ct
3093	32	11½"h x 23½"w x		
		2¾"sq. x 29¼"d	28 lbs.	186.00 ct
3094	18	11½"h x 23½"w x	37"d	
		3¾"sq. x 36"d	26 lbs.	204.00 ct
3095	32	11½"h x 23½"w x	37"d	
		2¾"sq. x 36"d	34 lbs.	224.00 ct
3096	18	11½"h x 23½"w x	43"d	
		3¾"sq. x 42"d	30 lbs.	258.00 ct
3097	32	11½"h x 23½"w x	43"d	
		2¾"sq. x 42"d	36 lbs.	286.00 ct

# **Roll Files**

#### **SAFCO<sup>®</sup>** Mobile Roll Files

"Grandstand" design allows rolls of various sizes to be stored upright in one file with easy access. Compartments are edged with a protective plastic molding to keep edges from wearing. Solid wood-core product with a longwearing textured putty vinyl laminated finish. 2" swivel casters offer instant mobility. Assembly required.

No.	No. of Slots	Overall Dimensions	SI
3042	12	23¼"h x 15¼"w x 13¼"d	<b>3</b> ³/
3043	21	281/8" h x 301/8"w x 153/4"d	33
3045	8	281/8" h x 301/8"w x 153/4"d	7"
3082	20	23¼"h x 15¼"w x 13¼"d	23
3083	50	281/8"h x 301/8"w x 153/4"d	23

3081F

Compact yet durable, files are constructed of

molding for extra-long durability. Includes

Tube Size

37/8" x 35/8"

23/4" x 23/4"

corrugated fiberboard and reinforced by plastic

slotted hand hole and four non-slip rubber feet. Finished in a subtle walnut woodgrain. Base is 15" wide x 12" deep, height is 12" in front and 22" in back. Shipped flat but easily sets up in

**SAFCO® Upright Roll Files** 

minutes. Shipping weight is 4 lbs.

Slots

12

3079

No.

3079

3081F 20



#### **SAFCO®**

**Giant Stack Trays** Modular stacking trays that stack up to five feet high to form a complete flat filing system. They're constructed of high density polyethylene with steel reinforcement for rigid support and strength. Easy to clean. Trays have a 40 lb. load capacity and are ideal for storing matte



board, vellum, acetate, drawings, blueprints, and other flat materials. White color, sold two per carton. Optional light oak finish wood core vinyl laminate tops available.

No.	Dimensions	Wt.	SRP
4896	Overall Top: 3/4"h x 39"w x 26"d	25 lbs.	\$127.00 ea
4897	Inner: 2"h x 363/8"w x 241/4"d		
	Overall: 3"h x 39"w x 26"d	21 lbs.	168.00 ea
4898	Overall Top: 3/4"h x 451/4"w x 34"d	43 lbs.	141.00 ea
4899	Inner: 2"h x 421/2"w x 321/2"d		
	Overall: 3"h x 45¼"w x 34"d	32 lbs.	198.00 ea

**SAFCO® MasterFile 2 Accessories** 

Carrier Strips are self-adhesive and can be cut into one hundred 24" strips, eighty 30" strips, or fifty 48" strips. Each has pre-printed I.D. blocks. Available in film laminate or transparent polyester.

Wt. SRP

4 lbs. \$66.00 ea

4 lbs. 69.00 ea

No.	Description	Size	SRP
MasterFile	e 2 Accessories		
6551	Film Laminate Strips	2¼"w x 217'	\$144.00 ea
6552	Polyester Strips	2¼"w x 217'	154.00 ea
6553	Polyester Strips	21/2"w x 216'	144.00 ea

#### **SAFCO® B-Size Plan File Cabinets**

Safely stores 11" x 17" and 13" x 19" Super-B drawings, plans, or artwork. Cabinet capacity is 1600, 11" x 17" sheets or 10 lbs. per drawer. Inside drawer dimensions:  $20\frac{1}{2}$ "w x 14½"d x 2¾"h. Steel drawers have plastic fronts and durable, smooth glides. Four drawer, stackable cabinets can be placed on optional Caster Base providing a sturdy, mobile foundation.

No.	Description	Weight	SRP
Dimensio	ons 22"w x 16"d	1 x 15"h	
4945LG	Light Gray	32 lbs.	\$345
4945CH	Charcoal	32 lbs.	345
	ons 22½"w x 16		
4046BI	Castor Baso	7 lbc	77

5.00 ea 5.00 ea 7.00 ea





# Quality Products from ADVANCED RGANIZING YSTEMS

#### **ADVANCED** ORGANIZING **Manager Rolled Storage**

Economical solution to organizing plans in office or permanent storage. Sturdy, stackable, attractive corrugated cardboard with reinforced bottom. Gray lettering on white background. Side handles with identification labels on interior and exterior. The MGR-25 and MGR-37 have sixteen 4" x 4" slots. Partitions can also be removed to create four 8" x 8" slots. The MGR-25-9 and MGR-37-9 have nine 51/4" x 51/4" slots

No.	Dimensions	SRP
MGR-25	25"h x 16"w x 16"l	\$77.75 ea
MGR-37	37"h x 16"w x 16"l	84.25 ea
9 Slot		
MGR-25-9	25"h x 16"w x 16"l	New 77.75 ea
MGR-37-9	37"h x 16"w x 16"l	84.25 ea



#### **ADVANCED** ORGANIZING **Truss File Organizer**

The stackable solution for easy access to rolled drawings. Perfect for economical and durable permanent storage of documents, prints, graphics, art, maps, film, and other items. Features include: "trussed interior" for exceptional stacking strength, end access for easy retrieval when stacked, modular design for easy relocation (may also be used in a vehicle), and labeled integral end flap for easy identification and organization. Single unit can be used vertically. Each unit has seven large and two small triangular compartments. The large compartments store up to a 4" roll or a multiple of smaller rolls and the small compartments store up to a 21/2" roll or a multiple of smaller rolls. Made of attractive corrugated cardboard with deep gray lettering on a white background. Shipped flat, two units per package. Available in two sizes.

No.	Dimensions	SRP
TF25	6½"h x 29"w x 27"d	\$95.30 pk
TF37	6½"h x 29"w x 39"d	103.25 pk

# **Wire Roll Files**

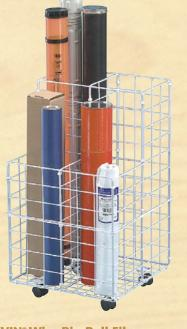


#### ALVIN<sup>®</sup> Step-Design Roll File

Unique step-design base includes twenty-four 31/8" x 31/8" openings for easy access to rolled maps, plans, drawings, and tubes. The four swivel casters give it high mobility. Constructed of white plastic-coated heavy-gauge steel rods. Includes custom-fitted bottom dust protector. Overall dimensions: 32"h x 21"w x 14"d. Assembly required. Shipping weight 15 lbs.

No. WSF36

SRP \$86.00 ea



**ALVIN® Wire Bin Roll File** 

Four 8" x 8" openings make this heavy-duty storage bin an ideal organizer for rolled maps, plans, drawings, and tubes. The four swivel casters give it high mobility. Constructed of white plastic-coated heavy-gauge steel rods. Includes custom-fitted bottom dust protector. Overall dimensions: 30"h x 17" w x 17"d. Assembly required. Shipping weight 10 lbs.

No. WRF34

SRP \$78.00 ea



#### **ALVIN® Wire Bin Roll File**

**ALVIN® Wire Bin Roll File** 

weight 11 lbs.

No. WRF55

Twelve 51/2" x 51/2" openings make this heavy-duty

drawings, and tubes. The four swivel casters give

30"h x 24"w x 18"d. Assembly required. Shipping

heavy-gauge steel rods. Overall dimensions:

it high mobility. Constructed of black plastic-coated

storage bin an ideal organizer for rolled maps, plans,

Twenty 4" x 4" openings make this heavy-duty storage bin an ideal organizer for rolled maps, plans, drawings, and tubes. The four swivel casters give it high mobility. Constructed of black plastic-coated heavy-gauge steel rods. Overall dimensions: 30"h x 22"w x 18"d. Assembly required. Shipping weight 11 lbs.

No. WRF40

SRP \$69.00 ea



#### **ALVIN® King-Size Roll File**

Four 9" x 14" openings make this heavy-duty storage bin an ideal organizer for rolled maps, plans, drawings, and tubes. The four swivel casters give it high mobility. Constructed of white plasticcoated heavy-gauge steel rods. Overall dimensions: 26"h x 28"w x 18"d. Assembly required. Shipping weight 15 lbs.

No. WRF38

SRP \$100.00 ea



#### **ALVIN® Roll File Cart**

Heavy-duty storage bin contains twenty-four 3%" x 4" openings and can accommodate up to a 3½" tube. The four swivel casters give it high mobility. Constructed of white plastic-coated heavygauge steel rods. Overall dimensions: 28" h x 24½" w x 17"d. Assembly required. Shipping weight 15 lbs.

No. WTF35

SRP \$65.00 ea

SRP \$69.00 ea

# **Vertical Plan Files**




#### **SAFCO®**

#### **Tubular Steel Wire Roll Files**

Economical, lightweight tubular steel frame with chrome plated grids, rolls easily to point-of-use on twin wheel casters (two lock). Square design provides easy access and removal of materials. Light gray finish. Assembly required.

No.	Description	SRP
Holds 12	tubes, 3 <sup>3</sup> / <sub>4</sub> " x 3 <sup>3</sup> / <sub>4</sub> " grid size	
3090	18¼"w x 14¼"d x 23%"h	\$98.00 ea



#### SAFCO<sup>®</sup> Chrome Wire Roll Files

Attractive chrome plated units are constructed from heavy-gauge steel rod. Four swivel casters allow easy mobility to point-of-use. Grandstand design provides easy identification of contents. Simple assembly – unfold unit and drop in base and grids.

No.	Description	SRP
Holds 24 3089	<i>tubes, 3<sup>1</sup>/</i> <sub>8</sub> " x 3 <sup>1</sup> / <sub>8</sub> " <i>grid size</i> 22 <sup>1</sup> / <sub>2</sub> "w x 14 <sup>5</sup> / <sub>8</sub> "d x 32 <sup>1</sup> / <sub>4</sub> "h	\$180.00 ea

#### PlanHold/Print-Lock™ Hanging Clamps

Clamps are fully compatible with all other manufacturer's racks and stands. Constructed of extruded aluminum with polished chrome plated cast alloy wing knobs. Mounting clips are user friendly and will not stick or jam. Wing knobs are guaranteed for life. The entire clamp is warranted for 10 years. Holds 100 sheets or 20 pounds and come with green color label holders. Packed six per box.

	Clamp		Overall	
No.	Size	Weight	Length	SRP
4301-6	18"	6 lbs.	19¾"	\$156.00 bx
4302-6	24"	7 lbs.	25¾"	174.00 bx
4303-6	30"	8 lbs.	31¾"	204.00 bx
4304-6	36"	9 lbs.	37¾"	246.00 bx
4305-6	42"	10 lbs.	43¾"	264.00 bx



#### **SAFCO®** Mobile Stand

Rolls on four 3" swivel casters (front two lock). The Mobile Stand comes with 12 pivot brackets that move easily from side to side. Adjusts vertically from 43%" to 61%" to accommodate sheets up to 54". Base extends from 27½" to 37½" for balance. Width is 27". Holds up to 12 Hanging Clamps, any size (clamps must be ordered separately). Tropic Sand color. Weight 47 lbs.

No. 5026

SRP \$595.00 ea



#### **SAFCO<sup>®</sup> Mobile Vertical File**

Economical stand is built to withstand the rigors of a construction environment and is equally at home in design offices. Features steel construction with four ball bearing swivel casters (two lock). Width adjusts to fit 24", 30", or 36" Hanging Clamps (Clamps must be ordered separately). Mobile Vertical File holds up to 12 clamps that simply drop in and lift out. Height adjusts to hold drawings up to 48" long. Stores up to 1200 3-mil sheets or 240 lbs. Easy set up. 271/2" to 391/4"w x 16"d x 40" to 52"h. Tropic Sand color. Weight 25 lbs.

No. 5059

SRP \$323.00 ea

#### **SAFCO® Standard Hanging Clamps**

Extruded aluminum clamp holds sheets firmly. Each holds an amazing 20 lb. maximum weight, (100 individual sheets)! Features black "Aculon" plastic wing knobs and hanging clip and is guaranteed for life. Packaged and sold six per box.

	Clamp		Overall	
No.	Size	Weight	Length	SRP
5001-6	18"	6 lbs.	19¾"	\$228.00 b
5002-6	24"	7 lbs.	25¾"	252.00 b
5003-6	30"	8 lbs.	31¾"	282.00 b
5004-6	36"	9 lbs.	37¾"	294.00 b)
5005-6	42"	10 lbs.	43¾"	318.00 b

Mobile Plan Center This filing system holds up to 18 Hanging Clamps (clamps must be ordered separately) and rolls smoothly on four swivel casters. Measures 51 high, 253/4" to 43¾" wide, 201/2" deep.

**SAFCO®** 



Width adjusts to accept hanging clamps 24" to 42" long. Tropic Sand color. Weight 33 lbs.

No. 5060

No. 5030





SAFCO<sup>®</sup> Drop/Lift Wall Rack

Can be mounted at any height for customized convenience. Rack extends less than 12" yet holds up to 12 Hanging Clamps. The clamps simply drop in for storage and lift out for use (clamps must be ordered separately). Mounting hardware included. Permanent mount 30" to 48". Tropic Sand color. Weight 2 lbs.



#### **SAFCO®** Pivot Wall Rack

Stand comes with 12 quick-reference pivot brackets. Rack will hold any length sheet as long as the unit is mounted high enough. Width is 24" and height is 9%". Holds up to 12 Hanging Clamps (clamps must be ordered separately). Mounting hardware included. Tropic Sand color. Weight 17 lbs.

No. 5016

No 50 SRP \$265.00 ea

SRP \$58.00 ea



SAFCO<sup>®</sup> Drop/Lift Cubicle Wall Rack Designed for today's office environment, this drop/ lift wall rack easily fits over a solid partition wall (up to 3¼" thick) to keep current projects handy in a minimum of space. Holds up to 600 sheets in six Hanging Clamps (Clamps must be ordered separately). Steel rack extends less than 6" from wall, clamps hang 18" from top of wall. Includes mounting hardware. Charcoal color. Weight 4 lbs.

о.	Description	SRP
)29	Cubicle Wall Rack, Set/2	\$51.00 ea

# **Vertical Files, Lamps**

#### **MAYLINE® VERTICAL PLAN FILES**

Mayline® Vertical Plan Files are the ideal choice for economical, mobile filing of active documents. Document binders have an easy-to-use clamp that grips sheets securely without punching or stapling. Mayline® clamps and pivot hangers have been designed to be interchangeable with the systems of other manufacturers, so you can easily integrate Mayline® clamps or components into your existing system. Perfect for engineering and construction applications. Limited lifetime warranty.



#### **MAYLINE® End Resting Wall Rack**

Rack extends 15" from wall. Clamps easily drop in and lift out. 12 clamp capacity. Holds up to 1200 sheets. Clamps sold separately. Sand Beige color. Weight 6 lbs.

No. 9319	SRP \$68.00
	No A

#### **MAYLINE® Pivot Wall Rack**

Mounts on wall to accommodate any sheet size. Includes 12 hangers. 12 clamp capacity. Holds up to 1200 sheets. Clamps sold separately. Sand Beige color. Weight 18 lbs.

No. 9309H

No. 9429

#### SRP \$280.00 ea

ea



#### **MAYLINE® Mobile Plan Center**

Height adjusts 40" to 52"; 16" deep. 12 clamp capacity. Holds up to 1200 sheets. Accepts clamps of 24", 30", and 36" lengths. Clamps sold separately. Sand Beige color. Weight 26 lbs.

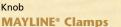
SRP \$495.00 ea



#### **MAYLINE® Rolling Stand**

Height adjusts to 60"; depth to 43". Includes 12 hangers. Holds up to 1200 sheets. Clamps sold separately. Sand Beige color. Weight 55 lbs.

No. 9329H SRP \$638.00 ea



Solid steel knobs and spring clip for maximum durability. Each clamp holds 100 sheets. Steel wing knobs turn for easy opening and secure closing. Packed six per box. Limited lifetime warranty.

Clip

No.	Filing Size	Weight	SRP
93316	18"	6 lbs.	\$163.00 bx
93326	24"	8 lbs.	185.00 bx
93336	30"	9 lbs.	205.00 bx
93346	36"	10 lbs.	247.00 bx
93356	42"	12 lbs.	273.00 bx



**SPIROLL** Drawing **Protectors** 

An architect-designed drafting accessory that attaches to the front edge of any drawing board. Slide the drawing down into Spiroll, the coiled lower part will be safely housed within an aluminum extrusion, while you work on the upper portion. Vinyl board cover can be installed over the spiral mounting bracket. Comes with a pair of standard Lexan clips for the attachment of parallel straightedge cables at any location. For use with all conventional instruments, including drafting machines and T-squares.

	Length of	Max. Width	
No.	Extrusion*	of Drawing	SRP
SP142	42"	41"	\$120.00 ea
SP148	48"	47"	135.00 ea
SP160	60"	59"	159.00 ea
SPC	Two replacer	ment end caps	8.00 pk
RC1	Replacemen	t clips (2/pk)	
	for attaching	straightedge	5.00 pk
	Formerly SP	CL	
Plastic	end caps ext	end 1/2"	

beyond each end of extrusion.



# Halogen Draftsman's Lamp

Design-engineered for functional beauty, this lamp takes up virtually none of your working space yet illuminates all of it with crisp white light. Adjustable zinc clamp secures the lamp to the edge of your drafting table. Features precision-cast swivel, springbalanced suspension and 45" reach. The bulb lasts over 20,000 hours and, unlike incandescent bulbs, retains 100% of its light output throughout its life. 100w quartz halogen bulb and 8-foot cord included. UL listed.

No.	Color	SRP
6005	Black	\$259.00 ea
6005BULB	Replacement bulb	40.00 ea



#### Halogen Magnifier Lamp

Energy-saving, 100w quartz halogen bulb with HI/LO position switch, produces 900' candles of illumination, with a scientifically-designed parabolic reflector. Full 5" diameter, 3-diopter glass lens. This task lamp has a 45" suspension reach. Includes architect's adjustable clamp with 21/2" opening, plus a convenience outlet in the base. Built-in handle on the shade. 9', 3-conductor grounded cord. Board attachment clamp included.

No.	Description	SRP
AH726	Black lamp	\$329.00 ea
6005BULB	Replacement bulb	40.00 ea



#### **LINECO Weight Bags**

Ν

96 96

Weight bags are used to hold artwork, photos, textiles, or other items in position while working. They also provide weight pressure to hold glued items together while drying.

o.	Description	SRP
69-1101	1/2 lb. Wt. Bag, 13/8" X 41/2"	\$8.83 ea
69-1201	1 lb. Wt. Bag, 11/2" X 7"	10.45 ea

# Lamps

11111

#### **ALVIN® Combination Lamp**

Fluorescent and incandescent lighting in one convenient unit. Independent rocker switches enable you to operate the lights

independently or together. Spring-balanced swing arm features spring covers and a generous 45" reach. Large comfortable thumb knobs make it easy to adjust arm and shade angle. The 10" diameter heavy-duty metal shade has a stay cool handle for easy positioning. All-metal construction with 3-prong grounded power cord, electronic ballast, and heavyduty metal mounting clamp. Takes one energy-saving T5 28w circular fluorescent bulb (included) and one 100w maximum incandescent bulb (not included). UL listed.

No.	Color	SRP
CL1755-B	Black	\$99.95 ea
CL1755-D	White	99.95 ea
CL1755-BULB	Replacement bulb	New 6.95 ea

#### **ALVIN® Fluorescent Task Light**

Ideal for office and drafting environments, this extremely versatile and reliable task light features all metal construction and a heavy-duty desktop mounting clamp that fits up to 2.5" thick surfaces. The 38" reach extension arm offers a wide range of positioning

options. The 18" x 4.5" heavy-duty rectangular metal shade is fully adjustable using the convenient thumb knob. Takes two 15w fluorescent bulbs (both included). 3-prong grounded power cord. UL listed.

No.	Color	SRP
FL655-B	Black	\$89.95 ea
FL655-D	White	89.95 ea
FL655-BULB	Replacement bulb	New 5.95 ea



#### **ALVIN® Clip Light**

Versatile gooseneck clip light can be used anywhere additional light is needed. The metal shade concentrates illumination then diffuses it with a 41/2" baffle. Takes a 60w bulb (not included).

No.	Color	SRP
CLC400-B	Black	\$11.95 ea
CLC400-D	White	11.95 ea

G2518-B G2540-D

#### **ALVIN® Swing-Arm Lamp**

Swing-arm lamp with a ventilated 61/2" diameter metal shade with double baffle to reduce glare. Spring-balanced arm locks securely in any position with a 32" extension. Two-way mounting clamp for tables up to 2" thick. Takes a 100w bulb (not included).

No.	Color	SRP
G2540-B	Black	\$18.95 ea
G2540-D	White	18.95 ea
Heavy-duty	model, 45" reach	
G2518-B	Black	89.00 ea
-		

G2518-D White

89.00 ea 89.00 ea	10.00 cu

#### **ALVIN® Magnifier** Swing-Arm Lamp

Spring suspension system for adjusting to any position. Arm height adjusts to 36" maximum. 4" diameter optically fine-ground 3-diopter glass lens with 1.75x magnification. Metal clamp. Takes a 60w bulb (not included).

No.	Color	SRP
ML100-B	Black	\$28.95 ea
ML100-D	White	28.95 ea

**ALVIN®** 

**Architect Lamp** 

construction in a satin

steel finish. Adjustable

folding arm extends from

14" to 26". Supplied with

a 6" diameter weighted

base. Takes a 60w bulb

(not included).

No. FD206ST

Retro-style all metal



Color	SRP
Black	\$28.95 ea
White	28.95 ea
	Black



SRP \$49.00 ea

#### **ALVIN® Magnifier Lamp**

Professional, low heat magnifying lamp with high quality, extra-large 5" diameter lens features a fully adjustable internal spring arm with a 45" reach. Convenient stay cool handle on head for positioning. 3-diopter glass lens provides 1.75x



magnification. Removable protective lens cover makes this magnifier lamp usable as a table lamp. Takes one T5 22w daylight simulation bulb (included). Includes heavy-duty desktop mounting clamp that fits up to 21/2" thick surfaces. All metal construction. UL listed.

No.	Color	SRP
ML255-B	Black	\$89.95 ea
ML255-D	White	89.95 ea
ML255-BULB	Replacement bulb	New 6.95 ea



#### **ALVIN® Trim Design Magnifier Lamp**

Perfect for precision work, this lamp magnifies your work and also lights up your work surface. Trim Design lamp features a fully adjustable internal spring arm with 45" reach.



Includes extra large 5" diameter, 3-diopter glass lens with 1.75x magnification. Adjustable lamp head. Removable protective lens cover makes this magnifier lamp usable as a table lamp. Takes one T5 22w energy-saving, compact fluorescent bulb (included). Includes heavy-duty desktop mounting clamp that fits up to 21/2" thick surfaces. Electronic ballast. UL listed.

No.	Color	SRP
ML225-B	Black	\$79.95 ea
ML225-D	White	79.95 ea
ML225-BULB	Replacement bulb	New 6.95 ea

#### **ALVIN® Refill Lenses** for Magnifier Lamps

Designed for use with ML225 and ML255 magnifier lamps, these high quality 5" diameter glass lenses are available in three powers. Approximate object enlargement is: 3 diopter - 1.75x, 5 diopter - 2.25x and 8 diopter - 3.00x.

No.	Description	SRP
MLL-3	Lens, 3D optical	\$19.95 ea
MLL-5	Lens, 5D optical	23.95 ea
MLL-8	Lens, 8D optical	26.95 ea

# Lamps

#### ALVIN<sup>®</sup> 2 in 1 **Portable Lamp**

This 2 in 1 portable lamp is our most versatile ever. Functions as a handy desk lamp with base or simply clamp it on with the plastic C-Clamp (both included). Features 40" reach extension arm. On/Off switch on shade. Takes a PL-13w bulb (included) and are easily obtainable at any home store (60w incandescent).

No.	Color	SRP
PL2522	Black	\$59.00 ea

#### **ADJUSTABLE CLAMP**

Heavy-duty adjustable clamp allows for mounting of magnifier and task lamps on drafting tables and other angled surfaces up to 21/2"

thick. A comfortable knob provides easy positioning to the desired angle and then locks securely in place to prevent the lamp from moving. Designed for use with CL1755, ML255, ML225, and FL655.

Color No. ALCLAMP-B Black ALCLAMP-D White

SRP \$12.95 ea 12.95 ea

#### **CLAMP (Not Shown)**

Four-way plastic clamp fits the G2540, PL2522, and ML100. Black only. Fits up to 11/2" thick surface. No. C-CLAMP SRP \$7.95 ea

#### **TESTRITE**<sup>®</sup> **Studio Light**

This outstanding light source includes a 10' diameter aluminum reflector that swivels to any angle with its wooden handle, and accepts a 75 watt household bulb. Its 3-section telescopic stand adjusts to 7 high and weighs just 4 lbs. 8' cord plugs into any outlet.

No. 124/3A SRP \$89.95 ea

# U33501 U33050

U33507

#### **DAYLIGHT**<sup>TM</sup> **Compact Lamp**

U

Lightweight and compact, it folds neatly together making it conveniently portable and great for taking to craft clubs and classes. Perfect for sewing, scrapbooking, quilting, painting and all other detailed hobbies. 110 volts. Includes 13w low energy, daylight simulation bulb. Replacement 13w daylight bulb: No. U13623. Carrying case sold separately.

lo.	Description	SRP
J33050	Compact Lamp, White	\$54.99 ea
J33501	Compact Lamp, Black	66.99 ea
J33507	Compact Lamp, Silver	66.99 ea
J13623	13W replacement bulb	21.00 ea
J62000	Compact Carry Bag	19.99 ea

#### OTT-LITE<sup>®</sup> TrueColor™ **Clip-On Lamp**

Save space by clipping this lamp to any surface - tables, counter tops, shelving, and more. See the colors of your photos, paper, and embellishments with incredible accuracy. Every detail comes to life under the cool, lowglare illumination of the OTT-LITE® TrueColor™ Clip-On Lamp. Plus, the

functional design makes this lamp extremely versatile with a strong clamp that holds tight, an adjustable shade that rotates to direct light right where you need it, and a flexible neck that twists and bends for easy positioning. Energy-efficient OTT-LITE® TrueColor bulb included. Uses replacement tube OLPL13TC.

No.	Description	SRP
L13516	Clip-On Lamp	\$69.95 ea
OLPL13TC	13w OTT-LITE® bulb	24.95 ea



This essential tool combines a fantastic light source, with an extremely useful organizing tray that conveniently holds paper punches,



rubber stamps, scissors, etc. It also includes a handy clamp for holding all those essential scrapbooking materials like papers, die cuts, and stickers. This is every scrapbooker's dream come true! 110 volts. Includes 18w low-energy, daylight simulation bulb. Replacement 18w daylight tube: No. U13621.

No.	Description	SRP
J33090	Scrapbook Lamp	\$105.00 ea
J13621	18w replacement bulb	21.00 ea

#### **DAYLIGHT**<sup>TM</sup>

**Easel Lamp** Specially designed for painting, drawing, or displaying on an easel. This lamp can also be easily clamped on to any flat surface. The lamp hood is attached to a flexible arm which allows you to move

No. U31075



SRP \$74.99 ea

and direct the light source in a variety of positions and angles. Light source is 11w low-energy/heat daylight simulation bulb. Supplied with bulb, clamp, and long cord. Aluminum/black.

Download from Www.Somanuals.com. All Manuals Search And Download.

**OTT-LITE® TrueColor™** lupiter

**Magnifier Lamp** 

Unique flip-lid design, reveals a built-in 3x optical grade magnifier. Multi-position head, with 360° rotating base, adjusts easily to direct the low-heat,

low-glare, natural daylight illumination. Match papers and trims easily and get perfect die cuts using this versatile lamp. Cool, soothing light reduces eyestrain. Dual-lever positioning options for base and shade provide convenient lamp adjustment. Long-life, 13w TrueColor™ bulb included. Uses replacement tube T135Z5.

w TrueColor™ bulb

No.	Description
4134X2	Magnifier Lamp
T135Z5	13w TrueColor™

No.

SRP \$139.95 ea 24.95 ea

New

#### **OTT-LITE®** Rechargeable TrueColor™ **Battery Powered Task Lamp**

Work comfortably for hours under low-heat, low-glare, natural daylight illumination. Unique fold-up design features a handle for portability and a swivel base. Fits easily into tight spaces. Shade opens and extends up to 180° vertically. Recharge battery for up to three hours use. Also use with AC adaptor (included). Long-life, 13w TrueColor™ bulb included. Uses replacement bulb T57J3C.

No.	Description
T4937C	Battery Task Lamp
T57J3C	Replacement bulb

SRP	
\$129.95	ea
24.95	ea

#### **PRESTIGE Artist/Drafting Chair**

A deluxe drafting chair for the serious artist or designer that is both comfortable and sturdy. Features include pneumatic height control, polypropylene seat and back shells, a height- and depth-adjustable backrest with tilt-angle control, articulating seat and backrest, dual-wheel casters and a 24" diameter reinforced nylon base. Adjustable 18" diameter chrome foot ring comes standard. Seat cushion is 10"w x 18"d x 3" thick. Backrest is 17"w x 15"h x 3" thick. Height adjusts from 24" to 34". Optional armrests available on page 29.

No.	Fabric Color	Weight	SRP
DC310-40	Black	32 lbs.	\$229.00 ea

Molded Foam Seat and Back Molded Foam Seat and Back

#### **PRESTIGE II Artist/Drafting Chair**

A smart variation on our most popular drafting chair, the Prestige II is designed to meet the needs of professional artists and designers. Features include pneumatic height control, polypropylene seat and back shells, a heightand depth-adjustable backrest with tilt-angle control, articulating seat and backrest, dual-wheel casters, and a 24" diameter reinforced nylon base. Adjustable 21" diameter black foot ring comes standard. Seat cushion is 19"w x 18"d x 3" thick. Backrest is 17"w x 15"h x 3" thick. Height adjusts from 24 to 34. Optional armrests available on page 39.

Fabric Color

Black

No. DC410-40 Weight SRP 36 lbs. \$249.00 ea

#### ART DIRECTOR Executive Leather Chairs

With an extra thick seat cushion and high back that are both covered in beautiful, high-quality buffalo leather, the drafting version of this executive chair is unlike any other drafting chair on the market today. Perfect for the drafting professional or executive seeking the ultimate in quality, comfort, and good looks. Features include arm rests, pneumatic height control, and dual-wheel casters on a 26" diameter reinforced nylon base. The extra thick seat cushion is 20" w x 19"d x 3" thick. The backrest is 19"w and rises 20" above the seat. Office model height adjusts from 17"-21". Drafting model includes CK49 height extension kit and adjusts from 24½" to 28½".

No.	Fabric Color	Weight	SRP
Drafting Heigh	t		
CH777-90DH	Black leather	51 lbs.	\$400.00 ea
Office Height			
CH777-90	Black leather	45 lbs.	380.00 ea



Office version

#### **OLYMPIAN Comfort Chairs**

Designed for comfort and durability, this chair is tailor-made for larger-sized or taller people up to 280 lbs. The ergonomically contoured molded foam seat is extra-thick with a waterfall edge for maximum comfort. Pneumatic height control raises and lowers the chair quickly. The included arm rests are height and width adjustable. Additional features include dual-wheel casters and a 26" diameter polished aluminum base. Seat cushion is 22"w x 21"d x 4" thick. Backrest is 21"w, 31/2" thick, and rises 22" above the seat. Office model height adjusts from 17" to 21" Drafting model includes CK49 height extension kit and adjusts from 24" to 28".

ric Color W	eight SRP	
ck 71	lbs. \$420	.00 ea
ck 65	lbs. 399	.00 ea
	ck 71	



#### **VICEROY Artist/Drafting Chairs**

The popular choice for the graphic designer, this contemporary drafting chair has superior quality at a reasonable price. Features include pneumatic height control, polypropylene seat and back shells, a height- and depth-adjustable hinged backrest, built-in steel teardrop footrest, dual-wheel casters, and a 24" diameter reinforced nylon base. Seat cushion is 18"w x 17"d x 2" thick. Backrest is 14"w x 12"h. Height adjusts from 23" to 33".

No.	Fabric Color	Weight	SRP
DC999-40	Black	30 lbs.	\$159.00 ea
DC999-60	Medium gray	30 lbs.	159.00 ea

Molded **Foam Seat** 



Office version

#### **STUDIO Artist/Drafting Chair**

A functional, economical chair for studio use. Features include pneumatic height control, polypropylene seat and back shells, a height- and depth-adjustable hinged backrest, built-in steel teardrop footrest, dual-wheel casters and a 23" diameter reinforced nylon base. Seat cushion is 17"w x 16"d x 2" thick. Backrest is 16"w x 11"h. Height adjusts from 23" to 27".

No.	Fabric Color	Weight	SRP
CH202	Black	20 lbs.	\$145.00 ea



#### **BUDGET Task Chairs**

Affordable, sturdily-constructed task chairs are perfect for home, office, or student use. Features include pneumatic height control, polypropylene seat and back shells, a height- and depth-adjustable hinged backrest, dual-wheel casters, and a 22" diameter reinforced nylon base. Seat cushion is 17"w x 16"d x 2" thick. Backrest is 16"w x 12"h. Office model height adjusts from 16½" to 21½". Drafting model includes CK38 height extension kit and adjusts from 24" to 29".

No.	Fabric Color	Weight	SRP
Drafting Heigh			
CH222-40DH	Black	29 lbs.	\$130.00 ea
CH222-60DH	Gray	29 lbs.	130.00 ea
Office Height			
CH222-40	Black	23 lbs.	104.00 ea
CH222-60	Gray	23 lbs.	104.00 ea

Molded Foam Seat



#### **ECONOMY Drafting Chair**

A functional, economical drafting chair. Features include pneumatic height control, polypropylene seat and back shells, a depth-adjustable hinged backrest, built-in steel teardrop footrest, dual-wheel casters and a 23" diameter reinforced nylon base. Seat cushion is 16"w x 15"d x 2" thick. Backrest is 15"w x 10"h. Height adjusts from 23" to 28".

No.	Color	Weight	SRP
DC204	Black	19 lbs.	\$104.00 ea

#### VAN TECNO Manager's Chair

The intelligently designed Van Tecno chair is as comfortable as its sharp, contemporary look. Packed with features, it comes complete with height- and width-adjustable padded arm rests, pneumatic height adjustment from 18" to 22", and a 24" diameter reinforced nylon base with hooded casters. The extra-thick seat cushion is 20"w x 19"d x 3" thick and has a tilt mechanism with spring-adjusted tension control. The seat also features a four-position locking depth control. The molded polypropylene back frame is 20" wide, rises 25" above the seat, and features a stretched mesh backing and three-position tilt lock. Black only.

No.	Description	Weight	SRP
CH750	Mesh back, black	45 lbs.	\$365.00 ea

Back view



#### **ARGENTUM Mesh Back Chairs**

With a contemporary look and ergonomic design, this chair is an ideal choice for any office or drafting environment. The height adjustable backrest features a tightly stretched silver mesh backing and ergonomically contoured design to provide good lumbar support. Pneumatic height control lets users raise and lower chair height quickly. Multiple controls for adjusting back rest tilt independently or in synchronization with seat tilt. Includes dual-wheel casters and a 26" diameter polished aluminum base. Backrest is  $19\frac{1}{2}$ "w x  $19\frac{1}{2}$ "h. Seat cushion features long-lasting molded foam and is 191/2"w x 18"d x 3" thick. Office model height adjusts from 17" to 21". Drafting model includes CK49 height extension kit and adjusts from 241/2" to 281/2"

No.	Fabric Color	Weight	SRP
Drafting Heigh	nt		
CH728-45DH	Black	45 lbs.	\$385.00 ea
Office Height CH728-45	Black	39 lbs.	360.00 ea
011120 10	Diaon	00 100.	000.00 04





Office version



**Back view** 



Office version

### Black-40 Gray-60

#### **COMFORT CLASSIC Deluxe Task Chairs**

Ergonomically designed for long-lasting service and extra comfort. Features include pneumatic height control, polypropylene seat and back shells, a height- and depth-adjustable hinged backrest with spring-adjusted rocking mechanism, dual-wheel casters and a 24" diameter reinforced nylon base. Seat cushion is 18"w x 17"d x 2" thick. Backrest is 16"w x 14"h. Office model height adjusts from 19" to 23". Drafting model includes CK49 height extension kit and adjusts from 261/2" to 301/2". Optional armrests available on page 39.

No.	Fabric Color	Weight	SRP
Drafting Heigh	t		
CH290-40DH	Black	33 lbs.	\$185.00 ea
CH290-60DH	Medium gray	33 lbs.	185.00 ea
Office Height			
CH290-40	Black	24 lbs.	156.00 ea
CH290-60	Medium gray	24 lbs.	156.00 ea



#### **COMFORT ECONOMY Task Chairs**

A quality design at an affordable price, these chairs are ideal for home, office, study, or shop. Features include pneumatic height control, polypropylene seat and back shells, a height- and depth-adjustable hinged backrest, dual-wheel casters and a 24" diameter reinforced nylon base. Seat cushion is 18"w x 17"d x 2" thick. Backrest is 14"w x 12"h. Office model height adjusts from 17" to 22". Drafting model includes CK49 height extension kit and adjusts from 241/2" to 291/2". Optional armrests available on page 39.

No.	Fabric Color	Weight	SRP
Drafting Heigh	t		
CH277-40DH	Black	30 lbs.	\$159.00 ea
CH277-60DH	Gray	30 lbs.	159.00 ea
Office Height			
CH277-40	Black	24 lbs.	129.00 ea
CH277-60	Gray	24 lbs.	129.00 ea



Black/Blue-85 Black/Leather-95

#### **MONARCH High Back Chairs**

Designed for the ultimate in style, comfort, and construction, the Monarch chair has contoured cushions and other ergonomic features that make it an outstanding value. High backrest provides solid orthopedic spine support and full-size upholstered seat is contoured for added comfort. Features include pneumatic height control, polypropylene seat and back shells, a height- and depth-adjustable backrest with tilt-angle control, adjustable seat pitch, dual-wheel casters and a 23" diameter reinforced nylon base. Seat cushion is 19" x 18"d x 3" thick. Backrest is 16"w x 19"h x 3" thick. Office model height adjusts from 18" to 23". Drafting model includes CK49 height extension kit and adjusts from 25½" to 30½". Optional armrests available on page 39.

No.	Fabric Color	Weight	SRP
Drafting Heigh	nt	1	
CH555-20DH	Navy blue	43 lbs.	\$225.00 ea
CH555-40DH	Black	43 lbs.	225.00 ea
CH555-60DH	Medium gray	43 lbs.	225.00 ea
CH555-85DH	Blk w/blue		
	highlights	43 lbs.	260.00 ea
CH555-95DH	Blk w/leather		
	highlights	43 lbs.	270.00 ea
Office Height			
CH555-20	Navy blue	37 lbs.	199.00 ea
CH555-40	Black	37 lbs.	199.00 ea
CH555-60	Medium gray	37 lbs.	199.00 ea
CH555-85	Blk w/blue		
	highlights	37 lbs.	235.00 ea
CH555-95	Blk w/leather		
	highlights	37 lbs.	245.00 ea
	ingingino	07 100.	210100 00

#### WARRANTY

All ALVIN<sup>®</sup> Chairs have a 2-year warranty on gas cylinders and a 3-year warranty against defects in material and construction (except fabric). All fabric and foam meet strict California and BIFMA codes. Gray-60 Black Leather-90 an outstandin **PREMO Ergonomic Chairs** Ergonomic features in a rugged contemporary design the Brame is the ultimate in scatting comfort

design, the Premo is the ultimate in seating comfort at a reasonable price. Backrest provides solid orthopedic spine support and full-size upholstered seat is contoured for added comfort. Features include pneumatic height control, polypropylene seat and back shells, a height- and depth-adjustable backrest with heavy-duty spring tension angle control, dual-wheel casters and a 25" diameter reinforced nylon base. Seat cushion is 19"w x 17"d x 3" thick. Backrest is 16"w x 14"h x 2½" thick. Office model height adjusts from 16½" to 21½". Drafting model includes CK49 height extension kit and adjusts from 24" to 29". Optional armrests available on page 39.

No.	Fabric Color	Weight	SRP
Drafting Heigh	nt		
CH444-20DH	Navy blue	39 lbs.	\$195.00 ea
CH444-40DH	Black	39 lbs.	195.00 ea
CH444-46DH	Burgundy	39 lbs.	195.00 ea
CH444-60DH	Medium gray	39 lbs.	195.00 ea
CH444-90DH	Black leather	39 lbs.	280.00 ea
Office Height			
CH444-20	Navy blue	33 lbs.	169.00 ea
CH444-40	Black	33 lbs.	169.00 ea
CH444-46	Burgundy	33 lbs.	169.00 ea
CH444-60	Medium gray	33 lbs.	169.00 ea
CH444-90	Black leather	33 lbs.	259.00 ea

#### **PREMO Deluxe Chairs**

Ergonomically designed for maximum comfort and longlasting service with a backrest rocking mechanism and stylish aluminum base to set this chair apart from the rest. Pneumatic height control raises and lowers the chair quickly and easily. Features include molded foam seat and back cushions, polypropylene seat and back shells, height- and depthadjustable backrest with spring-adjusted rocking mechanism, dual-wheel casters and a 23" diameter polished aluminum base. Seat cushion is 19"w x 17"d x 3" thick. Backrest is 16"w x 14"h x 2½" thick. Office model height adjusts from 16" to 22". Drafting model includes CK49 height extension kit and adjusts from 23½" to 29½".

No.	Fabric Color	Weight	SRP
Drafting Heigh CH446-40DH		39 lbs.	\$270.00 ea
Office Height CH446-40	Black	33 lbs.	245.00 ea



Molded

Foam

Seat

and

Back

#### MONARCH Executive Drafting Chair

Designed for the ultimate in style, comfort, and construction, the Monarch chair has contoured cushions and other ergonomic features that make it an outstanding value. High backrest provides solid orthopedic spine support and full-size upholstered seat is contoured for added comfort. Features include pneumatic height control, polypropylene seat and back shells, a height- and depth-adjustable backrest with tilt-angle control, adjustable seat pitch, built-in steel teardrop footrest, dual-wheel casters and a 24" diameter steel reinforced nylon base. Seat cushion is 19"w x 18"d x 3" thick. Backrest is 16"w x 19"h x 3" thick. Height adjusts from 24" to 34".

No.	Fabric Color	Weight	SRP
DC555-40	Black	40 lbs.	\$229.00 ea



Molded

Foam Seat

#### **SALAMBRO Mesh Fabric Manager's Chair**

Sleek and stylish, this inviting chair will provide years of compliments and comfort. Finely crafted, it comes complete with width-adjustable padded arm rests, pneumatic height adjustment from 18" to 22" and a 24" diameter reinforced nylon base with hooded casters. The extra-thick seat cushion is 20"w x 19"d x 3" thick and has a spring-adjusted tilt mechanism. The vented mesh backrest is 19" wide, rises 21" above the seat, and has a spring-adjusted rocking mechanism that can be locked into the upright position if you choose. A padded lumbar support can be adjusted up and down for comfort. Black only.

No. Description Weight SRP High back, black 45 lbs. \$295.00 ea CH726

#### **SALAMBRO JR. Drafting Chair**

This drafting version of the popular Salambro Jr. chair is distinguishable mainly by its extra height. It comes complete with arm rests, pneumatic height adjustment from 24" to 28", and a 24" diameter reinforced nylon base with hooded casters and a 21" black foot ring. The extra-thick molded foam seat cushion is 18"w x 18"d x 3" thick. The vented mesh backrest is 18" wide, rises 18" above the seat and is depth adjustable. A padded lumbar support can be adjusted up and down for comfort. This model has no tilt or rock function. Black only.

**Foam Seat** Back view

Molded

Molded

No. Description DC724-40 Low back, black 45 lbs.

Weight SRP \$295.00 ea

#### **SALAMBRO JR. Mesh Back Chair**

Extremely comfortable and stylish like its big brother, the Salambro, this finely crafted chair comes complete with arm rests, pneumatic height adjustment from 18" to 22" and a 24" diameter reinforced nylon base with hooded casters. The extra-thick molded foam seat cushion is 18"w x 18"d x 31/2" thick and has a 2-to-1 synchro tilt mechanism. For every 2° that the back reclines, the seat automatically tilts 1°. The vented mesh backrest is 18" wide, rises 18" above the seat, and has a springadjusted rocking mechanism that can be locked into the upright position if you choose. A padded lumbar support can be adjusted up and down for comfort. Black only.

Description

No. CH724

Weight SRP Low back, black 40 lbs. \$259.00 ea



#### **AMERICAN-STYLE Draftsman's Chair**

Ruggedly constructed traditional chair that offers both comfort and durability. Features include pneumatic height control, a heightand depth-adjustable hinged backrest with polypropylene back shell, dual-wheel casters, and a 23" tubular chrome steel base with built-in foot ring. Seat cushion is made of long-lasting, comfortable molded foam and is 18"w x 18"d x 4" thick. Backrest is 15"w x 10"h. Height adjusts from 23" to 31" Comes complete with a set of locking casters and a set of non-slip floor glides.

Fabric Color No. DC778-34 Charcoal

Weight SRP 24 lbs. \$160.00 ea

New

Download from Www.Somanuals.com. All Manuals Search And Download.

Molded

**Foam Seat** 

NOW WITH

PNEUMATIC

HEIGHT

CONTROL!



#### **ALVIN® Utility Stool**

An extremely rugged and stable utility stool on a traditional American-style base, this model has a durable urethane seat and backrest built to withstand heavy use in rigorous work environments. Will resist punctures, water, and most chemicals. Features include pneumatic height control, a height- and depth-adjustable hinged backrest, and a 23" diameter black powder-coated tubular steel base with built-in foot ring. Seat is 17"w x 16"d x 2" thick. Backrest is 15"w x 12"h. Height adjusts from 21" to 28". Comes complete with a set of locking casters and a set of non-slip floor glides. Optional armrests available on page 39.

No.	Fabric color	Weight	SRP	
DC208	Black	35 lbs.	\$255.00 ea	



#### **VARSITY Task Chair**

Durable and economical, these task chairs feature pneumatic height control, polypropylene back shell, a height- and depth-adjustable hinged backrest, dual-wheel casters, and a 20" diameter reinforced nylon base. Seat height adjusts from 16" to 21". Seat cushion is 17"w x 16"d x 11/4" thick. Backrest is 15"w x 9"h. Available in black only.

No.	Fabric Color	Weight	SRP
CH112	Black	16 lbs.	\$85.00 ea

#### **ALVIN®**

**Utility Stool** A rugged utility stool on a traditional American-style base, this model features a firm 1" thick black polyurethane swivel seat that is 131/2" in



SRP

\$129.00 ea

diameter. The pneumatic lift allows height adjustment from 20" to 25" and the 23" diameter black powdercoated tubular steel base provides excellent stability and comfort with its built-in foot ring. Comes complete with a set of locking casters and a set of non-slip floor glides.

No.	Color	Weight
DC207A	Black	20 lbs.

**ALVI** 

to your easel features a

13"w x 9"d x 4"h soft black polyurethane seat with lower back support, synchro-tilt mechanism, and height adjustment from 21" to 30". Tilts 6° forward and 7° back. Height and tilt can both be easily adjusted while seated. Great to use while working on large easel paintings, canvas projects, framing, drafting, filing, and much more. The reinforced nylon base is 24" in diameter and comes complete with a set of locking casters and a set of non-slip floor glides.

No.	Color	Weight
DC206	Black	20 lbs.



SRP

#### Molded **Foam Seat**

#### **ALVIN®**

**Gas-Lift Stool** This versatile stool is a perfect component for any home or office work area that needs draftingheight. It has a swivel feature, pneumatic height control, and an adjustable height between 18" and 26". The 13" diameter

seat is made of super-soft molded foam. Also features a stable, 22" diameter, five-star base on hooded casters.

#### **ALVIN® Office Stool**

An attractive yet simple stool that will fit well in either the office, shop, or studio. This model features a firm 1" thick black polyurethane swivel seat that



is 131/2" in diameter. The pneumatic lift allows height adjustment from 17" to 25" and the 24" diameter steel-reinforced nylon base provides excellent stability and mobility. Accepts height extension kits CK38, CK49. Comes complete with a set of locking casters and a set of non-slip floor glides.

No.	Color	Weight	SRP
DC207B	Black	19 lbs.	\$126.00 ea



function in mind, this adjustable-height utility stool has a 21/2" thick cushioned black vinyl seat that is 13" in diameter. Telescoping legs facilitate a height range of 24" to 30" in 2" increments. Tubular chrome-plated steel



legs with automatic leveling floor glides. 17" chromeplated ring serves as a footrest and provides added rigidity. Shipping weight 12 lbs. Assembly required.

No.	Color	Weight	SRP
SSAS	Black	12 lbs.	\$79.00 ea

#### **ALVIN® Stackable Stools**

Designed to stand up to years of classroom use, these comfortable, stackable stools provide simple, affordable seating for a variety of tasks. They feature 16"w x 101/2"d



oversized seats with ergonomically contoured comfort edges. The handsome matte black frame is made of 7/8" tubular steel legs with welded cross bars at the top and bottom. A choice of Gray or Almond seat color is available. A book rack is welded into place providing handy storage and giving the stool added strength and stability. Pivoting widebased glides adjust to level and won't damage floors. Stools can be quickly stacked and stored when not in use. Packaged and sold two stools per box.

No.	Description	Wt.	SRP
251/2" tall			
KP250-A	<b>Bisque Almond seat</b>	31 lbs.	\$199.00 bx
KP250-G	Fashion Gray seat	31 lbs.	199.00 bx

	12
N®	
CHRO-	-

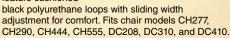
SYN TILT **Painter's Stool** Get right up

comfortably with this painter's stool. An extremely comfortable and rugged Euro-style stool that

# **Chairs and Accessories**

#### **D-Shaped Armrests**

Stylish and contemporary, these armrests feature cushioned



Color SRP No. CH25A Black \$47.00 ea



In use

#### Universal **Foot Ring**

Designed to fit

most standard diameter gas cylinders (48mm and 50mm), this unique foot ring can be added easily at any time without taking the chair apart. Left and right halves fit firmly together and can be set at any height. Made from

durable reinforced nylon. 18" in diameter.

No.	Color	Weight	SRP
CK52	Black	5 lbs.	\$25.00 ea

#### Height **Extension Kits**

These convenient height extension kits easily convert Alvin's office-height chairs into drafting-height models. Each kit includes a strong cylindrical steel shaft with tapered end to lock into the chair base. Adds approximately 71/2" to the height of the chair. Foot ring models can be adjusted vertically and then locked at the desired height. It is recommended that extension kits be attached when the chair is first assembled. All three extension kits fit the

following chair models: CH277, CH290, CH444, CH555, DC205, and DC207B. Only CK38 fits models CH112 and CH222.

No.	Description	SRP
CK38	18" dia. chrome w/black spokes	\$32.00 ea
CK49	21" dia. black ring and spokes	35.00 ea
<b>CK55</b>	Teardrop style, black	35.00 ea

Note: Conversion kits must be attached when chair is first assembled. It is not recommended to add at later time.



#### **Chair Casters and Plastic Foot Glides**

Foot glides replace casters where rolling action is not desired. Fit all Alvin chairs and stools except DC204. Sold as a set of five.

No. Casters	Description	SRP
Casters CC4	Non-locking, for carpeted floors	\$10.00 st
LC4	Locking, for carpeted floors	15.00 st
SC4	Non-locking soft, for hard floors	16.00 st
Foot Gli	des	
FG5B	Foot glides	10.00 st

**Pivoting** Adjustable Armrests

In addition to adjusting up and down with the push of a button, these comfortable armrests

have a 40° lateral adjustment to allow you to align your arms with your work surface. Feature four locking height positions for a total range of 21/2", adjustable width positioning, and cushioned black polyurethane. Fits chair models CH277, CH290, CH444, CH555, DC208, DC310, and DC410.



#### **SAFCO® Uber Big and Tall Chairs**

Designed especially for the big and tall person. This chair offers a 500 lb. capacity, extra-wide, deep seat with thick cushioned foam rated for 24/7 use. Features a swivel seat with pneumatic height adjustment, tilt lock and tilt tension on a five-star oversized base with dual hooded casters for added stability. Meets or exceeds ANSI/BIFMA standards. Available in four colors.

Armrests available in black only. Adjustable T-Pad Arms 3" height range. Approximately 27%" to 34%" from floor. Fixed L-Pad Arms approximately 281/4" from floor.

No.	Description	Weight	SRP
Office Height			
3490BG	Burgundy	62 lbs.	\$431.00 ea
3490BL	Black	62 lbs.	431.00 ea
3490BU	Blue	62 lbs.	431.00 ea
3490GR	Gray	62 lbs.	431.00 ea
Armrests			
3496	T-Pad	7 lbs.	85.00 ea
3498	L-Pad	7 lbs.	107.00 ea


#### **SAFCO®**

#### **Metro Extended Height Chair**

Contoured back and thickly cushioned sheet for superb comfort. Spring-tilt mechanism with tilt-tension knob, pneumatic seat height control, and chrome-plated adjustable foot ring. 26" aluminum five-star base with chrome finish and two-tone dual-wheel carpet casters. Optional Adjustable Arm Set offers 3" height

adjustment range, black with chrome accents (sold separately). Dimensions: seat height: 23" to 33"; seat: 181/4"w x 17"d; back: 171/4"w x 16"h.

No.	Description	Weight	SRP
3442BL	Black	30 lbs.	\$299.00 ea
3442GR	Dark Gray	30 lbs.	299.00 ea
3495	Black Arm Set	7 lbs.	69.00 ea



Adjustable Height Armrests Adjusting up and down with the push of a button, these



have four positions for a total range of 21/2". Feature adjustable width positioning and cushioned black polyurethane. Fits chair models CH277, CH290, CH444, CH555, DC208, DC310, and DC410.





#### SAFCO<sup>®</sup> SitStar<sup>™</sup> Stools

Designed for comfort, safety, and durability. Perfect for industrial, institutional, medical, or computer applications. Oversized tractor-shaped seat is constructed of PVC coated gel molded on a metal frame. Soft polyurethane seat is a generous 19"w x 14"d. Features a chrome base with pneumatic seat height adjustment to fit your individual needs. Available in six colors. Some assembly required.

No.	Color	Weight	SRP
6660BL	Black	23 lbs.	\$304.00 ea
6660BU	Blue	23 lbs.	304.00 ea
6660GN	Green	23 lbs.	304.00 ea
6660GR	Gray	23 lbs.	304.00 ea
6660RD	Red	23 lbs.	304.00 ea
6660YE	Yellow	23 lbs.	304.00 ea



#### SAFCO<sup>®</sup> Diesel<sup>™</sup> Industrial Stools

For educational, industrial, and institutional markets. Available in open, low-base model or high-base model with fixed foot rest. Both models available with or without the leather padded 12"w x 7"h steel back. Built for rugged use with a steel frame and clear coat pewter finish. Nylon-coated screw lift manually adjusts the vinyl padded 14" diameter seat. Durable non-marring rubber feet protect floors.

	No.	Description	Weight	SRP			
	Low Ba	ase, 15" diameter					
	6669	161/2" to 21"h	15 lbs.	\$120.00 ea			
	6668	W/back, 291/2" to 3	36"h 19 lbs.	185.00 ea			
High Base, 161/4" diameter							
	6665	221/2" to 29"h	16 lbs.	136.00 ea			
	6664	W/back, 36" to 40	¾"h 23 lbs.	199.00 ea			




CK55



comfortable armrests

ALVIN & COMPANY, INC. P.O. Box 188 Windsor, CT 06095





ALVIN & COMPANY, INC. P.O. Box 188, Windsor, CT 06095 Toll Free: (800) 444-2584 • Fax: (800) 777-2896 www.alvinco.com

Free Manuals Download Website <u>http://myh66.com</u> <u>http://usermanuals.us</u> <u>http://www.somanuals.com</u> <u>http://www.4manuals.cc</u> <u>http://www.4manuals.cc</u> <u>http://www.4manuals.cc</u> <u>http://www.4manuals.com</u> <u>http://www.404manual.com</u> <u>http://www.luxmanual.com</u> <u>http://aubethermostatmanual.com</u> Golf course search by state

http://golfingnear.com Email search by domain

http://emailbydomain.com Auto manuals search

http://auto.somanuals.com TV manuals search

http://tv.somanuals.com