



# STRAIGHT LINE SHEETER/MOULDER/PANNER



- For frozen dough and specialty breads
- 6 oz. to 36 oz. and 6" to 18" dough piece length
- All stainless steel construction
- Equipment meets OSHA requirements
- Working range: 6 oz. to 36 oz., 6 in. to 18 in. length

### **SPECIAL DESIGN FEATURES**

### **STRAIGHT LINE SHEETER/MOULDER/PANNER**




#### "MOULDER OPTION"

Above shown with removable style pressure board adjustable on both ends.

#### "HOPPER"

**Construction Lexan®** adjustable dough guide



Shown with:

- 3 sets of sheeting rolls (10" wide)
  Driven by motor/reducer 3/4 H.P.




Above shown with motorized dough guide

adjustment with digital readout.


### **SPECIAL DESIGN FEATURES**

### STRAIGHT LINE SHEETER/MOULDER/PANNER



3

Stretcher section. Full stainless steel construction. Easy access to all components, fully adjustable height permitting maximum desired product length. (Motor 1/2 H.P.)



Special diverter with aligner and pneumatically operated drop gate. Aluminum and stainless steel construction. This unit transports and facilitates smooth transfer of dough pieces onto desired position of freezer belt. Above shown with:

- pressure board belt with a pneumatically operated lifting device for sanitation purposes (motorized or not motorized) or fix pressure board
- special extended length pressure board (80")



### **MECHANICAL SPECIFICATIONS**

- Special slanted infeed conveyor with Teflon<sup>®</sup> coated dough guides and adjustable flattener roller (elev.61"±1").
- D.C. variable speed, removable stainless steel rotary flour sifters with automatic cut-off.
- Sheeting rolls (17" wide) adjustable.
- Top sheeting roll is grooved to prevent dough hesitation.
- Sheeting rolls driven by a 2 H.P. motor.
- Top: 320 RPM
- Bottom: 400 RPM

 Sheeter belt (14" wide) SP93F Polytek endless. - Mechanical variable speed

STRAIGHT LINE SHEETER/MOULDER/PANNER

- Elevation 38" ± 1"
- Sheeting roll guard (Lexan®) with safety switches.
- Stainless steel removable panels with safety switches.
- Adjustable legs.
- Stainless steel sliding catch pan.
- Sheeter head with timing belt (optional).

- **ELECTRICAL SPECIFICATIONS** 
  - Nema remote control mounted under Moulder frame with the following:
  - Allen Bradley starters
  - D.C. controls for flour sifters (2)
  - Allen Bradley SLC 5/03 processor
  - Main disconnect switch
  - Relays, terminal block, wiring
  - Nema 4 operator panel mounted to Moulder frame with the following: - Allen Bradley push-buttons and alarm
    - message display

- Potentiometers for flour sifters, sheeter belt
- Safeties
- Emergency stop
- Red Lion display to indicate fault messages
- CAD electrical drawings
- A.C. inverter on the following:
- Sheeter rolls
- Sheeter belt
- Flour sifters (2)

- **MOULDER SECTION** 
  - 24" wide F.D.A. approved synthetic moulding belt.
  - Adjustable stainless steel curling mat.
  - D.C.variable speed, removable stainless steel rotary flour sifter.
- Removable style pressure board (8" wide X 80" long) adjustable on both ends.
- U.H.M.W. side guides with stainless steel backing.
- Stainless steel catch pan.

#### **OPTIONS**

#### MOULDER

- Removable style pressure boards: Note: "Special" widths and lengths available upon request.
- Motorized dough guides adjustment with digital readout.
- Pneumatically operated pressure board lifting device.
- Stainless steel Dough Stretcher with 2nd pressure board. Product Diverter switch and aligner.

#### SHEETER

- New dough spacer (larger).
- Third set of sheeting rollers for high speed performance or specialty doughs.

**HEADQUARTERS AMF Bakery Systems** 2115 West Laburnum Avenue Richmond, Virginia 23227 1-800-225-3771 or 804-355-7961 FAX: 1-804-342-9724

**EUROPEAN OPERATION** West Park Ring Road Tel. : 1132-787110 Fax: 1132-741415 sales@amfbakery.com

FOR MORE INFORMATION PLEASE CALL YOUR ACCOUNT MANAGER OR

## 1-800-BAKERS-1 www.amfbakery.com

AME's continuing engineering is constantly improving product performance. Consequently machinery specifications are subject to change without notice.



Leeds LS16 6QQ England

Free Manuals Download Website <u>http://myh66.com</u> <u>http://usermanuals.us</u> <u>http://www.somanuals.com</u> <u>http://www.4manuals.cc</u> <u>http://www.4manuals.cc</u> <u>http://www.4manuals.cc</u> <u>http://www.4manuals.com</u> <u>http://www.404manual.com</u> <u>http://www.luxmanual.com</u> <u>http://aubethermostatmanual.com</u> Golf course search by state

http://golfingnear.com Email search by domain

http://emailbydomain.com Auto manuals search

http://auto.somanuals.com TV manuals search

http://tv.somanuals.com